

The IB Diploma Statistical Bulletin

May 2014 Examination Session



The IB Diploma Programme statistical bulletin, M	May 2014 examination session.
--	-------------------------------

International Baccalaureate
Churchillplein 6, 2517 JW Den Haag
The Netherlands
Phone: +31 70 352 6297
Fax: +31 70 352 6003
Website: www.ibo.org

© International Baccalaureate Organization 2014

Statistical queries should be directed to

IB Answers: ibid@ibo.org

Table of Content

Index	3
Summary	4
Schools	Ę
Candidates	6
Subjects & Results	7
Points Awarded	8
Extended Essay	Ć
Theory of Knowledge	10
Appendix	
Vernous Verno Oracido	4.4
Year on Year Growth	11
Candidates by Nationality	12
Candidates by School Country	14
Total Points Distribution	15
Examination Results by Subject	16

Index: Key to abbreviations

Categories of registration

Diploma Programme candidates must register in one of four categories. These are identified by one of the following letters:

D	Diploma	Candidates intending to complete the requirements for the award of an IB Diploma.
R*	Retake	Previous IB Diploma candidates who are seeking to improve their results. The highest grade obtained for a subject will contribute towards the IB Diploma.
С	Course	Candidates taking one or more subjects who are not seeking the award of the IB Diploma.
Α	Anticipated	Candidates intending to complete the requirements for one or two standard level subjects (excluding languages ab initio and pilot subjects) at the end of their first year of the Diploma Programme. They must complete all remaining IB Diploma requirements in the corresponding examination session in the following year.

^{*} Unless otherwise stated, retake candidates are included in the dataset.

IB Regions

Schools authorized to offer the IB Diploma Programme are grouped by geographical region. The abbreviations used in the tables are the codes describing the following geographical regions:

IBAEM IB Africa, Europe and the Middle East

IBAP IB Asia-Pacific IB Americas

Subject groups

1 Studies in Languages and Literature

Language acquisition
Individuals and Societies
Experimental sciences

Mathematical and Computer Science

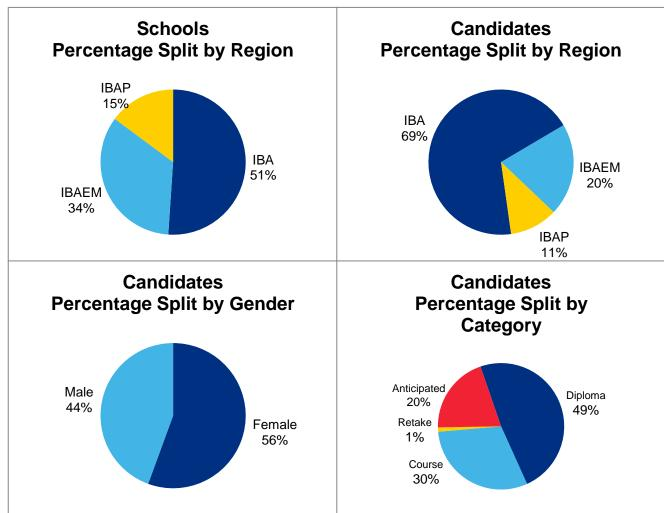
6 The Arts

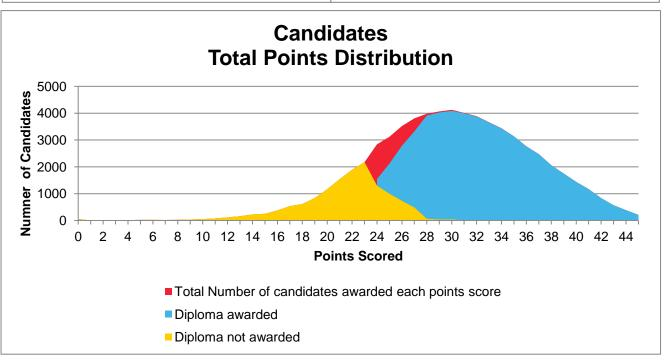
Other abbreviations

HL Higher level
SL Standard Level
TOK Theory of Knowledge
EE Extended Essay
PS Pilot Subject

SBS School-Based Syllabus

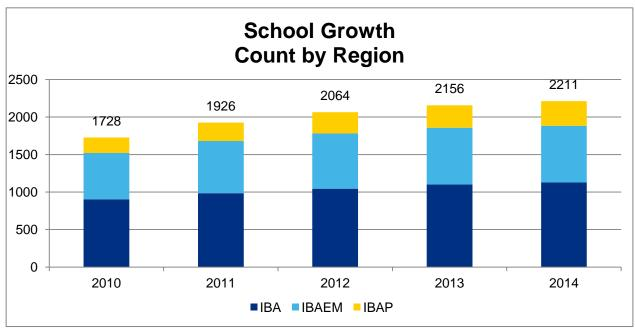
SUMMARY

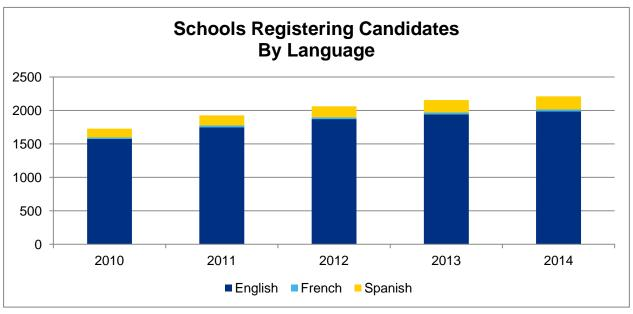




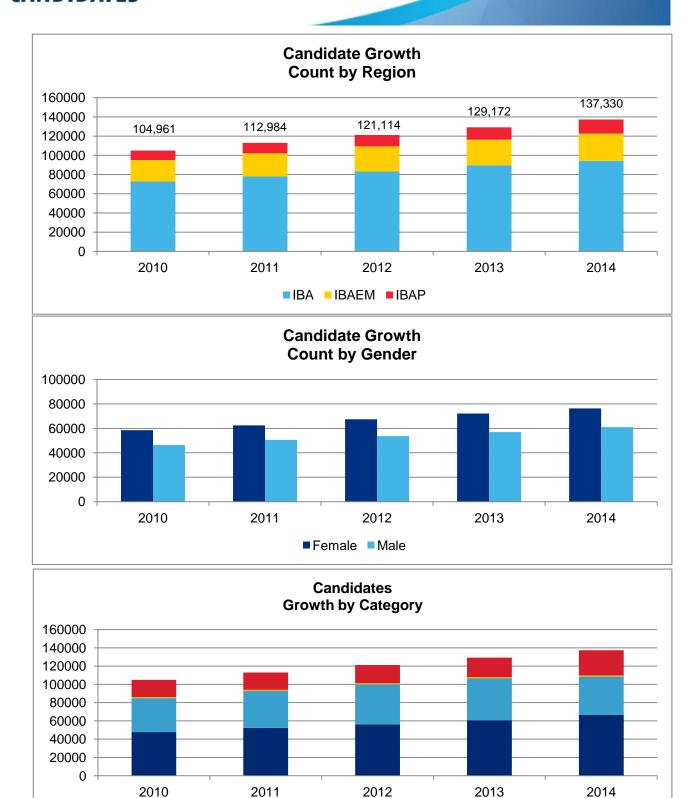
SCHOOLS

Schools by Number of Candidates										
School Size	May-10	May-11	May-12	May-13	May-14					
1-10 Candidates	200	264	264	291	234					
11-30 Candidates	506	559	619	631	665					
31-50 Candidates	338	380	407	402	406					
51-80 Candidates	272	274	298	325	379					
81-120 Candidates	198	217	230	249	248					
121-200 Candidates	155	161	165	175	177					
Over 200 Candidates	71	71	81	83	102					
Total	1740	1926	2064	2156						





CANDIDATES



■ Certificate

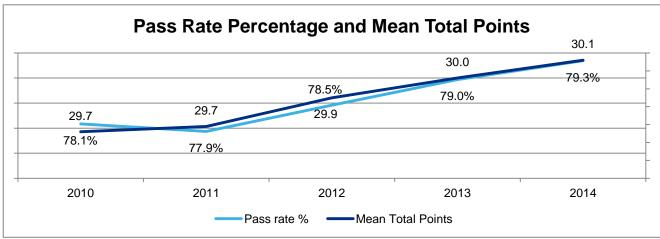
■ Diploma

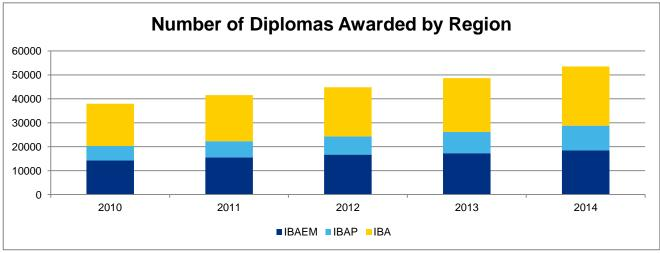
Retake

Anticipated

^{*}Please note: Anticipated candidates are allowed ot change their category to course and this will affect these figures.

RESULTS





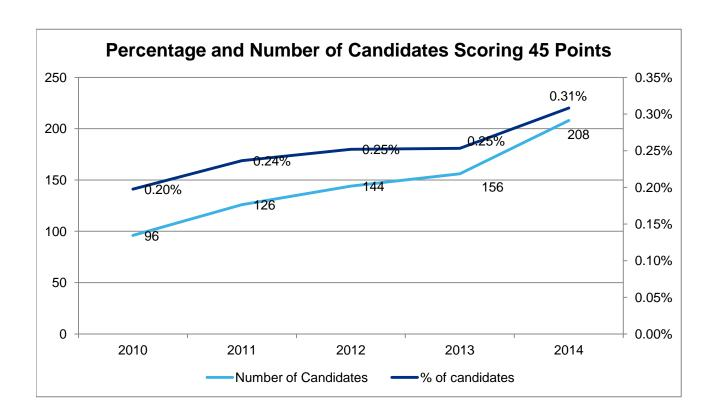
Bilingual Diplomas Awarded											
Year	Bilingual	Diploma	Total	% Bilingual							
2008	9,717	21,565	31,282	31.06%							
2009	10,940	24,265	35,205	31.08%							
2010	11,720	26,221	37,941	30.89%							
2011	12,774	28,751	41,525	30.76%							
2012	14,020	30,823	44,843	31.26%							
2013	13,734	34,916	48,650	28.23%							
2014	15,321	38,231	53,552	28.61%							

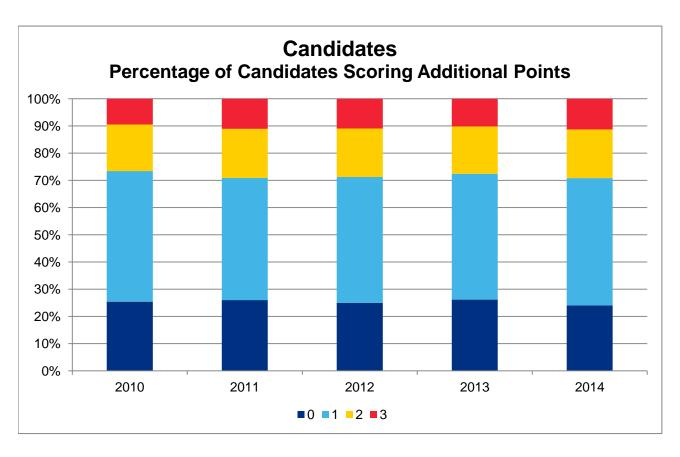
Subject Registrations by Examination Language and Subject Group

	Tabject Regionations by Examination Earligated and Tabject Treap											
			Number of subjects									
Subject								Higher	Standard			
group	English	French	German	Portuguese	Spanish	Turkish	Total	level	level	Total		
Group 1	-	-	_	_	_	_	106,841	70	91	161		
Group 2	-	_	-	_	_	-	78,971	20	34	54		
Group 3	142,980	1,105	268	_	7,882	_	152,235	8	9	17		
Group 4	112,217	896	235	-	6,577	-	119,925	5	7	12		
Group 5	77,803	579	_	_	4,854	_	83,236	2	2	4		
Group 6	27,666	85	-	-	1,564	-	29,315	5	5	10		
PS	175	-	-	-	_	_	175	1	1	2		
SBS	2,302	10	-	126	173	290	2,901	-	13	13		
Totals	363,143	2,675	503	126	21,050	290	573,599	111	162	273		

^{*}Portugese and Turkish are only allowed for SBS.

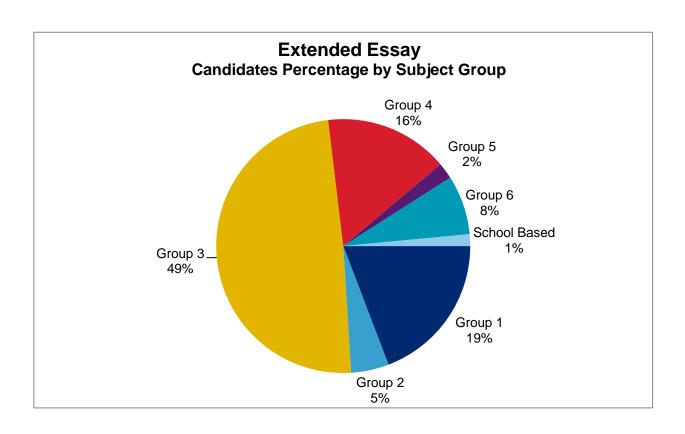
Points Awarded





Extended Essay

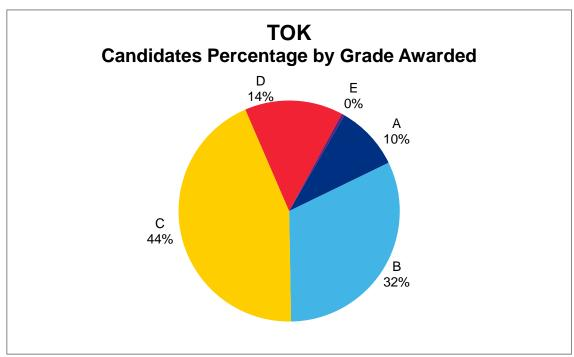
Group	Α	В	С	D	E	N	Total candidates awarded grade	Total of all registered candidates	Percentage of candidates awarded grade
Group 1	2,737	3,772	4,399	1,837	125	106	12,870	12,976	99.2%
Group 2	678	941	1,154	423	28	33	3,224	3,257	99.0%
Group 3	2,918	7,507	13,377	8,351	724	309	32,877	33,186	99.1%
Group 4	1,015	2,414	4,466	2,479	227	75	10,601	10,676	99.3%
Group 5	159	299	450	387	88	8	1,383	1,391	99.4%
Group 6	1,022	1,277	1,728	941	83	52	5,051	5,103	99.0%
Pilot Subject	0	0	0	0	0	0	Ō	Ō	
School Based	54	135	383	394	37	13	1,003	1,016	98.7%
Total	8,583	16,345	25,957	14,812	1,312	596			
Percentage of candidates awarded a particular grade	13%	24%	38%	22%	2%	1%	67,009	67,805	99.1%

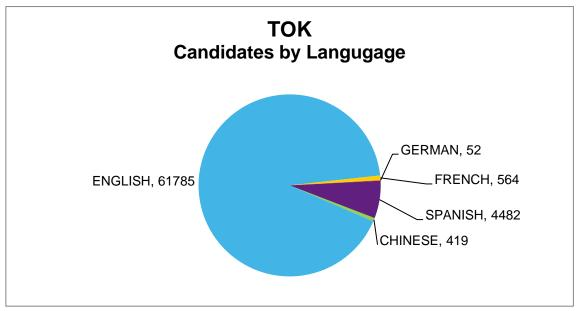


Top 10 Extended	d Essay Su	bjects by (Candidate	Count - Re	esults
Subject	Α	В	С	D	Е
HISTORY	938	3137	6020	4057	286
ENGLISH A	1419	2426	3379	1514	104
PSYCHOLOGY	451	983	1843	1190	214
BIOLOGY	524	1040	1797	1044	103
ECONOMICS	286	851	1579	926	41
VISUAL ARTS	600	788	914	330	20
PHYSICS	116	475	1053	700	73
BUS.& MAN.	163	585	1053	471	17
CHEMISTRY	155	435	882	367	23
GEOGRAPHY	241	487	762	332	12

Theory of Knowledge

TOK grade awarded	A	В	С	D	Е	N	Total of candidates awarded grade	Total of all registered candidates	Percentage of candidates awarded grade
Number of candidates awarded grade	6,303	21,241	29,138	9,586	276	758	66.544	67.302 98.9%	00.004
Percentage of candidates awarded grade	9.4%	31.6%	43.3%	14.2%	0.4%	1.1%	,	67,302	90.970





APPENDIX

Year on Year Growth

Year	Number of schools entered	Percentage of increase - Schools	Number of candidates examined	Percentage increase - Candidates	Average number of candidates per school	Number of Diploma Candidates	Average Number of Diploma Candidates per School
1990	301	-	13,122	-	43.6	4,263	14.2
1991	322	7.0%	14,528	10.7%	45.1	4,784	14.9
1992	346	7.5%	15,822	8.9%	45.7	5,652	16.3
1993	370	6.9%	17,223	8.9%	46.5	6,375	17.2
1994	403	8.9%	19,238	11.7%	47.7	7,282	18.1
1995	434	7.7%	20,920	8.7%	48.2	8,326	19.2
1996	452	4.1%	23,099	10.4%	51.1	9,330	20.6
1997	501	10.8%	26,210	13.5%	52.3	10,784	21.5
1998	566	13.0%	29,156	11.2%	51.5	12,395	21.9
1999	630	11.3%	32,650	12.0%	51.8	13,930	22.1
2000	674	7.0%	36,251	11.0%	53.8	15,451	22.9
2001	739	9.6%	40,047	10.5%	54.2	16,746	22.7
2002	823	11.4%	46,119	15.2%	56.0	19,694	23.9
2003	883	7.3%	51,384	11.4%	58.2	22,491	25.5
2004	970	9.9%	56,469	9.9%	58.2	24,942	25.7
2005	1,054	8.7%	63,084	11.7%	59.9	27,767	26.3
2006	1,176	11.6%	71,126	12.7%	60.5	31,906	27.1
2007	1,288	9.5%	78,860	10.9%	61.2	35,653	27.7
2008	1,426	10.7%	86,485	9.7%	60.6	39,598	27.8
2009	1,579	10.7%	95,244	10.1%	60.3	44,759	28.3
2010	1,728	9.4%	103,194	8.3%	59.7	48,605	28.1
2011	1,926	11.5%	111,276	7.8%	57.8	53,288	27.7
2012	2,064	7.2%	119,307	7.2%	57.8	57,187	27.7
2013	2,156	4.5%	127,075	6.5%	58.9	61,644	28.6
2014	2,211	2.6%	135,045	6.3%	61.1	67,524	30.5

Number of Candidates by Nationality

Country name	Candidate count		
AFGHANISTAN	73	ESTONIA	92
ALBANIA	49	ETHIOPIA	138
ALGERIA	15	FAROE ISLANDS	1
AMERICAN SAMOA	1	FIJI	11
ANGOLA	18	FINLAND	520
ANTIGUA AND BARBUDA	7	FRANCE	745
ARGENTINA	254	GABON	1
ARMENIA	40	GAMBIA	7
ARUBA	1	GEORGIA	36
AUSTRALIA	752	GERMANY (9)	2,004
AUSTRIA	267	GHANA	143
AZERBAIJAN	47	GIBRALTAR	1
BAHAMAS	32	GREECE	641
BAHRAIN	379	GREENLAND	4
BANGLADESH	165	GUAM	4
BARBADOS	11	GUATEMALA	63
BELARUS	28	GUINEA	8
BELGIUM	307	GUYANA	18
BELIZE	8	HAITI	68
BENIN	8	HONDURAS	139
BERMUDA	57	HONG KONG	738
BHUTAN	20	HUNGARY	151
BOLIVIA	70	ICELAND	33
BOSNIA AND HERZEGOVINA	154	INDIA (4)	3,816
BOTSWANA	18	INDONESIA	832
BRAZIL	574	IRAN, ISLAMIC REPUBLIC OF	176
BRITISH INDIAN OCEAN TERRITORY	3	IRAQ	77
BRUNEI DARUSSALAM	31	IRELAND	123
BULGARIA	175	ISRAEL	152
BURKINA FASO	4	ITALY	1,018
BURUNDI	15	JAMAICA	107
CAMBODIA	40	JAPAN	695
CAMEROON	26	JERSEY	1
CANADA (2)	10,070	JORDAN	533
CAPE VERDE	1	KAZAKHSTAN	73
CAYMAN ISLANDS	8	KENYA	198
CHAD	2	KOREA, DEMOCRATIC PEOPLE'S REPUBLIC OF	92
CHILE	599	KOREA, REPUBLIC OF (10)	1,995
CHINA (7)	2,677	KOSOVO	2
COLOMBIA	1,436	KUWAIT	139
COMOROS	1	KYRGYZSTAN	7
CONGO	20	LAO PEOPLE'S DEMOCRATIC REPUBLIC	12
CONGO, THE DEMOCRATIC REPUBLIC OF	11	LATVIA	97
COSTA RICA	173	LEBANON	176
COTE D'IVOIRE	9	LESOTHO	113
CROATIA	91	LIBERIA	20
CUBA	44	LIBYAN ARAB JAMAHIRIYA	19
CURAÇAO	16	LIECHTENSTEIN	7
CYPRUS	52	LITHUANIA	127
CZECH REPUBLIC	140	LUXEMBOURG	40
DENMARK	532	MACAO	15
DOMINICA	2	MACEDONIA, THE FORMER YUGOSLAV REPUBLIC OF	56
DOMINICAN REPUBLIC	55	MADAGASCAR	6
ECUADOR	980	MALAWI	13
EGYPT	464	MALAYSIA	962
EL SALVADOR	237	MALDIVES	12
ERITREA	23	MALI	8

Country name	Candidate count		
MALTA	24	SERBIA	91
MARSHALL ISLANDS	4	SEYCHELLES	3
MAURITANIA	1	SIERRA LEONE	12
MAURITIUS	29	SINGAPORE	394
MEXICO (5)	3,725	SLOVAKIA	111
MICRONESIA FEDERATED STATES OF	1	SLOVENIA	100
MOLDOVA, REPUBLIC OF	19	SOMALIA	21
MONACO	1	SOUTH AFRICA	231
MONGOLIA	51	SPAIN (8)	2,371
MONTENEGRO	21	SRI LANKA	81
MOROCCO	54	SUDAN	55
MOZAMBIQUE	16	SURINAME	3
MYANMAR	45	SWAZILAND	12
NAMIBIA	16	SWEDEN	1,141
NEPAL	158	SWITZERLAND	457
NETHERLANDS (6)	3,474	SYRIAN ARAB REPUBLIC	62
NETHERLANDS ANTILLES	11	TAIWAN	407
NEW CALEDONIA	1	TAJIKISTAN	4
NEW ZEALAND	184	TANZANIA, UNITED REPUBLIC OF	121
NICARAGUA	14	THAILAND	490
NIGER	3	TIMOR-LESTE	7
NIGERIA	190	TOGO	24
NORTHERN MARIANA ISLANDS	1	TONGA	6
NORWAY	712	TRINIDAD AND TOBAGO	23
OMAN	64	TUNISIA	18
OTHER	24	TURKEY	708
PAKISTAN	299	TURKMENISTAN	3
PALESTINIAN TERRITORY, OCCUPIED	116	TURKS AND CAICOS ISLANDS	1
PANAMA	39	UGANDA	51
PAPUA NEW GUINEA	5	UKRAINE	138
PARAGUAY	7	UNITED ARAB EMIRATES	65
PERU	202	UNITED AKAD EMIKATES UNITED KINGDOM (3)	4,828
PHILIPPINES	642	, ,	
POLAND	1,040	UNITED STATES (1) UNITED STATES MINOR OUTLYING ISLANDS	73,028
PORTUGAL	247	URUGUAY	28
	34	UZBEKISTAN	19
PUERTO RICO	80		19
QATAR		VANUATU	
ROMANIA	175	VENEZUELA	330
RUSSIAN FEDERATION	604	VIETNAM	485
RWANDA	56	VIRGIN ISLANDS, BRITISH	5
SAINT KITTS AND NEVIS	3	VIRGIN ISLANDS, U.S.	14
SAINT LUCIA	1	WESTERN SAHARA	2
SAINT VINCENT AND THE GRENADINES	4	YEMEN	18
SAMOA	3	YUGOSLAVIA	1
SAUDI ARABIA	253	ZAMBIA	36
SENEGAL	24	ZIMBABWE	59
			137,330

Top ten countries ranks displayed in brackets.

Total number of nationalities: 211 (205 are above, 6 nationalities are from dual nationality candidates whose second nationality is not in the above).

Candidates with dual nationality (second nationality is not included in the above): 13,597.

Number of Candidates by Country of School

Country Name	Number of Candidates
ANGOLA	Registered 22
ANTIGUA AND BARBUDA	9
ARGENTINA	161
ARMENIA	18
AUSTRALIA	310
AUSTRIA	380
AZERBAIJAN	38
BAHAMAS	49
BAHRAIN BANGLADESH	489 97
BARBADOS	9
BELGIUM	318
BERMUDA	69
BOLIVIA	24
BOSNIA AND HERZEGOVINA	172
BOTSWANA	6
BRAZIL	557
BRUNEI DARUSSALAM	68
BULGARIA	85
CAMBODIA	80
CANADA (2) CAYMAN ISLANDS	10,661 12
CATMAN ISLANDS	636
CHINA (6)	2,912
COLOMBIA	1,280
COSTA RICA	256
CROATIA	74
CUBA	9
CURAÇAO	40
CYPRUS	53
CZECH REPUBLIC	262
DENMARK	533
DOMINICAN REPUBLIC	40 968
ECUADOR EGYPT	383
EL SALVADOR	162
ESTONIA	60
ETHIOPIA	89
FIJI	4
FINLAND	496
FRANCE	510
GEORGIA	33
GERMANY	1,480
GHANA GREECE	196
GUAM	673 28
GUATEMALA	12
GUERNSEY	5
HONDURAS	115
HONG KONG (9)	1,962
HUNGARY	130
ICELAND	33
INDIA (7)	2,902
INDONESIA	1,090
IRAN, ISLAMIC REPUBLIC OF IRELAND	28 30
ISLE OF MAN	46
ISRAEL	25
ITALY	718
JAMAICA	79
JAPAN	388
JERSEY	25
JORDAN	474
KAZAKHSTAN	8
KENYA	227
KOREA, REPUBLIC OF	359
KUWAIT	202
LAO PEOPLE'S DEMOCRATIC LATVIA	19
LATVIA	80

LEBANON 173 LESOTHO 1115 LITHUANIA 59 LUXEMBOURG 129 MACAO 15 MACEDONIA, THE FORMER YUGOSLAV REPUBLIC OF MALAWI 20 MALAYSIA 938 MALTA 54 MAURITIUS 20 MEXICO (5) 3,018 MONACO 33 MONGOLIA 17 MOROCCO 48 MOZAMBIQUE 29 MYANMAR 33 NAMIBIA 12 NEPAL 44 NETHERLANDS (4) 3,479 NEW ZEALAND 120 NICARAGUA 6 NIGERIA 38 NORWAY 865 OMAN 1110 PAKISTAN 29 PALESTINIAN TERRITORY, OCCUPIED 91 PANAMA 67 PERU 143 PHILIPPINES 562 POLAND 931 PORTUGAL 219 QATAR 319 ROMANIA 33 ROMANIA 82 RUSSIAN FEDERATION 180 RWANDA 53 SAUDI ARABIA 334 SENEGAL 22 SERBIA 59 SINGAPORE 1,107 SINT MAARTEN (DUTCH) 20 SLOVAKIA 104 SLOVENIA 101 SOUTH AFRICA 57 SPAIN (8) 2,297 SRI LANKA 46 SUDAN 16 SWAZILAND 23 SWEDEN 1,243 SWITZERLAND 23 TANZANIA 23 SWEDEN 1,243 SWITZERLAND 23 TANZANIA 388 TANZANIA, UNITED REPUBLIC OF 152 THAILAND 833 TOGO 36 TUNISIA 22	115 59 129 15 16GOSLAV 41 20 938 54 20 3,018 33 17 48 29 33 12 44 3,479 120 6 38 865 110 29 6 38 865 110 29 6 7 143 562 931 219 319 82 1 180 53 334 22 59 1,107	LESOTHO LITHUANIA LUXEMBOURG MACAO MACEDONIA, THE FORMER YUGOSLAN REPUBLIC OF MALAWI MALAYSIA MALTA MAURITIUS MEXICO (5) MONACO MONGOLIA MOROCCO MOZAMBIQUE MYANMAR NAMIBIA NEPAL NETHERLANDS (4) NEW ZEALAND NICARAGUA NIGERIA NORWAY OMAN PAKISTAN PALESTINIAN TERRITORY, OCCUPIED PANAMA PERU
LESOTHO LITHUANIA LITHUANIA LITHUANIA LUXEMBOURG MACAO MACAO MACAO MACEDONIA, THE FORMER YUGOSLAV REPUBLIC OF MALAWI MALAYSIA MALATA MAURITIUS MEXICO (5) MONACO MACEDONIA MONACO	115 59 129 15 16GOSLAV 41 20 938 54 20 3,018 33 17 48 29 33 12 44 3,479 120 6 38 865 110 29 6 CUPIED 91 67 143 562 931 219 319 82 180 53 334 22 59 1,107	LESOTHO LITHUANIA LUXEMBOURG MACAO MACEDONIA, THE FORMER YUGOSLAN REPUBLIC OF MALAWI MALAYSIA MALTA MAURITIUS MEXICO (5) MONACO MONGOLIA MOROCCO MOZAMBIQUE MYANMAR NAMIBIA NEPAL NETHERLANDS (4) NEW ZEALAND NICARAGUA NIGERIA NORWAY OMAN PAKISTAN PALESTINIAN TERRITORY, OCCUPIED PANAMA PERU
LESOTHO LITHUANIA LITHUANIA LITHUANIA LUXEMBOURG MACAO MACAO MACAO MACAO MACEDONIA, THE FORMER YUGOSLAV REPUBLIC OF MALAYSIA MALAYSIA MALAYSIA MALAYSIA MALAYSIA MAURITIUS MEXICO (5) MONACO MACO MONACO MACAMBIQUE MYANMAR MOROCCO MYANMAR MOROCLIA MOZAMBIQUE MYANMAR MOROCLIA MORAMBIA MEPAL METHERLANDS (4) MIGERIA MIGERIA MOROCO MIGERIA MOROCO MIGERIA MOROCO MICARAGUA MOROCO MICARAGUA MOROCO MOZAMBIQUE MYANMAR MOROCO MOZAMBIQUE MYANMAR MOROCO MOZAMBIQUE MYANMAR MOROCO MOZAMBIQUE MOZA	115 59 129 15 16GOSLAV 41 20 938 54 20 3,018 33 17 48 29 33 12 44 3,479 120 6 38 865 110 29 6 CUPIED 91 67 143 562 931 219 319 82 180 53 334 22 59 1,107	LESOTHO LITHUANIA LUXEMBOURG MACAO MACEDONIA, THE FORMER YUGOSLAN REPUBLIC OF MALAWI MALAYSIA MALTA MAURITIUS MEXICO (5) MONACO MONGOLIA MOROCCO MOZAMBIQUE MYANMAR NAMIBIA NEPAL NETHERLANDS (4) NEW ZEALAND NICARAGUA NIGERIA NORWAY OMAN PAKISTAN PALESTINIAN TERRITORY, OCCUPIED PANAMA PERU
LITHUANIA 59 LUXEMBOURG 129 MACAO 15 MACEDONIA, THE FORMER YUGOSLAV REPUBLIC OF MALAWI 20 MALAYSIA 938 MALTA 54 MAURITIUS 20 MEXICO (5) 3,018 MONACO 33 MONACO 33 MONGOLIA 17 MOROCCO 48 MOZAMBIQUE 29 MYANMAR 33 NAMIBIA 12 NEPAL 44 NETHERLANDS (4) 3,479 NEW ZEALAND 120 NICARAGUA 6 NIGERIA 38 NORWAY 865 OMAN 110 PAKISTAN 29 PALESTINIAN TERRITORY, OCCUPIED 91 PANAMA 67 PERU 143 PHILIPPINES 562 POLAND 931 PORTUGAL 219 QATAR 319 ROMANIA 82 RUSSIAN FEDERATION 180 RWANDA 53 SAUDI ARABIA 334 SENEGAL 22 SERBIA 59 SINGAPORE 1,107 SINT MAARTEN (DUTCH) 20 SLOVAKIA 104 SLOVENIA 16 SWAZILAND 23 SWEDEN 1,243 SWITZERLAND 120 SWAZILAND 23 SWEDEN 1,243 SWITZERLAND 10 SASAUTITED REPUBLIC OF 152 THAILAND 383 TOGO 36 TUNISIA 22	59 129 15 16GOSLAV 41 20 938 54 20 3,018 33 17 48 29 33 12 44 3,479 120 6 38 865 110 29 6CUPIED 91 67 143 562 931 219 319 82 180 53 334 22 59 1,107	LITHUANIA LUXEMBOURG MACAO MACEDONIA, THE FORMER YUGOSLAY REPUBLIC OF MALAWI MALAYSIA MALTA MAURITIUS MEXICO (5) MONACO MONGOLIA MOROCCO MOZAMBIQUE MYANMAR NAMIBIA NEPAL NETHERLANDS (4) NEW ZEALAND NICARAGUA NIGERIA NORWAY OMAN PAKISTAN PALESTINIAN TERRITORY, OCCUPIED PANAMA PERU
LUXEMBOURG 129 MACAO	129 15 16OSLAV 41 20 938 54 20 3,018 33 17 48 29 33 12 44 3,479 120 6 38 865 110 29 100 100 100 100 100 100 100 100 100 10	LUXEMBOURG MACAO MACEDONIA, THE FORMER YUGOSLAY REPUBLIC OF MALAWI MALAYSIA MALTA MAURITIUS MEXICO (5) MONACO MONGOLIA MOROCCO MOZAMBIQUE MYANMAR NAMIBIA NEPAL NETHERLANDS (4) NEW ZEALAND NICARAGUA NIGERIA NORWAY OMAN PAKISTAN PALESTINIAN TERRITORY, OCCUPIED PANAMA PERU
MACEDONIA, THE FORMER YUGOSLAV REPUBLIC OF 41 MALAWI 20 MALAWI 20 MALAYSIA 938 MALTA 54 MAURITIUS 20 MEXICO (5) 3,018 MONACO 33 MONGOLIA 17 MOROCCO 48 MOZAMBIQUE 29 MYANMAR 33 NAMIBIA 12 NEPAL 44 NETHERLANDS (4) 3,479 NEW ZEALAND 120 NICARAGUA 6 NIGERIA 38 NORWAY 865 OMAN 110 PAKISTAN 29 PALESTINIAN TERRITORY, OCCUPIED 91 PANAMA 67 PERU 143 PHILIPPINES 562 POLAND 931 PORTUGAL 219 QATAR 319 ROMANIA 82 RUSSIAN FEDERATION 180 RUSIAN	15 IGOSLAV 41 20 938 54 20 3,018 33 17 48 29 33 12 44 3,479 120 6 38 865 110 29 ICUPIED 91 67 143 562 931 219 319 82 180 53 334 22 59 1,107	MACAO MACEDONIA, THE FORMER YUGOSLAY REPUBLIC OF MALAWI MALAYSIA MALTA MAURITIUS MEXICO (5) MONACO MONGOLIA MOROCCO MOZAMBIQUE MYANMAR NAMIBIA NEPAL NETHERLANDS (4) NEW ZEALAND NICARAGUA NIGERIA NORWAY OMAN PAKISTAN PALESTINIAN TERRITORY, OCCUPIED PANAMA PERU
MACEDONIA, THE FORMER YUGOSLAV REPUBLIC OF MALAWI 20 MALAWI 938 MALAYSIA 938 MALTA 54 MAURITIUS 20 MEXICO (5) 3,018 MONACO 33 MONGOLIA 17 MOROCCO 48 MOZAMBIQUE 29 MYANMAR 33 NAMIBIA 12 NEPAL 44 NETHERLANDS (4) 3,479 NEW ZEALAND 120 NICARAGUA 6 NIGERIA 38 NORWAY 865 OMAN 110 PAKISTAN 29 PALESTINIAN TERRITORY, OCCUPIED 91 PANAMA 67 PERU 143 PHILIPPINES 562 POLAND 931 PORTUGAL 219 QATAR 319 ROMANIA 82 RUSSIAN FEDERATION 180 RWANDA 53 SAUDI ARABIA 334 SENEGAL 22 SERBIA 59 SINGAPORE 1,107 SINT MAARTEN (DUTCH) 20 SLOVAKIA 101 SOUTH AFRICA 57 SPAIN (8) 2,297 SRI LANKA 46 SUDAN 16 SWAZILAND 23 SWEDEN 1,243 SWITZERLAND 101 SAU TITORO 152 THAILAND 1833 TOGO 36 TUNISIA 22	GOSLAV 41 20 938 54 20 3,018 33 17 48 29 33 12 44 3,479 120 6 38 865 110 29 CUPIED 91 67 143 562 931 219 319 82 180 53 334 22 59 1,107	MACEDONIA, THE FORMER YUGOSLAY REPUBLIC OF MALAWI MALAYSIA MALTA MAURITIUS MEXICO (5) MONACO MONGOLIA MOROCCO MOZAMBIQUE MYANMAR NAMIBIA NEPAL NETHERLANDS (4) NEW ZEALAND NICARAGUA NIGERIA NORWAY OMAN PAKISTAN PALESTINIAN TERRITORY, OCCUPIED PANAMA PERU
REPUBLIC OF MALAWI MALAWI MALAYSIA MALTA MAURITIUS D MEXICO (5) MEXICO (5) MONACO MEXICO MONACO MEXICO MONACO MONACO MONACO MALAWII MOROCCO MEXICO MOROCCO MEXICO MOROCCO MEXICO MOROCCO MOROC	41 20 938 54 20 3,018 33 17 48 29 33 12 44 3,479 120 6 38 865 110 29 5CUPIED 91 67 143 562 931 219 319 82 180 53 334 22 59 1,107	REPUBLIC OF MALAWI MALAYSIA MALTA MAURITIUS MEXICO (5) MONACO MONGOLIA MOROCCO MOZAMBIQUE MYANMAR NAMIBIA NEPAL NETHERLANDS (4) NEW ZEALAND NICARAGUA NIGERIA NORWAY OMAN PAKISTAN PALESTINIAN TERRITORY, OCCUPIED PANAMA PERU
MALAYSIA 938 MALTA 54 MAURITIUS 20 MEXICO (5) 3,018 MONACO 33 MONGOLIA 17 MOROCCO 48 MOZAMBIQUE 29 MYANMAR 33 NAMIBIA 12 NEPAL 44 NETHERLANDS (4) 3,479 NEW ZEALAND 120 NICARAGUA 6 NIGERIA 38 NORWAY 865 OMAN 110 PAKISTAN 29 PALESTINIAN TERRITORY, OCCUPIED 91 PANAMA 67 PERU 143 PHILIPPINES 562 POLAND 931 PORTUGAL 219 QATAR 319 ROMANIA 82 RUSSIAN FEDERATION 180 RWANDA 53 SAUDI ARABIA 334 SENEGAL 22 SERBIA 59	938 54 20 3,018 33 17 48 29 33 12 44 3,479 120 6 38 865 110 29 6CUPIED 91 67 143 562 931 219 319 82 1 180 53 334 22 59 1,107	MALAYSIA MALTA MAURITIUS MEXICO (5) MONACO MONGOLIA MOROCCO MOZAMBIQUE MYANMAR NAMIBIA NEPAL NETHERLANDS (4) NEW ZEALAND NICARAGUA NIGERIA NORWAY OMAN PAKISTAN PALESTINIAN TERRITORY, OCCUPIED PANAMA PERU
MALTA 54 MAURITIUS 20 MEXICO (5) 3,018 MONACO 33 MONGOLIA 17 MOROCCO 48 MOZAMBIQUE 29 MYANMAR 33 NAMIBIA 12 NEPAL 44 NETHERLANDS (4) 3,479 NEW ZEALAND 120 NICARAGUA 6 NIGERIA 38 NORWAY 865 OMAN 110 PAKISTAN 29 PALESTINIAN TERRITORY, OCCUPIED 91 PANAMA 67 PERU 143 PHILIPPINES 562 POLAND 931 PORTUGAL 219 QATAR 319 ROMANIA 82 RUSSIAN FEDERATION 180 RWANDA 53 SAUDI ARABIA 334 SENEGAL 22 SERBIA 59 SINGAPORE 1,107	54 20 3,018 33 17 48 29 33 12 44 3,479 120 6 38 865 110 29 6CUPIED 91 67 143 562 931 219 319 82 180 53 334 22 59 1,107	MALTA MAURITIUS MEXICO (5) MONACO MONGOLIA MOROCCO MOZAMBIQUE MYANMAR NAMIBIA NEPAL NETHERLANDS (4) NEW ZEALAND NICARAGUA NIGERIA NORWAY OMAN PAKISTAN PALESTINIAN TERRITORY, OCCUPIED PANAMA PERU
MAURITIUS 20 MEXICO (5) 3,018 MONACO 33 MONGOLIA 17 MOROCCO 48 MOZAMBIQUE 29 MYANMAR 33 NAMIBIA 12 NEPAL 44 NETHERLANDS (4) 3,479 NEW ZEALAND 120 NICARAGUA 6 PALESTINIAN TERRITORY, OCCUPIED 91 PANAMA 67 PERU 143 PHILIPPINES 562 POLAND 931	20 3,018 33 17 48 29 33 12 44 3,479 120 6 38 865 110 29 CUPIED 91 67 143 562 931 219 319 319 82 180 53 334 22 59 1,107	MAURITIUS MEXICO (5) MONACO MONGOLIA MOROCCO MOZAMBIQUE MYANMAR NAMIBIA NEPAL NETHERLANDS (4) NEW ZEALAND NICARAGUA NIGERIA NORWAY OMAN PAKISTAN PALESTINIAN TERRITORY, OCCUPIED PANAMA PERU
MEXICO (5) 3,018 MONACO 33 MONGOLIA 17 MOROCCO 48 MOZAMBIQUE 29 MYANMAR 33 NAMIBIA 12 NEPAL 44 NETHERLANDS (4) 3,479 NEW ZEALAND 120 NICARAGUA 6 NIGERIA 38 NORWAY 865 OMAN 110 PAKISTAN 29 PALESTINIAN TERRITORY, OCCUPIED 91 PANAMA 67 PERU 143 PHILIPPINES 562 POLAND 931 PORTUGAL 219 QATAR 319 ROMANIA 82 RUSSIAN FEDERATION 180 RWANDA 53 SAUDI ARABIA 334 SENEGAL 22 SERBIA 59 SINGAPORE 1,107 SINT MAARTEN (DUTCH) 20 SUOTH AFRICA	3,018 33 17 48 29 33 12 44 3,479 120 6 38 865 110 29 CUPIED 91 67 143 562 931 219 319 82 4 180 53 334 22 59 1,107	MEXICO (5) MONACO MONGOLIA MOROCCO MOZAMBIQUE MYANMAR NAMIBIA NEPAL NETHERLANDS (4) NEW ZEALAND NICARAGUA NIGERIA NORWAY OMAN PAKISTAN PALESTINIAN TERRITORY, OCCUPIED PANAMA PERU
MONACO 33 MONGOLIA 17 MOROCCO 48 MOZAMBIQUE 29 MYANMAR 33 NAMIBIA 12 NEPAL 44 NETHERLANDS (4) 3,479 NEW ZEALAND 120 NICARAGUA 6 PALESTINIAN TERRITORY, OCCUPIED 91 PANAMA 67 PERU 143 PHILIPPINES 562 POLAND 931 PORTUGAL 219 QATAR 319 ROMANIA 82 RUSSIAN FEDERATION 180 RWANDA 53	33 17 48 29 33 12 44 3,479 120 6 38 865 110 29 CUPIED 91 67 143 562 931 219 319 82 4 180 53 334 22 59 1,107	MONACO MONGOLIA MOROCCO MOZAMBIQUE MYANMAR NAMIBIA NEPAL NETHERLANDS (4) NEW ZEALAND NICARAGUA NIGERIA NORWAY OMAN PAKISTAN PALESTINIAN TERRITORY, OCCUPIED PANAMA PERU
MONGOLIA 17 MOROCCO 48 MOZAMBIQUE 29 MYANMAR 33 NAMIBIA 12 NEPAL 44 NETHERLANDS (4) 3,479 NEW ZEALAND 120 NICARAGUA 6 NIGERIA 38 NORWAY 865 OMAN 110 PAKISTAN 29 PALESTINIAN TERRITORY, OCCUPIED 91 PANAMA 67 PERU 143 PHILIPPINES 562 POLAND 931 PORTUGAL 219 QATAR 319 ROMANIA 82 RUSSIAN FEDERATION 180 RWANDA 53 SAUDI ARABIA 334 SENEGAL 22 SERBIA 59 SINGAPORE 1,107 SINT MAARTEN (DUTCH) 20 SLOVAKIA 104 SUDAN 16 SWAZILAND <	17 48 29 33 12 44 3,479 120 6 38 865 110 29 CUPIED 91 67 143 562 931 219 319 82 4 180 53 334 22 59 1,107	MONGOLIA MOROCCO MOZAMBIQUE MYANMAR NAMIBIA NEPAL NETHERLANDS (4) NEW ZEALAND NICARAGUA NIGERIA NORWAY OMAN PAKISTAN PALESTINIAN TERRITORY, OCCUPIED PANAMA PERU
MOROCCO 48 MOZAMBIQUE 29 MYANMAR 33 NAMIBIA 12 NEPAL 44 NETHERLANDS (4) 3,479 NEW ZEALAND 120 NICARAGUA 6 NIGERIA 38 NORWAY 865 OMAN 110 PAKISTAN 29 PALESTINIAN TERRITORY, OCCUPIED 91 PANAMA 67 PERU 143 PHILIPPINES 562 POLAND 931 PORTUGAL 219 QATAR 319 ROMANIA 82 RUSSIAN FEDERATION 180 RWANDA 53 SAUDI ARABIA 334 SENEGAL 22 SERBIA 59 SINGAPORE 1,107 SINT MAARTEN (DUTCH) 20 SLOVAKIA 104 SLOVENIA 101 SOUTH AFRICA 57 SPAIN (8)	48 29 33 12 44 3,479 120 6 38 865 110 29 6CUPIED 91 67 143 562 931 219 319 82 180 53 334 22 59 1,107	MOROCCO MOZAMBIQUE MYANMAR NAMIBIA NEPAL NETHERLANDS (4) NEW ZEALAND NICARAGUA NIGERIA NORWAY OMAN PAKISTAN PALESTINIAN TERRITORY, OCCUPIED PANAMA PERU
MOZAMBIQUE 29 MYANMAR 33 NAMIBIA 12 NEPAL 44 NETHERLANDS (4) 3,479 NEW ZEALAND 120 NICARAGUA 6 NIGERIA 38 NORWAY 865 OMAN 110 PAKISTAN 29 PALESTINIAN TERRITORY, OCCUPIED 91 PANAMA 67 PERU 143 PHILIPPINES 562 POLAND 931 PORTUGAL 219 QATAR 319 ROMANIA 82 RUSSIAN FEDERATION 180 RWANDA 53 SAUDI ARABIA 334 SENEGAL 22 SERBIA 59 SINGAPORE 1,107 SINT MARATEN (DUTCH) 20 SLOVAKIA 104 SLOVENIA 101 SOUTH AFRICA 57 SPAIN (8) 2,297 SRI LANKA </td <td>29 33 12 44 3,479 120 6 38 865 110 29 6CUPIED 91 67 143 562 931 219 319 82 1 180 53 334 22 59 1,107</td> <td>MOZAMBIQUE MYANMAR NAMIBIA NEPAL NETHERLANDS (4) NEW ZEALAND NICARAGUA NIGERIA NORWAY OMAN PAKISTAN PALESTINIAN TERRITORY, OCCUPIED PANAMA PERU</td>	29 33 12 44 3,479 120 6 38 865 110 29 6CUPIED 91 67 143 562 931 219 319 82 1 180 53 334 22 59 1,107	MOZAMBIQUE MYANMAR NAMIBIA NEPAL NETHERLANDS (4) NEW ZEALAND NICARAGUA NIGERIA NORWAY OMAN PAKISTAN PALESTINIAN TERRITORY, OCCUPIED PANAMA PERU
MYANMAR 33 NAMIBIA 12 NEPAL 44 NETHERLANDS (4) 3,479 NEW ZEALAND 120 NICARAGUA 6 NIGERIA 38 NORWAY 865 OMAN 110 PAKISTAN 29 PALESTINIAN TERRITORY, OCCUPIED 91 PANAMA 67 PERU 143 PHILIPPINES 562 POLAND 931 PORTUGAL 219 OATAR 319 ROMANIA 82 RUSSIAN FEDERATION 180 RWANDA 53 SAUDI ARABIA 334 SENEGAL 22 SERBIA 59 SINGAPORE 1,107 SINT MARTEN (DUTCH) 20 SLOVAKIA 104 SLOVENIA 101 SOUTH AFRICA 57 SPAIN (8) 2,297 SRI LANKA 46 SUDAN	33 12 44 3,479 120 6 38 865 110 29 6CUPIED 91 67 143 562 931 219 319 82 1 180 53 334 22 59 1,107	MYANMAR NAMIBIA NEPAL NETHERLANDS (4) NEW ZEALAND NICARAGUA NIGERIA NORWAY OMAN PAKISTAN PALESTINIAN TERRITORY, OCCUPIED PANAMA PERU
NAMIBIA 12 NEPAL 44 NETHERLANDS (4) 3,479 NEW ZEALAND 120 NICARAGUA 6 NIGERIA 38 NORWAY 865 OMAN 110 PAKISTAN 29 PALESTINIAN TERRITORY, OCCUPIED 91 PANAMA 67 PERU 143 PHILIPPINES 562 POLAND 931 PORTUGAL 219 QATAR 319 ROMANIA 82 RUSSIAN FEDERATION 180 RWANDA 53 SAUDI ARABIA 334 SENEGAL 22 SERBIA 59 SINGAPORE 1,107 SINT MARTEN (DUTCH) 20 SLOVAKIA 104 SLOVENIA 101 SOUTH AFRICA 57 SPAIN (8) 2,297 SRI LANKA 46 SUDAN 16 SWAZILAND (10)<	12 44 3,479 120 6 38 865 1110 29 6CUPIED 91 67 143 562 931 219 319 82 180 53 334 22 59 1,107	NAMIBIA NEPAL NETHERLANDS (4) NEW ZEALAND NICARAGUA NIGERIA NORWAY OMAN PAKISTAN PALESTINIAN TERRITORY, OCCUPIED PANAMA PERU
NEPAL 44 NETHERLANDS (4) 3,479 NEW ZEALAND 120 NICARAGUA 6 NIGERIA 38 NORWAY 865 OMAN 110 PAKISTAN 29 PALESTINIAN TERRITORY, OCCUPIED 91 PANAMA 67 PERU 143 PHILIPPINES 562 POLAND 931 PORTUGAL 219 QATAR 319 ROMANIA 82 RUSSIAN FEDERATION 180 RWANDA 53 SAUDI ARABIA 334 SENEGAL 22 SERBIA 59 SINGAPORE 1,107 SINT MARTEN (DUTCH) 20 SLOVAKIA 104 SLOVENIA 101 SOUTH AFRICA 57 SPAIN (8) 2,297 SRI LANKA 46 SUDAN 16 SWAZILAND 23 SWEDEN	44 3,479 120 6 38 865 110 29 6CUPIED 91 67 143 562 931 219 319 82 4 180 53 334 22 59 1,107	NEPAL NETHERLANDS (4) NEW ZEALAND NICARAGUA NIGERIA NORWAY OMAN PAKISTAN PALESTINIAN TERRITORY, OCCUPIED PANAMA PERU
NETHERLANDS (4) 3,479 NEW ZEALAND 120 NICARAGUA 6 NIGERIA 38 NORWAY 865 OMAN 110 PAKISTAN 29 PALESTINIAN TERRITORY, OCCUPIED 91 PANAMA 67 PERU 143 PHILIPPINES 562 POLAND 931 PORTUGAL 219 QATAR 319 ROMANIA 82 RUSSIAN FEDERATION 180 RWANDA 53 SAUDI ARABIA 334 SENEGAL 22 SERBIA 59 SINGAPORE 1,107 SINT MAARTEN (DUTCH) 20 SLOVAKIA 104 SLOVENIA 101 SOUTH AFRICA 57 SPAIN (8) 2,297 SRI LANKA 46 SUDAN 16 SWAZILAND 23 SWEDEN 1,243 SWITZERL	3,479 120 6 38 865 110 29 CUPIED 91 67 143 562 931 219 319 82 180 53 334 22 59 1,107	NETHERLANDS (4) NEW ZEALAND NICARAGUA NIGERIA NORWAY OMAN PAKISTAN PALESTINIAN TERRITORY, OCCUPIED PANAMA PERU
NEW ZEALAND 120 NICARAGUA 6 NIGERIA 38 NORWAY 865 OMAN 110 PAKISTAN 29 PALESTINIAN TERRITORY, OCCUPIED 91 PANAMA 67 PERU 143 PHILIPPINES 562 POLAND 931 PORTUGAL 219 QATAR 319 ROMANIA 82 RUSSIAN FEDERATION 180 RWANDA 53 SAUDI ARABIA 334 SENEGAL 22 SERBIA 59 SINGAPORE 1,107 SINT MAARTEN (DUTCH) 20 SLOVAKIA 104 SLOVENIA 101 SOUTH AFRICA 57 SPAIN (8) 2,297 SRI LANKA 46 SUDAN 16 SWAZILAND 23 SWEDEN 1,243 SWITZERLAND (10) 1,517 TAIWAN<	120 6 38 865 110 29 CUPIED 91 67 143 562 931 219 319 82 4 180 53 334 22 59 1,107	NEW ZEALAND NICARAGUA NIGERIA NORWAY OMAN PAKISTAN PALESTINIAN TERRITORY, OCCUPIED PANAMA PERU
NICARAGUA 6 NIGERIA 38 NORWAY 865 OMAN 110 PAKISTAN 29 PALESTINIAN TERRITORY, OCCUPIED 91 PANAMA 67 PERU 143 PHILIPPINES 562 POLAND 931 PORTUGAL 219 QATAR 319 ROMANIA 82 RUSSIAN FEDERATION 180 RWANDA 53 SAUDI ARABIA 334 SENEGAL 22 SERBIA 59 SINGAPORE 1,107 SINT MAARTEN (DUTCH) 20 SLOVAKIA 104 SLOVENIA 101 SOUTH AFRICA 57 SPAIN (8) 2,297 SRI LANKA 46 SUDAN 16 SWAZILAND 23 SWEDEN 1,243 SWITZERLAND (10) 1,517 TAIWAN 388 TANZANIA, UN	6 38 865 110 29 CUPIED 91 67 143 562 931 219 319 82 180 53 334 22 59 1,107	NICARAGUA NIGERIA NORWAY OMAN PAKISTAN PALESTINIAN TERRITORY, OCCUPIED PANAMA PERU
NIGERIA 38 NORWAY 865 OMAN 110 PAKISTAN 29 PALESTINIAN TERRITORY, OCCUPIED 91 PANAMA 67 PERU 143 PHILIPPINES 562 POLAND 931 PORTUGAL 219 QATAR 319 ROMANIA 82 RUSSIAN FEDERATION 180 RWANDA 53 SAUDI ARABIA 334 SENEGAL 22 SERBIA 59 SINGAPORE 1,107 SINT MAARTEN (DUTCH) 20 SLOVAKIA 104 SLOVAKIA 104 SLOVENIA 101 SOUTH AFRICA 57 SPAIN (8) 2,297 SRI LANKA 46 SWAZILAND 23 SWEDEN 1,243 SWITZERLAND (10) 1,517 TAIWAN 388 TANZANIA, UNITED REPUBLIC OF 152	38 865 110 29 CCUPIED 91 67 143 562 931 219 319 82 4 180 53 334 22 59 1,107	NIGERIA NORWAY OMAN PAKISTAN PALESTINIAN TERRITORY, OCCUPIED PANAMA PERU
NORWAY 865 OMAN 110 PAKISTAN 29 PALESTINIAN TERRITORY, OCCUPIED 91 PANAMA 67 PERU 143 PHILIPPINES 562 POLAND 931 PORTUGAL 219 QATAR 319 ROMANIA 82 RUSSIAN FEDERATION 180 RWANDA 53 SAUDI ARABIA 334 SENEGAL 22 SERBIA 59 SINGAPORE 1,107 SINT MAARTEN (DUTCH) 20 SLOVAKIA 104 SLOVAKIA 104 SLOVENIA 101 SOUTH AFRICA 57 SPAIN (8) 2,297 SRI LANKA 46 SUDAN 16 SWAZILAND 23 SWEDEN 1,243 SWITZERLAND (10) 1,517 TAIWAN 388 TANZANIA, UNITED REPUBLIC OF 152	865 110 29 CUPIED 91 67 143 562 931 219 319 82 N 180 53 334 22 59 1,107	NORWAY OMAN PAKISTAN PALESTINIAN TERRITORY, OCCUPIED PANAMA PERU
OMAN 110 PAKISTAN 29 PALESTINIAN TERRITORY, OCCUPIED 91 PANAMA 67 PERU 143 PHILIPPINES 562 POLAND 931 PORTUGAL 219 QATAR 319 ROMANIA 82 RUSSIAN FEDERATION 180 RWANDA 53 SAUDI ARABIA 334 SENEGAL 22 SERBIA 59 SINGAPORE 1,107 SINT MARRTEN (DUTCH) 20 SLOVAKIA 104 SLOVENIA 101 SOUTH AFRICA 57 SPAIN (8) 2,297 SRI LANKA 46 SUDAN 16 SWAZILAND 23 SWEDEN 1,243 SWITZERLAND (10) 1,517 TAIWAN 388 TANZANIA, UNITED REPUBLIC OF 152 THAILAND 833 TOGO 36	110 29 30 CUPIED 91 67 143 562 931 219 319 82 N 180 53 334 22 59 1,107	OMAN PAKISTAN PALESTINIAN TERRITORY, OCCUPIED PANAMA PERU
PAKISTAN 29 PALESTINIAN TERRITORY, OCCUPIED 91 PANAMA 67 PERU 143 PHILIPPINES 562 POLAND 931 PORTUGAL 219 QATAR 319 ROMANIA 82 RUSSIAN FEDERATION 180 RWANDA 53 SAUDI ARABIA 334 SENEGAL 22 SERBIA 59 SINGAPORE 1,107 SINT MARTEN (DUTCH) 20 SLOVAKIA 104 SLOVENIA 101 SOUTH AFRICA 57 SPAIN (8) 2,297 SRI LANKA 46 SUDAN 16 SWAZILAND 23 SWEDEN 1,243 SWITZERLAND (10) 1,517 TAIWAN 388 TANZANIA, UNITED REPUBLIC OF 152 THAILAND 83 TOGO 36 TUNISIA 22	29 CCUPIED 91 67 143 562 931 219 319 82 180 53 334 22 59 1,107	PAKISTAN PALESTINIAN TERRITORY, OCCUPIED PANAMA PERU
PALESTINIAN TERRITORY, OCCUPIED 91 PANAMA 67 PERU 143 PHILIPPINES 562 POLAND 931 PORTUGAL 219 QATAR 319 ROMANIA 82 RUSSIAN FEDERATION 180 RWANDA 53 SAUDI ARABIA 334 SENEGAL 22 SERBIA 59 SINGAPORE 1,107 SINT MARTEN (DUTCH) 20 SLOVAKIA 104 SLOVENIA 101 SOUTH AFRICA 57 SPAIN (8) 2,297 SRI LANKA 46 SUDAN 16 SWAZILAND 23 SWEDEN 1,243 SWITZERLAND (10) 1,517 TAIWAN 388 TANZANIA, UNITED REPUBLIC OF 152 THAILAND 833 TOGO 36 TUNISIA 22	CUPIED 91 67 143 562 931 219 319 82 1 180 53 334 22 59	PALESTINIAN TERRITORY, OCCUPIED PANAMA PERU
PANAMA 67 PERU 143 PHILIPPINES 562 POLAND 931 PORTUGAL 219 QATAR 319 ROMANIA 82 RUSSIAN FEDERATION 180 RWANDA 53 SAUDI ARABIA 334 SENEGAL 22 SERBIA 59 SINGAPORE 1,107 SINT MARTEN (DUTCH) 20 SLOVAKIA 104 SLOVENIA 101 SOUTH AFRICA 57 SPAIN (8) 2,297 SRI LANKA 46 SUDAN 16 SWAZILAND 23 SWEDEN 1,243 SWITZERLAND (10) 1,517 TAIWAN 388 TANZANIA, UNITED REPUBLIC OF 152 THAILAND 833 TOGO 36 TUNISIA 22	67 143 562 931 219 319 82 1 180 53 334 22 59	PANAMA PERU
PERU 143 PHILIPPINES 562 POLAND 931 PORTUGAL 219 QATAR 319 ROMANIA 82 RUSSIAN FEDERATION 180 RWANDA 53 SAUDI ARABIA 334 SENEGAL 22 SERBIA 59 SINGAPORE 1,107 SINT MAARTEN (DUTCH) 20 SLOVAKIA 104 SLOVENIA 101 SOUTH AFRICA 57 SPAIN (8) 2,297 SRI LANKA 46 SUDAN 16 SWAZILAND 23 SWEDEN 1,243 SWITZERLAND (10) 1,517 TAIWAN 388 TANZANIA, UNITED REPUBLIC OF 152 THAILAND 833 TOGO 36 TUNISIA 1919	143 562 931 219 319 82 180 53 334 22 59 1,107	PERU
PHILIPPINES 562 POLAND 931 PORTUGAL 219 QATAR 319 ROMANIA 82 RUSSIAN FEDERATION 180 RWANDA 53 SAUDI ARABIA 334 SENEGAL 22 SERBIA 59 SINGAPORE 1,107 SINT MAARTEN (DUTCH) 20 SLOVAKIA 104 SLOVENIA 101 SOUTH AFRICA 57 SPAIN (8) 2,297 SRI LANKA 46 SUDAN 16 SWAZILAND 23 SWEDEN 1,243 SWITZERLAND (10) 1,517 TAIWAN 388 TANZANIA, UNITED REPUBLIC OF 152 THAILAND 833 TOGO 36 TUNISIA 22	562 931 219 319 82 4 180 53 334 22 59 1,107	
POLAND 931 PORTUGAL 219 QATAR 319 ROMANIA 82 RUSSIAN FEDERATION 180 RWANDA 53 SAUDI ARABIA 334 SENEGAL 22 SERBIA 59 SINGAPORE 1,107 SINT MAARTEN (DUTCH) 20 SLOVAKIA 104 SLOVENIA 101 SOUTH AFRICA 57 SPAIN (8) 2,297 SRI LANKA 46 SUDAN 16 SWAZILAND 23 SWEDEN 1,243 SWITZERLAND 10,1517 TAIWAN 388 TANZANIA, UNITED REPUBLIC OF 152 THAILAND 833 TOGO 36 TUNISIA 22	931 219 319 82 N 180 53 334 22 59	PHILIPPINES
PORTUGAL 219 QATAR 319 ROMANIA 82 RUSSIAN FEDERATION 180 RWANDA 53 SAUDI ARABIA 334 SENEGAL 22 SERBIA 59 SINGAPORE 1,107 SINT MAARTEN (DUTCH) 20 SLOVAKIA 104 SLOVENIA 101 SOUTH AFRICA 57 SPAIN (8) 2,297 SRI LANKA 46 SUDAN 16 SWAZILAND 23 SWEDEN 1,243 SWITZERLAND (10) 1,517 TAIWAN 388 TANZANIA, UNITED REPUBLIC OF 152 THAILAND 833 TOGO 36 TUNISIA 22	219 319 82 N 180 53 334 22 59 1,107	
QATAR 319 ROMANIA 82 RUSSIAN FEDERATION 180 RWANDA 53 SAUDI ARABIA 334 SENEGAL 22 SERBIA 59 SINGAPORE 1,107 SINT MAARTEN (DUTCH) 20 SLOVAKIA 104 SLOVENIA 101 SOUTH AFRICA 57 SPAIN (8) 2,297 SRI LANKA 46 SUDAN 16 SWAZILAND 23 SWEDEN 1,243 SWITZERLAND (10) 1,517 TAIWAN 388 TANZANIA, UNITED REPUBLIC OF 152 THAILAND 833 TOGO 36 TUNISIA 22	319 82 N 180 53 334 22 59 1,107	
ROMANIA 82 RUSSIAN FEDERATION 180 RWANDA 53 SAUDI ARABIA 334 SENEGAL 22 SERBIA 59 SINGAPORE 1,107 SINT MAARTEN (DUTCH) 20 SLOVAKIA 104 SLOVENIA 101 SOUTH AFRICA 57 SPAIN (8) 2,297 SRI LANKA 46 SUDAN 16 SWAZILAND 23 SWEDEN 1,243 SWITZERLAND (10) 1,517 TAIWAN 388 TANZANIA, UNITED REPUBLIC OF 152 THAILAND 833 TOGO 36 TUNISIA 22	82 N 180 53 334 22 59 1,107	
RUSSIAN FEDERATION 180 RWANDA 53 SAUDI ARABIA 334 SENEGAL 22 SERBIA 59 SINGAPORE 1,107 SINT MAARTEN (DUTCH) 20 SLOVAKIA 104 SLOVENIA 101 SOUTH AFRICA 57 SPAIN (8) 2,297 SRI LANKA 46 SUDAN 16 SWAZILAND 23 SWEDEN 1,243 SWITZERLAND (10) 1,517 TAIWAN 388 TANZANIA, UNITED REPUBLIC OF 152 THAILAND 833 TOGO 36 TUNISIA 22	N 180 53 334 22 59 1,107	
RWANDA 53 SAUDI ARABIA 334 SENEGAL 22 SERBIA 59 SINGAPORE 1,107 SINT MAARTEN (DUTCH) 20 SLOVAKIA 104 SLOVENIA 101 SOUTH AFRICA 57 SPAIN (8) 2,297 SRI LANKA 46 SUDAN 16 SWAZILAND 23 SWEDEN 1,243 SWITZERLAND (10) 1,517 TAIWAN 388 TANZANIA, UNITED REPUBLIC OF 152 THAILAND 833 TOGO 36 TUNISIA 22	53 334 22 59 1,107	
SAUDI ARABIA 334 SENEGAL 22 SERBIA 59 SINGAPORE 1,107 SINT MAARTEN (DUTCH) 20 SLOVAKIA 104 SLOVENIA 101 SOUTH AFRICA 57 SPAIN (8) 2,297 SRI LANKA 46 SUDAN 16 SWAZILAND 23 SWEDEN 1,243 SWITZERLAND (10) 1,517 TAIWAN 388 TANZANIA, UNITED REPUBLIC OF 152 THAILAND 833 TOGO 36 TUNISIA 22	334 22 59 1,107	
SENEGAL 22 SERBIA 59 SINGAPORE 1,107 SINT MAARTEN (DUTCH) 20 SLOVAKIA 104 SLOVENIA 101 SOUTH AFRICA 57 SPAIN (8) 2,297 SRI LANKA 46 SUDAN 16 SWAZILAND 23 SWEDEN 1,243 SWITZERLAND (10) 1,517 TAIWAN 388 TANZANIA, UNITED REPUBLIC OF 152 THAILAND 833 TOGO 36 TUNISIA 22	22 59 1,107	
SERBIA 59 SINGAPORE 1,107 SINT MAARTEN (DUTCH) 20 SLOVAKIA 104 SLOVENIA 101 SOUTH AFRICA 57 SPAIN (8) 2,297 SRI LANKA 46 SUDAN 16 SWAZILAND 23 SWEDEN 1,243 SWITZERLAND (10) 1,517 TAIWAN 388 TANZANIA, UNITED REPUBLIC OF 152 THAILAND 833 TOGO 36 TUNISIA 22	59 1,107	
SINGAPORE 1,107 SINT MAARTEN (DUTCH) 20 SLOVAKIA 104 SLOVENIA 101 SOUTH AFRICA 57 SPAIN (8) 2,297 SRI LANKA 46 SUDAN 16 SWAZILAND 23 SWEDEN 1,243 SWITZERLAND (10) 1,517 TAIWAN 388 TANZANIA, UNITED REPUBLIC OF 152 THAILAND 833 TOGO 36 TUNISIA 22	1,107	
SINT MAARTEN (DUTCH) 20 SLOVAKIA 104 SLOVENIA 101 SOUTH AFRICA 57 SPAIN (8) 2,297 SRI LANKA 46 SUDAN 16 SWAZILAND 23 SWEDEN 1,243 SWITZERLAND (10) 1,517 TAIWAN 388 TANZANIA, UNITED REPUBLIC OF 152 THAILAND 833 TOGO 36 TUNISIA 22		
SLOVAKIA 104 SLOVENIA 101 SOUTH AFRICA 57 SPAIN (8) 2,297 SRI LANKA 46 SUDAN 16 SWAZILAND 23 SWEDEN 1,243 SWITZERLAND (10) 1,517 TAIWAN 388 TANZANIA, UNITED REPUBLIC OF 152 THAILAND 833 TOGO 36 TUNISIA 22		
SLOVENIA 101 SOUTH AFRICA 57 SPAIN (8) 2,297 SRI LANKA 46 SUDAN 16 SWAZILAND 23 SWEDEN 1,243 SWITZERLAND (10) 1,517 TAIWAN 388 TANZANIA, UNITED REPUBLIC OF 152 THAILAND 833 TOGO 36 TUNISIA 22	•	` '
SOUTH AFRICA 57 SPAIN (8) 2,297 SRI LANKA 46 SUDAN 16 SWAZILAND 23 SWEDEN 1,243 SWITZERLAND (10) 1,517 TAIWAN 388 TANZANIA, UNITED REPUBLIC OF 152 THAILAND 833 TOGO 36 TUNISIA 22		
SPAIN (8) 2,297 SRI LANKA 46 SUDAN 16 SWAZILAND 23 SWEDEN 1,243 SWITZERLAND (10) 1,517 TAIWAN 388 TANZANIA, UNITED REPUBLIC OF 152 THAILAND 833 TOGO 36 TUNISIA 22		
SRI LANKA 46 SUDAN 16 SWAZILAND 23 SWEDEN 1,243 SWITZERLAND (10) 1,517 TAIWAN 388 TANZANIA, UNITED REPUBLIC OF 152 THAILAND 833 TOGO 36 TUNISIA 22		
SUDAN 16 SWAZILAND 23 SWEDEN 1,243 SWITZERLAND (10) 1,517 TAIWAN 388 TANZANIA, UNITED REPUBLIC OF 152 THAILAND 833 TOGO 36 TUNISIA 22	,	- (-)
SWAZILAND 23 SWEDEN 1,243 SWITZERLAND (10) 1,517 TAIWAN 388 TANZANIA, UNITED REPUBLIC OF 152 THAILAND 833 TOGO 36 TUNISIA 22		****
SWEDEN 1,243 SWITZERLAND (10) 1,517 TAIWAN 388 TANZANIA, UNITED REPUBLIC OF 152 THAILAND 833 TOGO 36 TUNISIA 22		
SWITZERLAND (10) 1,517 TAIWAN 388 TANZANIA, UNITED REPUBLIC OF 152 THAILAND 833 TOGO 36 TUNISIA 22		
TAIWAN 388 TANZANIA, UNITED REPUBLIC OF 152 THAILAND 833 TOGO 36 TUNISIA 22		
TANZANIA, UNITED REPUBLIC OF 152 THAILAND 833 TOGO 36 TUNISIA 22		` ,
THAILAND 833 TOGO 36 TUNISIA 22		
TOGO 36 TUNISIA 22		
TUNISIA 22		
TURKEY 706	706	TURKEY
UGANDA 86		
UKRAINE 35		
UNITED ARAB EMIRATES 1,066		
UNITED KINGDOM (3) 4,770	,	
UNITED STATES (1) 75,740		* *
URUGUAY 15		* *
UZBEKISTAN 28		
VENEZUELA 211		
VIETNAM 315		
VIRGIN ISLANDS, BRITISH 9		
VIRGIN ISLANDS, U.S. 14		VIETNAM
ZAMBIA 61		VIETNAM VIRGIN ISLANDS, BRITISH
7IMR A R\A/E 37	37	VIETNAM VIRGIN ISLANDS, BRITISH VIRGIN ISLANDS, U.S.
ZIIVIDADW E 37	137,330	VIETNAM VIRGIN ISLANDS, BRITISH VIRGIN ISLANDS, U.S.

Countries represented: 137
Top ten countries in brackets

Candidates Distributed by Number of Points

	Diploma	a awarded	D	iploma not awarde	d	
Total Dainta			Diploma Not	Percentage Not	Number of	Cumulative
Total Points	Diploma Awarded	Percentage Awarded	Awarded	Awarded	Candidates	Percentage
0			57	0.1%	57	0.1%
1			0	0.0%	0	0.1%
2			4	0.0%	4	0.1%
3			6	0.0%	6	0.1%
4			11	0.0%	11	0.1%
5			25	0.0%	25	0.2%
6			24	0.0%	24	0.2%
7			19	0.0%	19	0.2%
8			27	0.0%	27	0.3%
9			38	0.1%	38	0.3%
10			52	0.1%	52	0.4%
11			78	0.1%	78	0.5%
12			115	0.2%	115	0.7%
13			160	0.2%	160	0.9%
14			227	0.3%	227	1.2%
15			250	0.4%	250	1.6%
16			377	0.6%	377	2.2%
17			537	0.8%	537	3.0%
18			614	0.9%	614	3.9%
19			838	1.2%	838	5.1%
20			1,164	1.7%	1,164	6.8%
21			1,540	2.3%	1,540	9.1%
22			1,892	2.8%	1,892	11.9%
23			2,177	3.2%	2,177	15.2%
24	1,543	2.3%	1,298	1.9%	2,841	19.4%
25	2,124	3.1%	998	1.5%	3,122	24.0%
26	2,787	4.1%	734	1.1%	3,521	29.2%
27	3,322	4.9%	485	0.7%	3,807	34.9%
28	3,915	5.8%	65	0.1%	3,980	40.8%
29	4,028	6.0%	37	0.1%	4,065	46.8%
30	4,088	6.1%	39	0.1%	4,127	52.9%
31	3,995	5.9%	15	0.0%	4,010	58.8%
32	3,874	5.7%	15	0.0%	3,889	64.6%
33	3,652	5.4%	11	0.0%	3,663	70.0%
34	3,434	5.1%	5	0.0%	3,439	75.1%
35	3,136	4.6%	0	0.0%	3,136	79.8%
36	2,763	4.1%	3	0.0%	2,766	83.9%
37	2,473	3.7%	1	0.0%	2,474	87.5%
38	2,059	3.1%	1	0.0%	2,060	90.6%
39	1,750	2.6%	0	0.0%	1,750	93.2%
40	1,439	2.1%	0	0.0%	1,439	95.3%
41	1,170	1.7%	1	0.0%	1,171	97.0%
42	836	1.2%	0	0.0%	836	98.3%
43	570	0.8%	0	0.0%	570	99.1%
44	386	0.6%	0	0.0%	386	99.7%
45	208	0.3%	0	0.0%	208	100.0%
Total	53,552	79.35%	13,940	20.65%	67,492	100%

Results by Subjects

Group 1 Le	Nu Nu	mber of							ed grade		
ALBANIA A LIT	Car	ndidates	Mean Grade		2	3	4	5	6	7	Total
ALDAINA A LI I S	L	13	7.0	0%	0%	0%	0%	0%	0%	100%	100%
AMHARIC A LIT H	IL	15	6.3	0%	0%	0%	0%	7%	60%	33%	100%
AMHARIC A LIT S		25	6.6	0%	0%	0%	0%	8%	28%	64%	100%
ARABIC A LAL H		120	4.9	0%	0%	1%	30%	54%	13%	3%	100%
ARABIC A LAL S		211	4.9	0%	0%	2%	29%	41%	27%	0%	100%
ARABIC A LIT H		161	4.9	0%	0%	2%	30%	45%	20%	2%	100%
ARABIC A LIT S		280	5.0	0%	1%	6%	24%	35%	28%	6%	100%
ARMENIA A LIT S		17	6.0	0%	0%	0%	6%	29%	24%	41%	100%
AZERBAI A LIT H		10	6.5	0%	0%	0%	0%	0%	50%	50%	100%
B/RUSIA A LIT S		-	-	-	-	-	-	-	-	-	-
BEMBA A LIT S		-	-	-	_	_	_	_	_	_	_
		-		-	-	-	-	-	-	-	-
BENGALIA LIT H			-		- 00/						
BENGALI A LIT S		16	5.8	0%	0%	0%	6%	38%	31%	25%	100%
BOSNIAN A LIT H		74	5.4	0%	0%	0%	12%	46%	36%	5%	100%
BOSNIAN A LIT S		-	-	-	-	-	-	-	-	-	-
BULGARI A LIT H		42	6.3	0%	0%	0%	0%	7%	55%	38%	100%
BULGARI A LIT S		24	6.0	0%	0%	0%	4%	25%	42%	29%	100%
BURMESE A LIT S	L	-	-	-	-	-	-	-	-	-	-
CATALAN A LIT H		98	6.3	0%	0%	0%	0%	6%	57%	37%	100%
CATALAN A LIT S		25	6.3	0%	0%	0%	0%	16%	40%	44%	100%
CHICHEW A LIT S	L	-	-	-	-	-	-	-	-	-	-
CHINESE A LAL H	L	246	5.8	0%	0%	0%	3%	22%	63%	12%	100%
CHINESE A LAL S	L	526	5.6	0%	0%	1%	7%	30%	52%	10%	100%
CHINESE A LIT H	IL	555	5.5	0%	0%	0%	6%	38%	49%	6%	100%
CHINESE A LIT S	L	878	5.5	0%	0%	1%	9%	36%	46%	8%	100%
CROATIA A LIT H	IL	51	5.1	0%	4%	10%	22%	20%	31%	14%	100%
CROATIA A LIT S	L	14	4.6	0%	21%	7%	7%	36%	7%	21%	100%
CZECH A LIT H	L	81	5.2	0%	0%	2%	15%	53%	20%	10%	100%
CZECH A LIT S	L	16	5.8	0%	0%	0%	19%	13%	44%	25%	100%
DANISH A LIT H	L	158	5.7	0%	0%	1%	2%	34%	50%	13%	100%
DANISH A LIT S	L	104	6.0	0%	0%	0%	5%	22%	44%	29%	100%
DHIVEHI A LIT S	L	-	-	-	-	-	-	-	-	-	-
DUTCH A LAL H	L	110	5.3	0%	0%	0%	15%	42%	37%	5%	100%
DUTCH A LAL S		95	5.3	0%	0%	1%	18%	36%	41%	4%	100%
DUTCH A LIT H		36	5.1	0%	0%	3%	19%	44%	31%	3%	100%
DUTCH A LIT S		116	4.7	1%	2%	9%	23%	43%	18%	3%	100%
DZONGKH A LIT S		-	-	-	-	-		-	-	-	-
ENGLISH A LAL H		3,182	5.1	0%	0%	3%	22%	41%	28%	6%	100%
ENGLISH A LAL S		8,671	5.2	0%	0%	2%	19%	42%	32%	5%	100%
ENGLISH A LIT H		1,545	4.8	0%	0%	6%	32%	41%	18%	3%	100%
		7,363	5.1	0%	0%	3%	23%	41%	27%	5%	100%
ESTONIA A LIT H		24		0%	0%	0%		8%			
ESTONIA A LIT S			6.6 6.2	0%	0%	0%	0%	7%	25%	67%	100%
		14					0%		64%	29%	100%
FILIPIN A LIT		-	-	-	- 00/	-	4.40/	400/	- 040/	-	4000/
	L	14	5.5	0%	0%	0%	14%	43%	21%	21%	100%
FINNISH A LIT		143	5.4	0%	0%	1%	13%	42%	29%	15%	100%
FINNISH A LIT S		143	5.5	0%	0%	3%	9%	36%	40%	12%	100%
FRENCH A LAL H		310	5.5	0%	0%	0%	15%	35%	37%	13%	100%
FRENCH A LAL S		387	5.3	0%	0%	1%	20%	38%	33%	8%	100%
FRENCH A LIT H		443	5.4	0%	0%	1%	14%	42%	33%	10%	100%
FRENCH A LIT S		223	5.2	0%	0%	6%	16%	38%	28%	12%	100%
GEORGIA A LIT H	L	18	5.6	0%	0%	0%	6%	33%	56%	6%	100%
GEORGIA A LIT S	L	-	-	-	-	-	-	-	-	-	-
GERMAN A LAL H	IL	349	5.6	0%	0%	1%	7%	33%	44%	14%	100%
GEDMANIA LAL C	L	283	5.4	0%	0%	1%	11%	37%	43%	7%	100%
GERMAN A LAL S					0%	1%	15%	49%	29%		100%

				ı	Percenta	ige of ca	ndidates	awarde	ed grade	S	
Group 1	Level	Number of Candidates	Mean Grade	1	2	3	4	5	6	7	Total
GERMAN A LIT	SL	312	5.2	0%	0%	4%	22%	31%	29%	13%	100%
HEBREW A LIT	HL	-	-	-	-	-	-	-	-	-	-
HEBREW A LIT	SL	37	6.5	0%	0%	0%	3%	5%	27%	65%	100%
HINDI A LIT	HL	14	6.4	0%	0%	0%	0%	0%	64%	36%	100%
HINDI A LIT	SL	68	6.6	0%	0%	0%	0%	3%	31%	66%	100%
HUNGARI A LIT	HL	17	6.1	0%	0%	0%	6%	18%	41%	35%	100%
HUNGARI A LIT	SL	32	6.1	0%	0%	0%	0%	22%	44%	34%	100%
ICELAND A LIT	HL	-	-	-	-	-	-	-	-	-	-
ICELAND A LIT	SL	-	-	-	-	-	-	-	-	-	-
INDONES A LIT	HL	230	5.0	0%	0%	1%	27%	47%	22%	3%	100%
INDONES A LIT	SL	246	5.0	0%	0%	2%	26%	50%	20%	3%	100%
ITALIAN A LAL	HL	43	6.3	0%	0%	0%	0%	7%	53%	40%	100%
ITALIAN A LAL	SL	41	6.1	0%	0%	0%	0%	15%	59%	27%	100%
ITALIAN A LIT	HL	217	5.0	0%	0%	2%	31%	41%	20%	6%	100%
ITALIAN A LIT	SL	135	5.0	0%	0%	7%	28%	30%	22%	12%	100%
JAPANES A LAL	HL	105	5.7	0%	0%	0%	5%	34%	49%	12%	100%
JAPANES A LAL	SL	70	5.7	0%	0%	0%	6%	33%	43%	19%	100%
JAPANES A LIT	HL	101	6.0	0%	0%	0%	2%	22%	52%	24%	100%
JAPANES A LIT	SL	91	5.8	0%	0%	1%	9%	26%	32%	32%	100%
KHMER A LIT	HL	-	-	-	-	-	-	-	-	-	-
KHMER A LIT	SL	17	6.0	0%	0%	0%	0%	24%	53%	24%	100%
KINYARW A LIT	SL	-	-	-	-	-	-	-	-	-	-
KOREAN A LAL	HL	67	6.1	0%	0%	0%	0%	18%	54%	28%	100%
KOREAN A LAL	SL	60	5.8	0%	0%	2%	2%	30%	50%	17%	100%
KOREAN A LIT	HL	279	5.8	0%	0%	0%	4%	26%	53%	17%	100%
KOREAN A LIT	SL	289	6.1	0%	0%	0%	2%	16%	58%	25%	100%
KURDISH A LIT	HL	-	-	-	-	-	-	-	-	-	-
KURDISH A LIT	SL	-	-	-	-	-	-	-	-	-	-
LAO A LIT	HL	-	-	-	-	-	-	-	-	-	-
LAO A LIT	SL	-	-	-	-	-	-	-	-	-	-
LATVIAN A LIT	HL	35	5.7	0%	0%	3%	6%	34%	29%	29%	100%
LATVIAN A LIT	SL	-	-	-	-	-	-	-	-	-	-
LIT AND PERF	SL	377	4.9	0%	1%	11%	23%	32%	24%	9%	100%
LITHUAN A LIT	HL	20	5.5	0%	0%	10%	0%	35%	40%	15%	100%
LITHUAN A LIT	SL	48	5.6	0%	0%	2%	10%	31%	40%	17%	100%
MACEDON A LIT	HL	38	7.0	0%	0%	0%	0%	0%	3%	97%	100%
MACEDON A LIT	SL	-	-	-	-	-	-	-	-	-	-
MALAY A LIT	HL	-	-	-	-	-	-	-	-	-	-
MALAY A LIT	SL	565	6.4	0%	0%	0%	1%	3%	51%	46%	100%
MARATHI A LIT	SL	-	-	-	-	-	-	-	-	-	-
MOD. GR A LAL	HL	35	6.1	0%	0%	0%	0%	17%	54%	29%	100%
MOD. GR A LAL	SL	73	6.0	0%	0%	0%	3%	19%	55%	23%	100%
MOD. GR A LIT	HL	224	5.0	0%	1%	8%	25%	29%	30%	6%	100%
MOD. GR A LIT	SL	224	4.8	0%	0%	11%	29%	32%	22%	6%	100%
MONGOLI A LIT	HL	-	-	-	-	-	-	-	-	-	-
MONGOLI A LIT	SL	10	6.1	0%	0%	0%	0%	20%	50%	30%	100%
NDEBELE A LIT	SL	-	-	-	-	-	-	-	-	-	-
NEPALI A LIT	HL	-	-	-	-	-	-	-	-	-	-
NEPALI A LIT	SL	17	5.8	0%	0%	0%	0%	24%	71%	6%	100%
NORWEGI A LAL	HL	42	5.6	0%	0%	5%	12%	19%	43%	21%	100%
NORWEGI A LAL	SL	39	5.3	0%	0%	5%	26%	21%	31%	18%	100%
NORWEGI A LIT	HL	194	5.6	0%	0%	3%	11%	30%	34%	21%	100%
NORWEGI A LIT	SL	134	5.5	0%	0%	5%	15%	25%	31%	23%	100%
PERSIAN A LIT	HL	-	-	-	-	-	-	-	-	-	-
PERSIAN A LIT	SL	32	6.8	0%	0%	0%	0%	9%	0%	91%	100%
POLISH A LIT	HL	149	5.4	0%	0%	2%	16%	30%	40%	12%	100%
POLISH A LIT	SL	561	5.1	0%	0%	4%	25%	32%	29%	9%	100%
PORTUGU A	HL	199	5.7	0%	0%	2%	10%	27%	44%	18%	100%
PORTUGU A	SL	87	5.6	0%	0%	0%	14%	24%	48%	14%	100%
	J_	O.	0.0	370	370	373	. 170	/0	10 /0	. 170	. 00 /0

					Percenta	ige of ca	ndidates	s awarde	ed grade	S	
Group 1	Level	Number of Candidates	Mean Grade	1	2	3	4	5	6	7	Total
PORTUGU A LIT	HL	69	5.2	0%	0%	0%	16%	49%	29%	6%	100%
PORTUGU A LIT	SL	73	4.9	0%	3%	3%	26%	45%	21%	3%	100%
PUNJABI A LIT	SL	-	-	-	-	-	-	-	-	-	-
ROMANIA A LIT	HL	30	6.0	0%	0%	0%	3%	27%	37%	33%	100%
ROMANIA A LIT	SL	22	5.8	0%	0%	0%	5%	27%	50%	18%	100%
RUSSIAN A LAL	HL	30	5.8	0%	0%	0%	7%	27%	43%	23%	100%
RUSSIAN A LAL	SL	-	-	-	-	-	-	-	-	-	-
RUSSIAN A LIT	HL	125	4.9	0%	0%	6%	27%	42%	21%	3%	100%
RUSSIAN A LIT	SL	233	4.9	0%	1%	10%	25%	34%	21%	8%	100%
SERBIAN A LIT	HL	37	5.9	0%	0%	0%	3%	22%	54%	22%	100%
SERBIAN A LIT	SL	54	5.9	0%	0%	4%	4%	19%	52%	22%	100%
SESOTHO A LIT	HL	26	6.2	0%	0%	0%	0%	8%	65%	27%	100%
SESOTHO A LIT	SL	39	6.2	0%	0%	0%	0%	13%	56%	31%	100%
SHONA A LIT	SL	-	-	-	-	-	-	-	-	-	-
SINHALE A LIT	SL	-	-	-	-	-	-	-	-	-	-
SLOVAK A LIT	HL	18	6.6	0%	0%	0%	0%	6%	33%	61%	100%
SLOVAK A LIT	SL	53	5.9	0%	0%	0%	6%	32%	28%	34%	100%
SLOVENE A LIT	HL	71	6.3	0%	0%	0%	0%	13%	46%	41%	100%
SLOVENE A LIT	SL	-	-	-	-	-	-	-	-	-	-
SPANISH A LAL	HL	956	5.1	0%	0%	3%	22%	43%	28%	4%	100%
SPANISH A LAL	SL	415	4.8	0%	1%	10%	30%	30%	22%	7%	100%
SPANISH A LIT	HL	4,623	4.7	0%	1%	8%	33%	39%	17%	2%	100%
SPANISH A LIT	SL	753	4.8	0%	0%	10%	30%	34%	20%	5%	100%
SWAHILI A LIT	HL	-	-	-	-	-	-	-	-	-	-
SWAHILI A LIT	SL	35	6.1	0%	3%	0%	3%	6%	51%	37%	100%
SWEDISH A LAL	HL	73	5.4	0%	0%	0%	12%	42%	36%	10%	100%
SWEDISH A LAL	SL	103	5.6	0%	0%	1%	8%	38%	42%	12%	100%
SWEDISH A LIT	HL	257	5.6	0%	0%	2%	11%	36%	30%	21%	100%
SWEDISH A LIT	SL	273	5.3	0%	0%	3%	18%	37%	32%	10%	100%
TAMIL A LIT	SL	- 24	-	- 00/	-	-	- 00/	-	-	-	4000/
THAI A LAL	HL	34	6.4	0% 0%	0%	0%	0%	9%	38%	53%	100%
THAI A LAL THAI A LIT	SL HL	97 12	6.5 4.1	0%	0% 17%	0% 8%	0% 33%	3% 33%	45% 8%	52% 0%	100% 100%
THAI A LIT	SL	34	4.1	0%	0%	9%	35%	32%	18%	6%	
TIBETAN A LIT	SL	34	4.0	0%	076	970	33%	32%	10%	0%	100%
TIGRINY A LIT	SL	-	-	-	-	-	-	-	-	-	-
TURKISH A LIT	HL	308	6.0	0%	0%	0%	3%	19%	49%	29%	100%
TURKISH A LIT	SL	224	5.8	0%	0%	0%	7%	30%	35%	28%	100%
UKRAINI A LIT	SL	-	-	-	-	-	-	-	-	-	-
URDU A LIT	HL	-	-	-	-	-	-	-	-	-	-
URDU A LIT	SL	13	5.6	0%	0%	0%	15%	23%	46%	15%	100%
VIETNAM A LIT	HL	55	6.1	0%	0%	0%	0%	2%	87%	11%	100%
VIETNAM A LIT	SL	87	6.1	0%	0%	0%	3%	11%	59%	26%	100%
WELSH A LIT	SL	-	-	-	-	-	-	-	-	-	-
ZULU A LIT	SL	-	-	-	-	-	-	-	-	-	-
Group 1 Total		92,953	5.0	0%	0%	4%	26%	39%	25%	6%	100%

					Percenta	ige of cai	ndidates	awarde	d grade	S	
Group 2	Level	Number of Candidates	Mean Grade	1	2	3	4	5	6	7	Total
ARABIC AB.	SL	197	4.7	0%	8%	14%	21%	25%	22%	11%	100%
ARABIC B	HL	585	5.8	0%	0%	2%	6%	22%	51%	19%	100%
ARABIC B	SL	287	5.7	0%	0%	3%	8%	23%	43%	22%	100%
CHINESE B	HL	842	6.3	0%	0%	1%	2%	11%	39%	47%	100%
CHINESE B	SL	2,020	6.1	0%	0%	1%	6%	17%	31%	45%	100%
CLASS.GREEK	HL	11	6.3	0%	0%	0%	0%	9%	55%	36%	100%
CLASS.GREEK	SL	18	6.1	0%	0%	0%	17%	17%	11%	56%	100%
DANISH B	HL	135	5.6	0%	1%	6%	12%	17%	42%	21%	100%
DANISH B	SL	37	5.4	3%	0%	0%	16%	35%	30%	16%	100%
DUTCH B	HL	106	5.9	0%	0%	1%	4%	30%	35%	30%	100%
DUTCH B	SL	114	5.3	0%	0%	4%	18%	33%	31%	14%	100%
ENGLISH AB.	SL	152	5.5	0%	0%	3%	14%	32%	33%	18%	100%
ENGLISH B	HL	11,666	5.7	0%	0%	1%	6%	26%	55%	11%	100%
ENGLISH B	SL	2,192	5.9	0%	0%	1%	5%	23%	50%	22%	100%
FINNISH B	HL	22	6.5	0%	0%	0%	0%	9%	32%	59%	100%
FINNISH B	SL	35	6.6	0%	0%	0%	3%	3%	29%	66%	100%
FRENCH AB.	SL	2,816	5.0	0%	3%	12%	19%	26%	26%	15%	100%
FRENCH B	HL	3,400	5.3	0%	2%	8%	16%	24%	34%	17%	100%
FRENCH B	SL	11,387	4.9	0%	1%	10%	23%	33%	26%	7%	100%
GERMAN AB.	SL	844	5.0	0%	1%	11%	25%	26%	26%	10%	100%
GERMAN B	HL	1,130	5.8	0%	0%	3%	8%	23%	37%	30%	100%
GERMAN B	SL	1,618	5.2	0%	1%	6%	19%	32%	29%	13%	100%
HEBREW B	SL	36	5.7	0%	0%	0%	14%	28%	31%	28%	100%
HINDI B	HL	458	5.4	0%	0%	2%	10%	40%	45%	4%	100%
HINDI B	SL	702	5.8	0%	0%	0%	5%	22%	60%	13%	100%
INDONESIAN B	HL	124	6.3	0%	0%	0%	0%	8%	59%	33%	100%
INDONESIAN B	SL	56	6.1	0%	0%	0%	0%	16%	55%	29%	100%
ITALIAN AB.	SL	700	5.0	0%	2%	13%	23%	21%	27%	14%	100%
ITALIAN B	HL	183	6.1	0%	1%	6%	7%	8%	28%	50%	100%
ITALIAN B	SL	346	4.6	0%	1%	23%	29%	22%	13%	12%	100%
JAPANESE AB.	SL	392	5.0	0%	4%	14%	20%	21%	28%	14%	100%
JAPANESE B	HL	95	6.1	0%	0%	1%	6%	18%	31%	44%	100%
JAPANESE B	SL	444	5.0	0%	0%	8%	27%	32%	22%	11%	100%
KOREAN B	HL	70	5.7	0%	0%	4%	13%	20%	34%	29%	100%
	SL	42	5.3	0%	2%	2%	12%	33%	43%	7%	100%
LATIN LATIN	HL SL	290 888	5.2 4.6	1% 0%	6% 4%	12% 14%	15%	20%	14%	33% 9%	100%
MALAY AB.	SL	20	6.3	0%		0%	30%	25%	17% 45%	45%	100%
MANDARIN AB.	SL	1,041	5.3	0%	0% 2%	10%	5% 16%	5% 19%	25%	27%	100% 100%
NORWEGIAN B	HL	77	6.0	0%	0%	3%	9%	19%	23%	45%	100%
NORWEGIAN B	SL	57	5.3	0%	0%	7%	16%	30%	33%	14%	100%
PORTUGUESE	HL	69	6.1	0%	0%	0%	1%	9%	68%	22%	100%
PORTUGUESE	SL	60	5.9	0%	0%	0%	5%	22%	55%	18%	100%
RUSSIAN AB.	SL	64	5.9 5.9	0%	0%	3%	13%	14%	28%	42%	100%
RUSSIAN B	HL	81	6.6	0%	0%	0%	0%	9%	26%	65%	100%
RUSSIAN B	SL	99	6.3	0%	0%	0%	1%	13%	40%	45%	100%
SPANISH AB.	SL	5,153	5.1	0%	2%	8%	22%	29%	28%	12%	100%
SPANISH B	HL	5,655	5.4	0%	1%	5%	16%	27%	32%	19%	100%
SPANISH B	SL	17,799	5.1	0%	1%	7%	22%	34%	29%	7%	100%
SWAHILI AB.	SL	39	5.6	0%	0%	5%	10%	21%	44%	21%	100%
SWEDISH B	HL	121	5.8	0%	0%	2%	12%	21%	35%	30%	100%
SWEDISH B	SL	134	5.3	0%	0%	7%	16%	28%	39%	9%	100%
Group 2 Total		74909	5.3	0%	1%	6%	17%	28%	34%	14%	100%
- Company of the Control of the Cont		000	0.0	- 70	- 70	J 70	17.70		0.70	/ 0	. 00 /0

					Percenta	ge of ca	ndidates	awarde	d grade	S	
Group 3	Level	Number of Candidates	Mean Grade	1	2	3	4	5	6	7	Total
BUS.& MAN.	HL	6,961	4.7	0%	3%	12%	27%	34%	19%	4%	100%
BUS.& MAN.	SL	5,223	4.8	0%	3%	12%	21%	31%	25%	7%	100%
ECONOMICS	HL	12,046	5.2	0%	2%	8%	17%	29%	31%	13%	100%
ECONOMICS	SL	8,099	4.7	1%	6%	15%	20%	28%	21%	10%	100%
ENV. AND SOC.	SL	9,520	4.2	0%	9%	21%	28%	27%	11%	4%	100%
GEOGRAPHY	HL	4,228	5.2	0%	1%	5%	19%	31%	29%	15%	100%
GEOGRAPHY	SL	3,048	4.7	0%	6%	13%	25%	26%	21%	9%	100%
HISTORY	HL	37,902	4.3	0%	5%	15%	37%	31%	10%	2%	100%
HISTORY	SL	6,774	4.6	0%	3%	11%	30%	38%	15%	2%	100%
ITGS	HL	1,560	4.3	1%	3%	16%	39%	30%	10%	1%	100%
ITGS	SL	1,734	4.3	0%	4%	19%	34%	27%	13%	2%	100%
PHILOSOPHY	HL	1,681	4.8	0%	1%	10%	31%	33%	19%	6%	100%
PHILOSOPHY	SL	2,055	4.7	0%	2%	12%	33%	27%	20%	6%	100%
PSYCHOLOGY	HL	7,711	4.7	0%	5%	12%	24%	36%	20%	4%	100%
PSYCHOLOGY	SL	8,561	4.4	1%	10%	14%	24%	31%	16%	5%	100%
SOC.CUL.ANTH.	HL	363	4.9	1%	4%	9%	22%	32%	22%	10%	100%
SOC.CUL.ANTH.	SL	1,849	4.8	0%	3%	8%	24%	38%	22%	4%	100%
WORLD RELIG.	SL	604	4.7	0%	1%	15%	26%	36%	16%	5%	100%
Group 3 Total		119,919	4.6	0%	5%	13%	29%	31%	17%	5%	100%

					Percenta	ge of ca	ndidates	awarde	d grade	S	
Group 4	Level	Number of Candidates	Mean Grade	1	2	3	4	5	6	7	Total
BIOLOGY	HL	26,403	4.3	1%	9%	19%	25%	25%	16%	5%	100%
BIOLOGY	SL	16,898	4.3	1%	10%	21%	25%	24%	16%	5%	100%
CHEMISTRY	HL	14,187	4.5	1%	8%	17%	21%	24%	18%	10%	100%
CHEMISTRY	SL	13,340	4.0	2%	16%	21%	23%	18%	13%	6%	100%
COMPUTER SC.	HL	756	4.5	1%	8%	17%	24%	23%	18%	9%	100%
COMPUTER SC.	SL	912	4.2	3%	11%	23%	18%	24%	15%	7%	100%
DESIGN TECH.	HL	812	4.5	0%	2%	16%	36%	30%	14%	2%	100%
DESIGN TECH.	SL	699	3.7	1%	12%	34%	27%	19%	6%	1%	100%
PHYSICS	HL	10,001	4.7	0%	7%	17%	22%	24%	17%	13%	100%
PHYSICS	SL	11,456	4.2	1%	12%	26%	22%	20%	12%	8%	100%
SPORTS EX SCI	SL	864	4.4	1%	7%	19%	25%	28%	16%	5%	100%
Group 4 Total		96,328	4.3	1%	10%	20%	23%	23%	15%	7%	100%

				F	Percenta	ge of ca	ndidates	awarde	d grades	S	
Group 5	Level	Number of Candidates	Mean Grade	1	2	3	4	5	6	7	Total
FURTH. MATHS	HL	149	4.7	1%	11%	16%	20%	15%	19%	18%	100%
MATH.STUDIES	SL	29,235	4.5	1%	8%	13%	25%	27%	17%	7%	100%
MATHEMATICS	HL	11,784	4.4	1%	9%	18%	25%	24%	15%	9%	100%
MATHEMATICS	SL	38,926	4.5	1%	9%	17%	21%	23%	21%	8%	100%
Group 5 Total		80,094	4.5	1%	9%	16%	23%	25%	19%	8%	100%

				F	Percenta	ge of ca	ndidates	awarde	d grade	S	
Group 6	Level	Number of Candidates	Mean Grade	1	2	3	4	5	6	7	Total
DANCE	HL	228	5.6	0%	0%	1%	13%	30%	39%	16%	100%
DANCE	SL	174	4.8	0%	2%	17%	18%	34%	20%	9%	100%
FILM	HL	1,516	4.7	0%	3%	13%	25%	36%	17%	5%	100%
FILM	SL	862	4.2	0%	6%	17%	38%	28%	9%	2%	100%
MUSIC	HL	1,243	4.4	0%	2%	20%	31%	33%	11%	2%	100%
MUSIC	SL	2,009	4.2	0%	2%	24%	38%	26%	10%	1%	100%
THEATRE	HL	2,248	4.8	0%	2%	13%	29%	27%	21%	9%	100%
THEATRE	SL	1,053	4.8	0%	0%	7%	31%	40%	15%	7%	100%
VISUAL ARTS	HL	8,319	4.9	0%	2%	11%	27%	28%	25%	7%	100%
VISUAL ARTS	SL	4,613	4.5	0%	3%	16%	35%	25%	17%	4%	100%
Group 6 Total		22,265	4.7	0%	2%	14%	30%	28%	19%	6%	100%

				F	Percenta	ge of ca	ndidates	awarde	d grade	S	
Pilot Subjects	Level	Number of Candidates	Mean Grade	1	2	3	4	5	6	7	Total
GLOB. POL	HL	124	5.3	0%	0%	0%	23%	37%	29%	10%	100%
GLOB. POL	SL	49	5.0	0%	2%	4%	27%	41%	14%	12%	100%
Pilot Subject Total		173	5.2	0%	1%	1%	24%	38%	25%	11%	100%

					Percentage of candidates awarded grades						
School-Based Subjects	Level	Number of Candidates	Mean Grade	1	2	3	4	5	6	7	Total
ART HISTORY	SL	149	4.2	1%	7%	26%	28%	18%	13%	7%	100%
ASTRONOMY	SL	-	-	-	-	-	-	-	-	-	-
BEG. HINDI	SL	20	5.7	0%	0%	0%	15%	25%	35%	25%	100%
BEG.NYNORSK	SL	12	6.2	0%	0%	0%	0%	17%	50%	33%	100%
BRAZ.SOC.STU	SL	124	4.8	0%	2%	14%	31%	23%	21%	10%	100%
CHILE & PAC.	SL	16	4.9	0%	0%	0%	31%	44%	25%	0%	100%
CL.GK.ROM.ST.	SL	17	5.5	0%	0%	0%	18%	29%	41%	12%	100%
HUMAN RIGHTS	SL	-	-	-	-	-	-	-	-	-	-
MARINE SCI.	SL	40	5.7	0%	3%	10%	13%	13%	15%	48%	100%
PEACE&CON.ST	SL	96	5.4	0%	1%	3%	13%	35%	35%	13%	100%
POLITICAL TH.	SL	57	5.9	0%	0%	2%	11%	16%	37%	35%	100%
SCI.TECH.SOC.	SL	19	5.5	0%	0%	0%	0%	58%	37%	5%	100%
TURK 20TH CEN	SL	282	5.5	0%	1%	1%	12%	30%	39%	17%	100%
WLD ART CULT	SL	39	6.1	0%	0%	3%	0%	21%	44%	33%	100%
WLD. POLITICS	SL	30	5.3	0%	0%	3%	20%	33%	33%	10%	100%
SBS Total		905	5.2	0%	2%	8%	17%	26%	30%	17%	100%
ALL SUBJECTS TOTAL		487,546	4.7	0%	5%	12%	24%	29%	21%	7%	100%

^{*} Figures for subject level combinations with a candidature of less than ten are not detailed, but are included in the group level and overall totals

