

# The IB Diploma Programme statistical bulletin



May 2010 examination session

#### The IB Diploma Programme statistical bulletin, May 2010 examination session

#### Published in November 2010

International Baccalaureate
Peterson House, Malthouse Avenue, Cardiff Gate
Cardiff, Wales CF23 8GL
United Kingdom
Phone: + 44 29 2954 7777

Fax: + 44 29 2054 7778 Website: www.ibo.org

© International Baccalaureate Organization 2010

Statistical queries should be directed to the Management Information Coordinator:

Phone: +44 29 2054 7657 Fax: +44 29 2054 7778 Email: statistics@ibo.org



### **Contents**

Table	es and graphs	Page
Index	: key to abbreviations	4
PART	A: general school statistics	5–7
1	Number of schools following the Diploma Programme 2006–2010	5
2	Number and percentage of schools following the Diploma Programme by working language 2006–2010	6
3	Number and percentage of schools following the Diploma Programme by IB region 2006–2010	7
PART	B: registration statistics	8–27
4	Number of schools registering candidates May 2006–May 2010	8
5	Number of May session schools registering candidates May 2006–May 2010	8
6	Number of schools registering candidates by working language May 2006–May 2010	9
7	Number and percentage of schools registering candidates by IB region May 2006–May 2010	10
8	Number of candidates registered by category May 2006–May 2010	11
9	Number of candidates registered by gender May 2006–May 2010	13
10	Number of candidates registered by IB region May 2006–May 2010	14
11	Number of candidates registered by category, gender and IB region May 2010	15
12	Summary of Diploma Programme examination entries: schools with registered candidates May 1975–May 2010	16
13	Number of schools that registered a particular number of candidates May 2006 –May 2010	18
14	Subject registration summary May 2010	19
15	Subject group registrations May 2006–May 2010	19
16	Additional Diploma Programme requirements: extended essay and theory of knowledge May 2010	20
17	Subject registration summary: extended essay by subject group May 2010	20
18	Subject registration summary: theory of knowledge by language May 2010	21
19	Nationalities of candidates registered May 2010	22
20	Number of countries represented by examination session May 2006–May 2010	25
21	Number of candidates registered by country May 2010	26



PAR1	ΓC: results statistics	28–42
22	Analysis of examination results by subject and level May 2010	28
23	Diploma and retake candidates (D+R): distribution of points totals May 2010	36
24	Retake candidates only (R): distribution of points totals May 2010	37
25	Diploma score distribution: diploma and retake candidates (D+R) and retake candidates only (R) May 2010	38
26	Extended essay results May 2010	39
27	Theory of knowledge results May 2010	40
28	Distribution of additional points May 2006–May 2010	41
29	Mean points score worldwide May 2006–May 2010	42
30	Mean grade worldwide May 2006–May 2010	42
31	Pass rate worldwide May 2006–May 2010	43
32	Number of diplomas and bilingual diplomas awarded May 2006–May 2010	43
33	Number of diplomas awarded by IB region May 2010	43
34	Number of candidates scoring 45 points May 1999-May 2010	43



#### Index: key to abbreviations

#### **Categories of registration**

Diploma Programme candidates must register in one of four categories. These are identified by one of the following letters.

- **Diploma:** candidates intending to complete the requirements for the award of an IB diploma.
- **Retake:** previous IB diploma candidates who are seeking to improve their results. The highest grade obtained for a subject will contribute towards the IB diploma.
- **C Certificate**: candidates taking one or more subjects who are not seeking the award of the IB diploma.
- A **Anticipated:** candidates intending to complete the requirements for one or two standard level subjects (excluding languages *ab initio* and pilot subjects) at the end of their first year of the Diploma Programme. They must complete all remaining IB diploma requirements in the corresponding examination session in the following year.

#### **IB** regions

Schools that are authorized to offer the IB Diploma Programme are grouped by geographical region. The abbreviations used in the tables are the codes describing the following geographical regions:

IBAEM IB Africa, Europe and the Middle East

IBAP IB Asia-Pacific

IBA IB Latin America, North America and the Caribbean

#### Other abbreviations

HL Higher level
SL Standard level
EE Extended essay
TOK Theory of knowledge

PS Pilot subjects

SBS School-based syllabuses



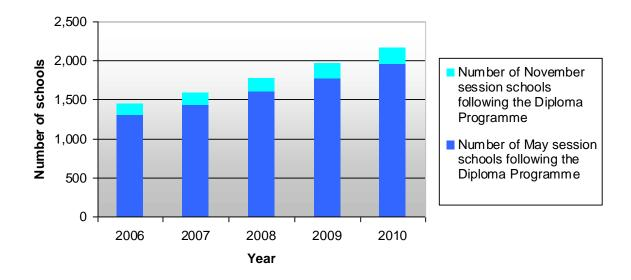
### **PART A: general school statistics**

#### 1 Number of schools following the Diploma Programme 2006–2010

Number of schools following the Diploma Programme*	2006	2007	2008	2009	2010
May session schools	1,298	1,428	1,601	1,776	1,957
November session schools	143	160	169	193	198
Total	1,441	1,588	1,770	1,969	2,155

<sup>\*</sup>as of 31 May each year

Graph 1.1 Number of schools following the Diploma Programme 2006–2010



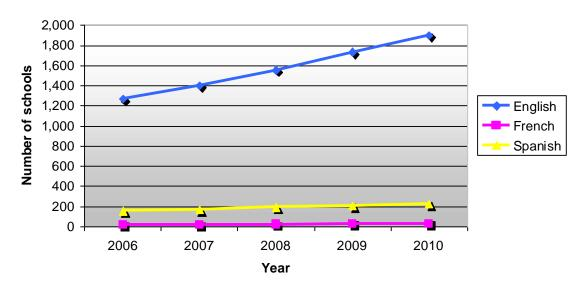


#### 2 Number and percentage of schools following the Diploma Programme by working language 2006–2010

Number of schools following the Diploma Programme by working language*	2006	2007	2008	2009	2010
English	1,269	1,403	1,556	1,733	1,902
French	18	19	21	28	27
Spanish	154	166	193	208	226
Total	1,441	1,588	1,770	1969	2,155

<sup>\*</sup>as of 31 May each year

Graph 2.1 Number of schools following the Diploma Programme by working language 2006–2010



Percentage of schools following the Diploma Programme by working language*	2006	2007	2008	2009	2010
English	88.06%	88.35%	87.91%	88.01%	88.26%
French	1.25%	1.20%	1.19%	1.42%	1.25%
Spanish	10.69%	10.45%	10.90%	10.57%	10.49%

<sup>\*</sup>as of 31 May each year

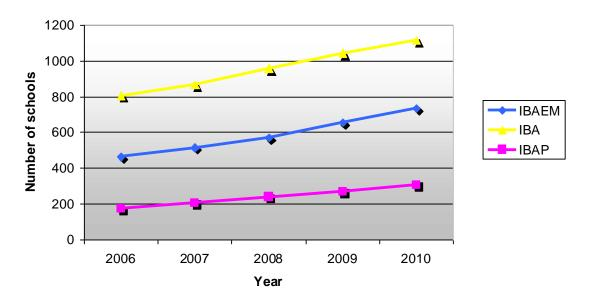


# Number and percentage of schools following the Diploma Programme by IB region 2006–2010

Number of schools following the Diploma Programme by IB region*	2006	2007	2008	2009	2010
IBAEM	463	515	571	656	733
IBAP	172	206	240	270	307
IBA	806	867	959	1,043	1115
Total	1,441	1,588	1,770	1,969	2,155

<sup>\*</sup>as of 31 May each year

Graph 3.1 Number of schools following the Diploma Programme by IB region 2006–2010



Percentage of schools following the Diploma Programme by IB region*	2006	2007	2008	2009	2010
IBAEM	32.13%	32.43%	32.26%	33.32%	34.01%
IBAP	11.94%	12.97%	13.56%	13.71%	14.25%
IBA	55.93%	54.59%	54.18%	52.97%	51.28%

<sup>\*</sup>as of 31 May each year

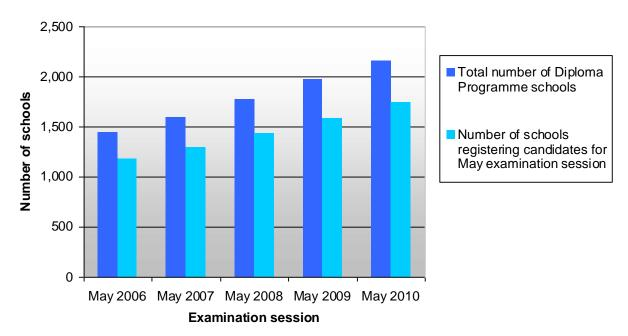


### **PART B: registration statistics**

#### 4 Number of schools registering candidates May 2006–May 2010

Number of schools registering candidates	May 2006	May 2007	May 2008	May 2009	May 2010
	1,178	1,289	1,432	1,582	1,740
Percentage of total number of schools	81.75%	81.17%	80.90%	80.35%	80.74%

Graph 4.1 Number of schools registering candidates May 2006–May 2010



# 5 Number of May session schools registering candidates May 2006–May 2010

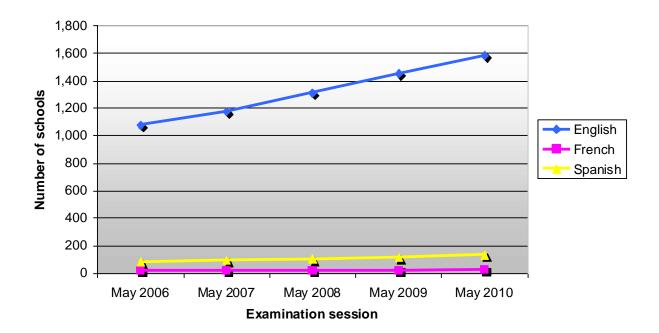
Number of May session schools registering candidates	May 2006	May 2007	May 2008	May 2009	May 2010
	1,123	1,239	1,373	1,519	1,677
Total number of May session schools	1,298	1,428	1,601	1,776	1,957
Percentage of all May session schools	86.52%	86.76%	85.76%	85.53%	85.69%



# Number of schools registering candidates by working language May 2006–May 2010

Number of schools registering candidates by working language	May 2006	May 2007	May 2008	May 2009	May 2010
English	1,078	1,177	1,311	1,448	1,585
French	17	18	18	19	22
Spanish	83	94	103	115	133
Total	1,178	1,289	1,432	1,582	1,740

Graph 6.1 Number of schools registering candidates by working language May 2006–May 2010



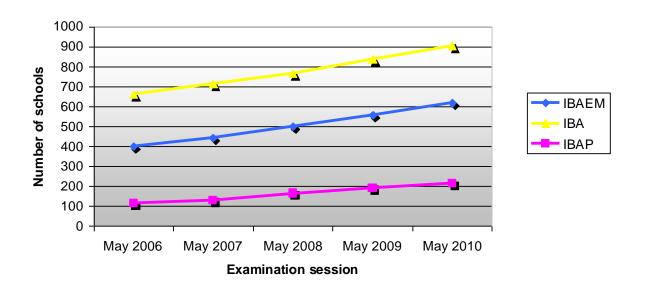


# 7 Number and percentage of schools registering candidates by IB region May 2006–May 2010

Number of schools registering candidates by IB region	May 2006	May 2007	May 2008	May 2009	May 2010
IBAEM	401	443	500	558	618
IBAP	114	131	165	193	215
IBA	663	715	767	839	907
Total	1,178	1,289	1,432	1,590	1,740

<sup>\*</sup>includes both May and November session schools

Graph 7.1 Number of schools registering candidates by IB region May 2006–May 2010



Percentage of schools registering candidates by IB region	May 2006	May 2007	May 2008	May 2009	May 2010
IBAEM	34.04%	34.37%	34.92%	35.09%	35.52%
IBAP	9.68%	10.16%	11.52%	12.14%	12.36%
IBA	56.28%	55.47%	53.56%	52.77%	52.13%

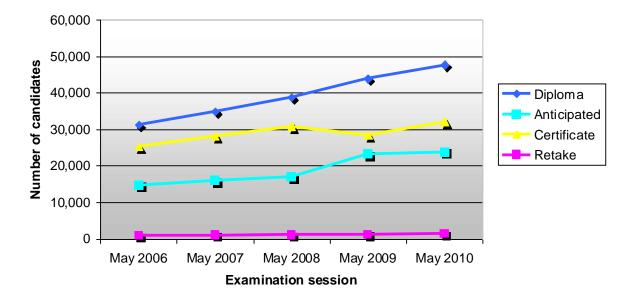


### 8 Number of candidates registered by category May 2006–May 2010

Number of candidates registered by category	May 2006	May 2007	May 2008	May 2009	May 2010
Diploma	31,249	34,912	38,842	43,881	47,723
Retake	877	991	1,072	1,249	1,326
Certificate	25,272	28,119	30,821	33,650	32,090*
Anticipated	14,772	15,912	17,039	17,995	23,860*
Total	72,170	79,934	87,777	96,775	104,999

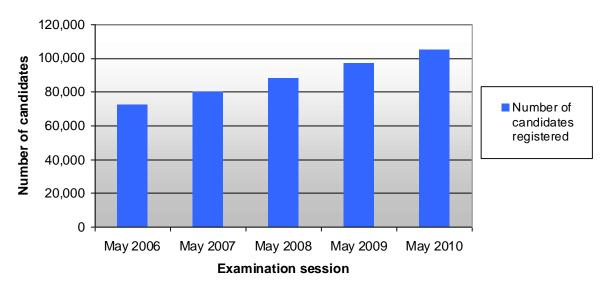
<sup>\*</sup> Please note: Anticipated candidates are allowed to change their category to certificate and this will affect these figures.

Graph 8.1 Number of candidates registered by category May 2006–May 2010





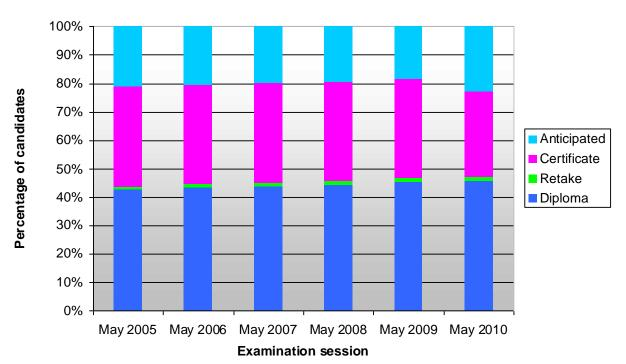
Graph 8.2 Number of candidates registered May 2006–May 2010



Percentage of candidates registered by category	May 2006	May 2007	May 2008	May 2009	May 2010	
Diploma	43.30%	43.68%	44.25%	45.34%	45.45%	
Retake	1.22%	1.24%	1.22%	1.29%	1.26%	
Certificate	35.02%	35.18%	35.11%	34.77%	30.56%*	
Anticipated	20.47%	19.91%	19.42%	18.59%	22.73%*	

<sup>\*</sup> Please note: Anticipated candidates are allowed to change their category to certificate and this will affect these figures.

Graph 8.3 Percentages of candidates registered May 2006–May 2010

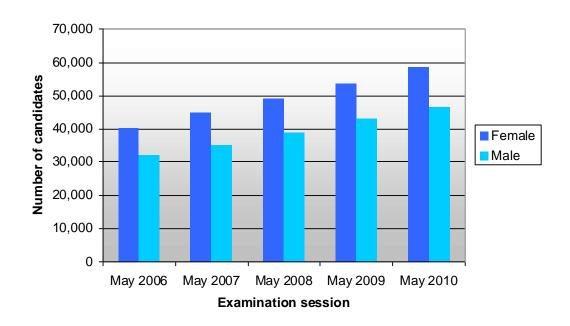




### 9 Number of candidates registered by gender May 2006-May 2010

Number of candidates registered by gender	May 2006	May 2007	May 2008	May 2009	May 2010	
Female	40,285	44,833	49,002	53,706	58,494	
Male	31,885	35,101	38,775	43,070	46,505	
Total	72,170	79,934	87,777	96,776	104,999	

Graph 9.1 Number of candidates registered by gender May 2005–May 2009



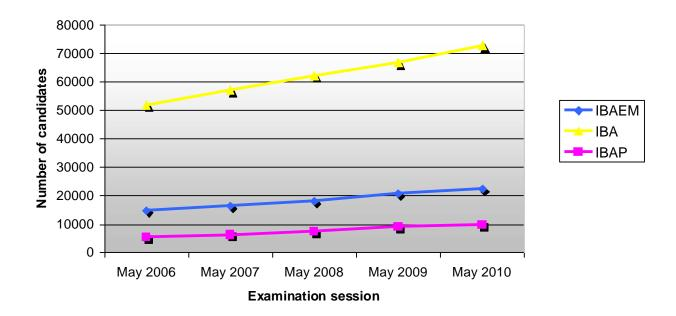
Percentage of candidates registered by gender	May 2006	May 2007	May 2008	May 2009	May 2010
Female	55.82%	56.09%	55.83%	55.50%	55.71%
Male	44.18%	43.91%	44.17%	44.50%	44.29%



### 10 Number of candidates registered by IB region May 2006–May 2010

Number of candidates registered by IB region	May 2006	May 2007	May 2008	May 2009	May 2010	
IBAEM	14,884	16,533	18,214	20,852	22,435	
IBAP	5,382	6,240	7,357	9,130	9,783	
IBA	51,904	57,161	62,206	66,794	72,781	
Total	72,170	79,934	87,777	96,776	104,999	

Graph 10.1 Number of candidates registered by IB region May 2006–May 2010



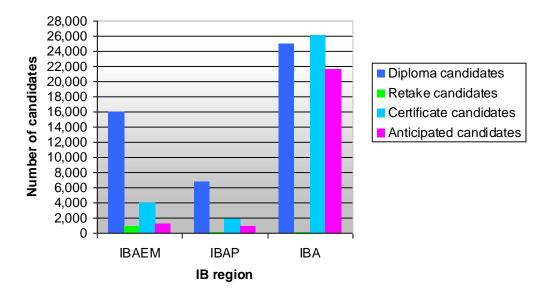
Percentage of candidates registered by IB region	May 2006	May 2007	May 2008	May 2009	May 2010	
IBAEM	20.62%	20.68%	20.75%	21.55%	21.37%	
IBAP	7.46%	7.81%	8.38%	9.43%	9.32%	
IBA	71.92%	71.51%	70.87%	69.02%	69.32%	



# 11 Number of candidates registered by category, gender and IB region May 2010

IB		Number of candid	lates registered	Total number of	Regional
region	Category	Number of female candidates Number of male candidates		candidates registered	Category Percentage
	Diploma	8,700	7,340	16,040	71.50%
	Retake	463	523	986	4.39%
IBAEM	Certificate	2,011	2,053	4,064	18.11%
	Anticipated	678	667	1,345	6.00%
		52.83%	47.17%	22,435	
	Diploma	3,376	3,396	6,772	69.22%
IBAP	Retake	47	113	160	1.64%
IDAF	Certificate	946	1,027	1,973	20.17%
	Anticipated	418	460	878	8.97%
		48.93%	51.07%	9,783	
	Diploma	14,491	10,420	24,911	34.23%
ID A	Retake	90	90	180	0.25%
IBA	Certificate	14,842	11,211	26,053	35.80%
	Anticipated	12,432	9,205	21,637	29.73%
	<u> </u>	57.51%	42.49%	72,781	
Total		58,494	46,505	104,999	

Graph 11.1 Number of candidates registered by category and IB region May 2010



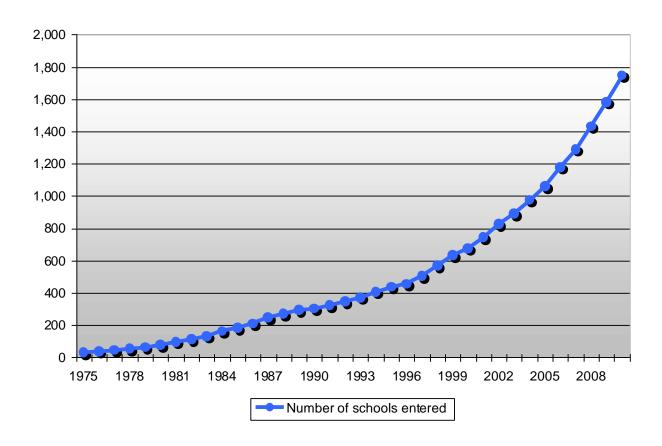


# 12 Summary of Diploma Programme examination entries: schools with registered candidates May 1975–May 2010

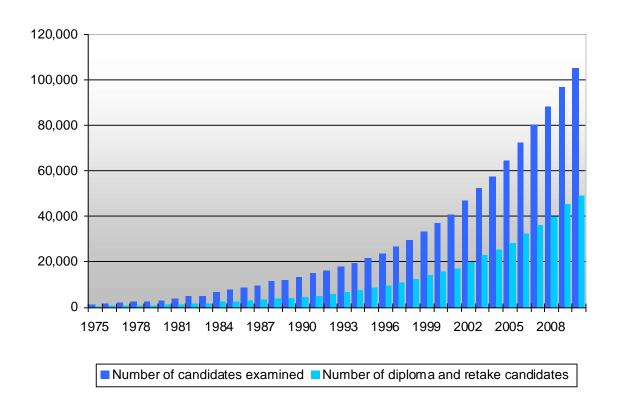
Year	Number of schools entered	Percentage of increase	Number of candidates examined	Percentage of increase	Average number of candidates per school	Number of diploma and retake candidates	Average number of diploma and retake candidates per school
1975	30	30%	1,217	19%	40.6	377	12.6
1976	37	23%	1,600	31%	43.2	567	15.3
1977	44	19%	1,966	23%	44.7	644	14.6
1978	52	18%	2,222	13%	42.7	680	13.1
1979	61	17%	2,479	12%	40.6	835	13.7
1980	76	25%	2,845	15%	37.4	1,005	13.2
1981	96	26%	3,719	31%	38.7	1,244	13.0
1982	111	16%	4,644	25%	41.8	1,505	13.6
1983	131	18%	5,021	8%	38.3	1,603	12.2
1984	163	24%	6,385	27%	39.2	2,183	13.4
1985	180	10%	7,606	19%	42.3	2,440	13.6
1986	209	16%	8,389	10%	40.1	2,679	12.8
1987	246	18%	9,387	12%	38.2	2,942	12.0
1988	270	10%	11,233	20%	41.6	3,564	13.2
1989	291	8%	11,946	6%	41.1	3,904	13.4
1990	301	3%	13,321	12%	44.3	4,287	14.2
1991	322	7%	14,749	11%	45.8	4,811	14.9
1992	346	7%	16,078	9%	46.5	5,693	16.5
1993	370	7%	17,552	9%	47.4	6,432	17.4
1994	405	9%	19,509	11%	48.2	7,331	18.1
1995	437	8%	21,361	9%	48.9	8,403	19.2
1996	455	4%	23,448	10%	51.5	9,396	20.7
1997	502	10%	26,570	13%	52.9	10,868	21.6
1998	568	13%	29,505	11%	51.9	12,476	22.0
1999	631	11%	33,143	12%	52.5	14,001	22.2
2000	678	7%	36,758	11%	54.2	15,592	23.0
2001	743	10%	40,579	10%	54.6	16,880	22.7
2002	825	11%	46,659	15%	56.6	19,796	24.0
2003	890	8%	52,110	12%	58.6	22,662	25.5
2004	974	9%	57,230	10%	58.8	25,111	25.8
2005	1,059	9%	64,081	12%	60.5	27,971	26.4
2006	1,178	11%	72,170	13%	61.3	32,126	27.3
2007	1,289	9%	79,934	11%	62.0	35,903	30.2
2008	1,432	11%	87,777	10%	61.3	39,914	30.4
2009	1,582	10%	96,776	10%	61.2	45,130	31.3
2010	1,740	10%	104,999	8%	60.3	49,049	28.2



Graph 12.1 Summary of Diploma Programme examination entries: schools with candidates registered May 1975–May 2010



Graph 12.2 Summary of Diploma Programme examination entries: total number of candidates registered; number of diploma and retake candidates registered May 1975–May 2010

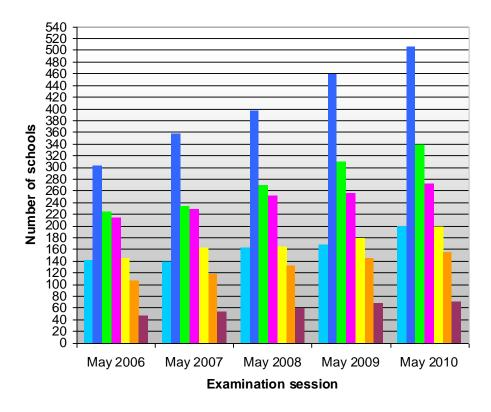


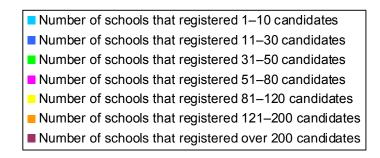


### Number of schools that registered a particular number of candidates May 2006–May 2010

Number of schools that registered a particular number of candidates	May 2006	May 2007	May 2008	May 2009	May 2010
1–10 candidates	142	138	162	167	200
11–30 candidates	302	357	397	459	506
31–50 candidates	224	233	268	309	338
51–80 candidates	213	229	251	256	272
81–120 candidates	145	162	164	179	198
121–200 candidates	106	117	131	145	155
0ver 200 candidates	46	53	59	67	71
Total	1,178	1,289	1,432	1582	1740

Graph 13.1 Number of schools that registered a particular number of candidates May 2006–May 2010







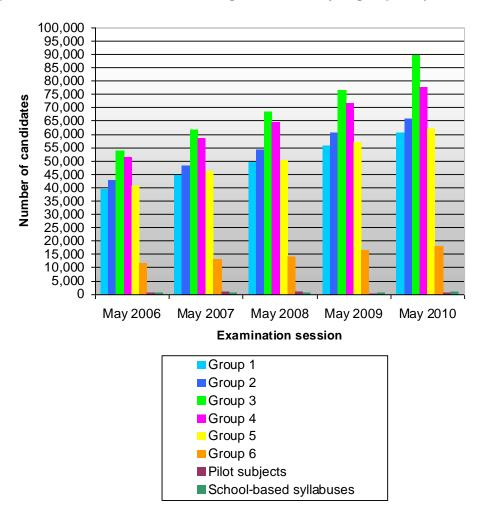
#### 14 Subject registration summary May 2010

Cubicat				Number of subjects					
Subject group	English	French	Spanish	German*	Portuguese*	Total	Higher level	Standard level	Total
Group 1	_	_	_	_	_	60,723	46	69	115
Group 2	_	_	-	_	_	65,777	34	46	80
Group 3	84,584	757	4,039	140	0	89,523	9	10	19
Group 4	73,348	708	3,453	143	0	77,656	4	5	9
Group 5	58,284	594	3,150	0	0	62,033	2	4	6
Group 6	16,781	41	946	0	0	17,774	4	4	8
PS	536	0	0	0	0	536	1	4	5
SBS	676	0	22	0	120	818	0	15	15
Totals	234,209	2,100	11,610	283	120	374,840	100	157	257

<sup>\*</sup>Subject registration in German is only allowed for History and Biology, and in Portuguese for SBS.

#### 15 Subject group registrations May 2006–May 2010

Graph 15.1 Number of candidates registered for subject groups May 2006–May 2010





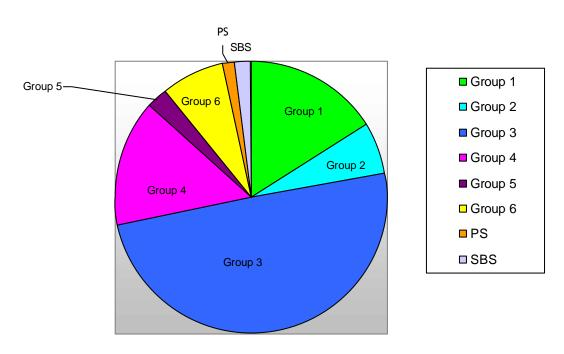
# 16 Additional Diploma Programme requirements: extended essay and theory of knowledge May 2006–2010

Number of candidates registered for extended essay and theory of knowledge	May 2006	May 2007	May 2008	May 2009	May 2010
Extended essay	32,068	35,828	39,827	45,403	49,621
Theory of knowledge	31,576	35,227	39,240	44,204	48,298

# 17 Subject registration summary: extended essay by subject group May 2010

Number of EE candidates registered for	Group 1	Group 2	Group 3	Group 4	Group 5	Group 6	PS	SBS	Total
a particular subject group	8,039	2,967	24,592	7,392	1,294	3,745	655	937	49,621
Percentage of EE candidates registered for a particular subject group	16.20%	5.98%	49.56%	14.90%	2.61%	7.55%	1.32%	1.89%	100.00%

Graph 17.1 Subject registration summary: extended essay by subject group May 2010

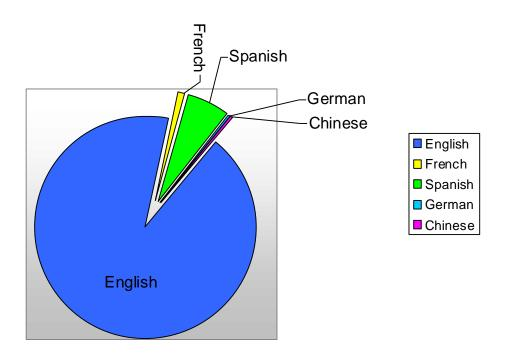




# 18 Subject registration summary: theory of knowledge by language May 2010

Theory of knowledge registration by language	English	French	Spanish	German	Chinese	Total
Number of candidates registered	44,607	537	2,946	12	196	48,298
Percentage of candidates registered	92.36%	1.11%	6.10%	0.02%	0.41%	100.00%

Graph 18.1 Subject registration summary: theory of knowledge by language May 2010





### 19 Nationalities of candidates registered May 2010

Country name	Number of candidates	Country name	Number of candidates
AFGHANISTAN	107	CROATIA	82
ALBANIA	45	CUBA	59
ALGERIA	18	CYPRUS	47
AMERICAN SAMOA	2	CZECH REPUBLIC	138
ANDORRA	1	DENMARK	328
ANGOLA	13	DJIBOUTI	1
ANTIGUA AND BARBUDA	1	DOMINICA	4
ARGENTINA	222	DOMINICAN REPUBLIC	46
ARMENIA	20	ECUADOR	536
ARUBA	1	EGYPT	254
AUSTRALIA	537	EL SALVADOR	145
AUSTRIA	248	ERITREA	18
AZERBAIJAN	14	ESTONIA	41
BAHAMAS	24	ETHIOPIA	141
BAHRAIN	204	FALKLAND ISLANDS (MALVINAS)	1
BANGLADESH	117	FAROE ISLANDS	1
BARBADOS	8	FIJI	10
BELARUS	24	FINLAND	505
BELGIUM	217	FRANCE	613
BELIZE	5	GABON	2
BENIN	2	GAMBIA	8
BERMUDA	89	GEORGIA	14
BHUTAN	10	GERMANY (7)	1,726
BOLIVIA	92	GHANA	153
BOSNIA AND HERZEGOVINA	143	GREECE	580
BOTSWANA	13	GREENLAND	4
BRAZIL	472	GRENADA	1
BRITISH INDIAN OCEAN TERRITORY	4	GUAM	2
BRUNEI DARUSSALAM	17	GUATEMALA	41
BULGARIA	89	GUINEA	8
BURKINA FASO	5	GUINEA-BISSAU	2
BURUNDI	13	GUYANA	7
CAMBODIA	24	HAITI	38
CAMEROON	15	HONDURAS	130
CANADA (2)	8,971	HONG KONG	358
CAPE VERDE	2	HUNGARY	92
CAYMAN ISLANDS	2	ICELAND	34
CHILE	293	INDIA (6)	2,315
CHINA (10)	1,360	INDONESIA	509
COLOMBIA	950	IRAN, ISLAMIC REPUBLIC OF	108
CONGO	5	IRAQ	48
CONGO, THE DEMOCRATIC REPUBLIC OF THE	5	IRELAND	115
COSTA RICA	123	ISLE OF MAN	11
COTE D'IVOIRE	7	ISRAEL	136
CROATIA	82	ITALY	613

Country name	Number of candidates	Country name	Number of candidates
JAMAICA	74	OMAN	72
JAPAN	613	PAKISTAN	250
JORDAN	344	PALESTINIAN TERRITORY, OCCUPIED	100
KAZAKHSTAN	47	PANAMA	24
KENYA	188	PAPUA NEW GUINEA	2
KOREA, DEMOCRATIC PEOPLE'S REPUBLIC OF	125	PARAGUAY	10
KOREA, REPUBLIC OF (9)	1,560	PERU	123
KUWAIT	66	PHILIPPINES	363
KYRGYZSTAN	4	POLAND	813
LAO PEOPLE'S DEMOCRATIC REPUBLIC	15	PORTUGAL	186
LATVIA	83	PUERTO RICO	18
LEBANON	116	QATAR	37
LESOTHO	112	ROMANIA	115
LIBERIA	12	RUSSIAN FEDERATION	363
LIBYAN ARAB JAMAHIRIYA	8	RWANDA	14
LIECHTENSTEIN	4	SAINT KITTS AND NEVIS	1
LITHUANIA	125	SAINT LUCIA	2
LUXEMBOURG	26	SAINT VINCENT AND THE GRENADINES	1
MACAO MACEDONIA, THE FORMER YUGOSLAV	3	SAMOA	3
REPUBLIC OF MADAGASCAR	35 7	SAUDI ARABIA SENEGAL	31
MALAWI	23	SERBIA	97
MALAYSIA	692	SEYCHELLES	1
MALDIVES	6	SIERRA LEONE	11
MALI	3	SINGAPORE	238
MALTA	8	SLOVAKIA	109
MAURITANIA	3	SLOVENIA	68
MAURITIUS	42	SOMALIA	18
MEXICO (4)	2,820	SOUTH AFRICA	168
MICRONESIA FEDERATED STATES OF	2,020	SPAIN (8)	1,571
MOLDOVA, REPUBLIC OF	18	SRI LANKA	93
MONACO	10	SUDAN	33
MONGOLIA	33	SURINAME	3
MONTENEGRO	17	SWAZILAND	11
MOROCCO	78	SWEDEN	1,111
MOZAMBIQUE	7	SWITZERLAND	380
MYANMAR	13	SYRIAN ARAB REPUBLIC	45
NAMIBIA	15	TAIWAN	282
NEPAL	63	TAJIKISTAN	6
NETHERLANDS (5)	2,621	TANZANIA, UNITED REPUBLIC OF	116
NETHERLANDS ANTILLES	12	THAILAND	425
NEW ZEALAND	133	TIMOR-LESTE	5
NICARAGUA	25	TOGO	19
NIGER	3	TONGA	5
NIGERIA	123	TRINIDAD AND TOBAGO	20
NORWAY	599	TUNISIA	12
NOINWAT	599	TUNION	12



Country name	Number of candidates	Country name	Number of candidates
TURKEY	475	VENEZUELA	292
UGANDA	53	VIETNAM	313
UKRAINE	113	VIRGIN ISLANDS, BRITISH	3
UNITED ARAB EMIRATES	32	VIRGIN ISLANDS, U.S.	2
UNITED KINGDOM (3)	4,533	WESTERN SAHARA	4
UNITED STATES (1)	55,779	YEMEN	12
UNITED STATES MINOR OUTLYING ISLANDS	4	ZAMBIA	35
URUGUAY	211	ZIMBABWE	50
UZBEKISTAN	25	OTHER	125

<sup>\*</sup>Top ten countries ranks displayed in brackets

Total number of nationalities: 206 (199 are above, and 7 other nationalities are from dual nationality candidates whose second nationality is not in the above)

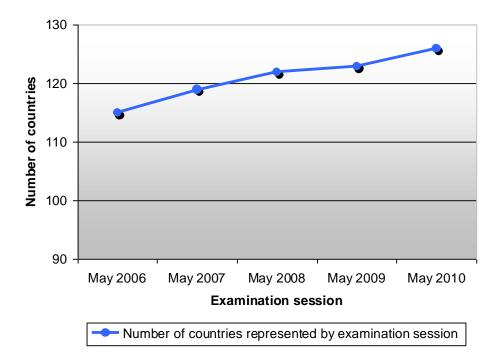
Candidates with dual nationality (Second nationality is not included in the above): 10,167



# Number of countries represented by examination session May 2006–May 2010

Number of countries	May 2006	May 2007	May 2008	May 2009	May 2010
represented by examination session	115	119	122	123	126

Graph 20.1 Number of countries represented by examination session May 2006– May 2010





### 21 Number of candidates registered by country of school May 2010

Country name	Number of candidates registered	Country name	Number of candidates registered
ANGOLA	12	HUNGARY	101
ANTIGUA AND BARBUDA	1	ICELAND	26
ARGENTINA	172	INDIA (6)	1,656
AUSTRALIA	222	INDONESIA	826
AUSTRIA	334	IRAN, ISLAMIC REPUBLIC OF	28
AZERBAIJAN	11	IRELAND	29
BAHAMAS	33	ISLE OF MAN	61
BAHRAIN	313	ISRAEL	14
BANGLADESH	79	ITALY	603
BELGIUM	291	JAMAICA	41
BERMUDA	102	JAPAN	425
BOLIVIA	15	JORDAN	306
BOSNIA AND HERZEGOVINA	148	KAZAKHSTAN	13
BOTSWANA	4	KENYA	240
BRAZIL	408	KOREA, REPUBLIC OF	273
BRUNEI DARUSSALAM	49	KUWAIT	102
BULGARIA	38	LAO PEOPLE'S DEMOCRATIC REPUBLIC	10
CAMBODIA	21	LATVIA	52
CANADA (2)	9,264	LEBANON	121
CAYMAN ISLANDS	5	LESOTHO	115
CHILE	313	LITHUANIA	80
CHINA (8)	1,526	LUXEMBOURG	99
COLOMBIA	797	MACEDONIA, THE FORMER YUGOSLAV REPUBLIC OF	19
COSTA RICA	195	MALAWI	32
CROATIA	57	MALAYSIA	709
CUBA	13	MALTA	25
CYPRUS	51	MAURITIUS	25
CZECH REPUBLIC	186	MEXICO (5)	2,386
DENMARK	335	MONACO	17
DOMINICAN REPUBLIC	37	MONGOLIA	17
ECUADOR	522	MOROCCO	86
EGYPT	240	MOZAMBIQUE	18
EL SALVADOR	112	NAMIBIA	14
ESTONIA	3	NETHERLANDS (4)	2,628
ETHIOPIA	87	NETHERLANDS ANTILLES	41
FINLAND	441	NEW ZEALAND	121
FRANCE	521	NICARAGUA	9
GERMANY	1,007	NIGERIA	12
GHANA	174	NORWAY	737
GREECE	676	OMAN	133
GUAM	26	PAKISTAN	26
HONDURAS	113	PALESTINIAN TERRITORY, OCCUPIED	78
HONG KONG (9)	1,318	PANAMA	33



Country name	Number of candidates registered	Country name	Number of candidates registered
PERU	66	SYRIAN ARAB REPUBLIC	22
PHILIPPINES	400	TAIWAN	346
POLAND	713	TANZANIA, UNITED REPUBLIC OF	141
PORTUGAL	185	THAILAND	784
QATAR	110	TOGO	30
ROMANIA	57	TUNISIA	22
RUSSIAN FEDERATION	133	TURKEY	456
RWANDA	5	UGANDA	84
SAUDI ARABIA	176	UKRAINE	46
SENEGAL	23	UNITED ARAB EMIRATES	562
SERBIA	45	UNITED KINGDOM (3)	4,496
SINGAPORE	744	UNITED STATES (1)	57,682
SLOVAKIA	95	URUGUAY	197
SLOVENIA	65	UZBEKISTAN	24
SOUTH AFRICA	29	VENEZUELA	227
SPAIN (7)	1,582	VIETNAM	148
SRI LANKA	57	VIRGIN ISLANDS, BRITISH	10
SUDAN	11	ZAMBIA	72
SWAZILAND	45	ZIMBABWE	27
SWEDEN	1,147		
SWITZERLAND (10)	1,276	Total number of candidates registered	104,999

<sup>\*</sup>Top ten countries ranks displayed in brackets



### **PART C: results statistics**

# 22 Analysis of examination results by subject and level May 2010

Subject		Number of	Percentage of candidates awarded grades							
GROUP 1	Level	candidates	1	2	3	4	5	6	7	Mean grade
ALBANIAN A1	SL	15	0	0	0	0	0	0	100	7.00
AMHARIC A1	HL	6	0	0	0	17	33	50	0	5.33
AMHARIC A1	SL	45	0	0	0	0	4	44	51	6.47
ARABIC A1	HL	168	0	0	0	10	65	24	1	5.16
ARABIC A1	SL	289	0	0	1	13	46	35	6	5.30
BELARUSIAN A1	SL	2	0	0	0	0	0	100	0	6.00
BENGALI A1	SL	15	0	0	0	0	33	47	20	5.87
BOSNIAN A1	HL	52	0	0	4	21	38	31	6	5.13
BOSNIAN A1	SL	15	0	0	0	27	33	40	0	5.13
BULGARIAN A1	HL	26	0	0	0	0	12	38	50	6.38
BULGARIAN A1	SL	15	0	0	0	0	0	27	73	6.73
BURMESE A1	SL	3	0	0	0	0	67	33	0	5.33
CATALAN A1	HL	41	0	0	0	0	7	59	34	6.27
CATALAN A1	SL	27	0	0	0	0	7	59	33	6.26
CHICHEWA A1	SL	1	0	0	100	0	0	0	0	3.00
CHINESE A1	HL	319	0	0	2	18	41	30	8	5.23
CHINESE A1	SL	433	0	0	3	15	39	39	4	5.25
CROATIAN A1	HL	42	0	0	0	10	36	24	31	5.76
CROATIAN A1	SL	12	0	0	0	25	42	8	25	5.33
CZECH A1	HL	65	0	0	0	6	54	26	14	5.48
CZECH A1	SL	10	0	0	0	10	30	20	40	5.90
DANISH A1	HL	109	0	0	0	2	18	59	21	5.99
DANISH A1	SL	59	0	0	0	5	24	42	29	5.95
DHIVEHI A1	SL	2	0	0	0	50	50	0	0	4.50
DUTCH A1	HL	61	0	0	0	38	34	21	7	4.97
DUTCH A1	SL	151	0	1	7	30	35	23	4	4.85
DZONGKHA A1	SL	8	0	0	0	13	13	63	13	5.75
ENGLISH A1	HL	36,101	0	0	5	35	44	14	2	4.72
ENGLISH A1	SL	9,123	0	0	3	27	42	23	4	4.97
ESTONIAN A1	SL	9	0	0	0	0	0	0	100	7.00
FAROESE A1	SL	1	100	0	0	0	0	0	0	1.00
FINNISH A1	HL	125	0	0	2	16	34	36	12	5.39
FINNISH A1	SL	115	0	1	1	11	28	45	14	5.57
FRENCH A1	HL	428	0	0	4	22	34	30	9	5.16
FRENCH A1	SL	297	0	1	2	20	40	27	9	5.19
GEORGIAN A1	SL	2	0	0	0	50	50	0	0	4.50
GERMAN A1	HL	787	0	0	0	12	35	40	12	5.51
GERMAN A1	SL	394	0	0	0	14	41	31	13	5.42
HEBREW A1	HL	9	0	0	0	11	11	22	56	6.22
HEBREW A1	SL	28	0	0	0	4	11	46	39	6.21
HINDI A1	HL	1	0	0	0	0	0	100	0	6.00
HINDI A1	SL	29	0	0	0	0	10	59	31	6.21



Subject	Level	Number of	Percentage of candidates awarded grades						s	Mean
GROUP 1	Level	candidates	1	2	3	4	5	6	7	grade
HUNGARIAN A1	HL	16	0	0	0	0	50	38	13	5.63
HUNGARIAN A1	SL	24	0	0	0	4	8	42	46	6.29
ICELANDIC A1	HL	2	0	0	0	0	0	100	0	6.00
ICELANDIC A1	SL	1	0	0	0	0	0	100	0	6.00
INDONESIAN A1	HL	134	0	0	1	7	39	43	10	5.54
INDONESIAN A1	SL	195	0	0	0	5	27	47	22	5.86
ITALIAN A1	HL	180	0	0	0	41	42	11	6	4.82
ITALIAN A1	SL	106	0	1	7	29	29	24	10	4.99
JAPANESE A1	HL	111	0	0	0	2	15	59	24	6.05
JAPANESE A1	SL	91	0	0	0	2	26	54	18	5.87
KHMER A1	SL	4	0	0	0	0	0	75	25	6.25
KINYARWAND A1	SL	1	0	0	0	0	0	0	100	7.00
KOREAN A1	HL	299	0	0	0	0	6	53	40	6.33
KOREAN A1	SL	261	0	0	0	1	7	45	47	6.38
LAO A1	SL	1	0	0	0	100	0	0	0	4.00
LATVIAN A1	HL	30	0	0	0	3	13	57	27	6.07
LATVIAN A1	SL	7	0	0	0	0	14	71	14	6.00
LITHUANIAN A1	HL	24	0	0	0	4	33	38	25	5.83
LITHUANIAN A1	SL	69	0	0	4	13	23	41	19	5.57
MACEDONIAN A1	HL	20	0	0	0	0	0	20	80	6.80
MACEDONIAN A1	SL	4	0	0	0	0	0	0	100	7.00
MALAY A1	HL	5	0	0	0	20	20	0	60	6.00
MALAY A1	SL	432	0	0	0	0	0	49	50	6.50
MALAYALAM A1	SL	1	0	0	100	0	0	0	0	3.00
MARATHI A1	SL	2	0	0	0	0	100	0	0	5.00
MODERN GREEK A1	HL	300	0	0	3	15	45	27	10	5.26
MODERN GREEK A1	SL	211	0	0	2	11	29	42	17	5.60
MONGOLIAN A1	HL	3	0	0	0	0	33	67	0	5.67
MONGOLIAN A1	SL	8	0	0	0	0	25	63	13	5.88
		9	0	0						
NEPALI A1	SL				0	0	0	33	67	6.67
NORWEGIAN A1	HL	221	0	0	1	12	32	34	19	5.57
	SL	128	0	0	3	13	19	47	18	5.63
PASHTO A1	SL	1	0	0	0	0	0	0	100	7.00
PERSIAN A1	HL	3	0	0	0	0	0	100	0	6.00
PERSIAN A1	SL	29	0	0	0	17	45	28	10	5.31
PILIPINO A1	HL	5	0	0	0	40	40	0	20	5.00
PILIPINO A1	SL	8	0	0	0	38	25	0	38	5.38
POLISH A1	HL	168	0	1	5	19	39	33	2	5.06
POLISH A1	SL	429	0	1	4	19	37	34	6	5.17
PORTUGUESE A1	HL	88	0	0	1	17	64	17	1	5.00
PORTUGUESE A1	SL	93	0	0	4	24	45	24	3	4.98
ROMANIAN A1	HL	10	0	0	0	0	20	30	50	6.30
ROMANIAN A1	SL	16	0	0	0	0	19	38	44	6.25
RUSSIAN A1	HL	66	0	0	2	24	35	32	8	5.20
RUSSIAN A1	SL	146	0	1	5	26	33	28	8	5.05
SERBIAN A1	HL	28	0	0	4	18	29	25	25	5.50
SERBIAN A1	SL	46	0	0	0	9	24	50	17	5.76
SESOTHO A1	HL	14	0	0	0	0	7	57	36	6.29



Subject	Level	Number of	Pe	ercentag	e of car	ndidates	award	ed grade	es	Mean
GROUP 1	Levei	candidates	1	2	3	4	5	6	7	grade
SESOTHO A1	SL	70	0	0	0	0	14	71	14	6.00
SHONA A1	SL	4	0	0	0	0	25	25	50	6.25
SINHALESE A1	SL	5	0	0	0	0	0	20	80	6.80
SLOVAK A1	HL	14	0	0	0	0	36	50	14	5.79
SLOVAK A1	SL	57	0	0	0	2	26	47	25	5.95
SLOVENE A1	HL	46	0	0	0	0	20	50	30	6.11
SLOVENE A1	SL	7	0	0	0	0	43	43	14	5.71
SPANISH A1	HL	3,322	0	1	6	27	42	21	3	4.86
SPANISH A1	SL	633	0	5	9	20	30	30	7	4.93
SWAHILI A1	HL	7	0	0	0	0	29	29	43	6.14
SWAHILI A1	SL	32	0	0	0	6	16	41	38	6.09
SWEDISH A1	HL	384	0	0	1	10	38	38	14	5.54
SWEDISH A1	SL	311	0	0	3	12	30	46	9	5.47
THAI A1	HL	23	0	0	0	35	43	17	4	4.91
THAI A1	SL	74	0	4	5	35	38	15	3	4.62
TIBETAN A1	SL	3	0	0	0	0	0	67	33	6.33
TIGRINYA A1	SL	1	0	0	100	0	0	0	0	3.00
TURKISH A1	HL	196	0	1	5	15	30	36	14	5.37
TURKISH A1	SL	148	0	1	1	8	24	40	26	5.81
UKRAINIAN A1	SL	4	0	0	50	0	25	25	0	4.25
URDU A1	HL	1	0	0	0	0	100	0	0	5.00
URDU A1	SL	19	0	0	0	5	21	58	16	5.84
VIETNAMESE A1	HL	16	0	0	0	0	0	19	81	6.81
VIETNAMESE A1	SL	83	0	0	0	0	6	34	60	6.54
WELSH A1	SL	3	0	0	0	0	0	67	33	6.33
GROUP 1 TOTAL		58,953	0	0	4	30	41	20	5	4.90

Subject	Laval	Number of	of Percentage of candidates awarded grades							
GROUP 2	Level	candidates	1	2	3	4	5	6	7	grade
ARABIC A2	HL	81	0	0	0	0	7	85	7	6.00
ARABIC A2	SL	76	0	0	0	0	13	68	18	6.05
ARABIC AB.	SL	137	1	6	18	18	28	21	9	4.66
ARABIC B	HL	241	0	0	0	4	17	52	27	6.02
ARABIC B	SL	158	0	1	4	4	22	51	16	5.67
CANTONESE B	HL	13	0	8	0	0	15	69	8	5.62
CANTONESE B	SL	6	0	0	0	0	0	17	83	6.83
CHINESE A2	HL	101	0	0	0	0	4	70	26	6.22
CHINESE A2	SL	133	0	0	0	0	7	71	23	6.16
CLASSICAL GREEK	HL	17	0	0	0	0	6	0	94	6.88
CLASSICAL GREEK	SL	12	0	0	8	33	8	25	25	5.25
DANISH B	HL	71	0	0	8	15	11	44	21	5.54
DANISH B	SL	35	0	0	26	20	20	17	17	4.80
DUTCH A2	HL	65	0	0	0	11	57	26	6	5.28



CAROUP 2	Subject	Level	Number of	ı	Percenta	ge of ca	ndidate	s award	led grad	des	Mean
DUTCH B	GROUP 2	Levei	candidates	1	2	3	4	5	6	7	grade
DUTCH B	DUTCH A2	SL	38	0	0	0	16	32	50	3	5.39
ENGLISH A2	DUTCH B	HL	78	0	0	4	5	29	44	18	5.67
ENGLISH A2  ENGLISH AB.  SL  77  0  0  4  18  40  25  13  5.  ENGLISH AB.  SL  77  0  0  4  18  40  25  13  5.  ENGLISH B  HL  6,143  0  0  2  9  28  50  12  5.  ENGLISH B  SL  1,695  0  0  1  8  21  44  26  5.  FINNISH B  HL  37  0  0  0  0  0  0  49  51  6.  FINNISH B  SL  32  0  0  0  1  9  43  41  65  6.  FIRNISH B  SL  32  0  0  1  9  43  41  65  5.  FRENCH A2  HL  297  0  0  1  1  1  43  43  41  65  5.  FRENCH A2  HL  297  0  0  1  1  1  43  43  47  5.  FRENCH A2  SL  416  0  0  1  17  43  32  7  5.  FRENCH B  SL  1,610  0  4  13  19  29  22  12  4.  FRENCH B  SL  9,524  0  4  13  26  28  27  10  4.  GERMAN A2  HL  341  0  0  7  11  16  33  32  5.  GERMAN A2  SL  125  0  0  0  0  1  16  30  31  9  5.  GERMAN B  SL  1,370  0  1  18  27  26  22  16  5.  HEBREW B  SL  113  0  12  11  14  27  24  13  4.  HINDI B  HL  225  0  0  1  1  1  1  1  1  1  1  1  1  1	DUTCH B	SL	60	0	0	2	17	38	37	7	5.30
ENGLISH AB.  ENGLISH B  HL  6,143  0  0  2  9  28  50  12  5.  ENGLISH B  SL  1,695  0  0  1  8  21  44  26  5.  ENGLISH B  SL  1,695  0  0  0  0  0  0  0  0  4  18  21  44  26  5.  ENGLISH B  SL  1,695  0  0  0  0  0  0  0  0  4  15  6  ENGLISH B  SL  37  0  0  0  0  0  0  0  0  49  51  6  FINNISH B  SL  32  0  0  0  6  0  38  56  6.  FRENCH A2  HL  297  0  0  1  1  1  1  1  1  1  29  21  21  4.  FRENCH A2  SL  416  0  0  1  17  43  32  7  5.  FRENCH AB.  SL  1,610  0  4  13  19  29  22  12  4.  FRENCH B  HL  2,995  0  3  11  21  28  27  10  4.  FRENCH B  SL  9,524  0  4  13  26  28  21  7  4.  GERMAN A2  HL  341  0  0  7  11  16  33  32  5.  GERMAN A2  HL  341  0  0  7  11  16  33  32  5.  GERMAN B  SL  456  0  4  10  16  30  31  9  5.  GERMAN B  HL  699  0  0  4  15  23  33  24  5.  GERMAN B  HL  699  0  0  1  1  1  1  1  1  2  2  1  1  1  1  1	ENGLISH A2	HL	5,818	0	0	0	11	54	32	3	5.26
ENGLISH B	ENGLISH A2	SL	1,984	0	0	1	10	41	38	11	5.48
ENGLISH B SL 1,695 0 0 1 8 21 44 26 5. FINNISH B HL 37 0 0 0 0 0 49 51 6. FINNISH B SL 32 0 0 0 0 6 0 38 56 6. FINNISH B SL 32 0 0 0 0 6 0 38 56 6. FRENCH A2 HL 297 0 0 1 9 43 41 6 5. FRENCH A2 SL 416 0 0 1 17 43 32 7 5. FRENCH AB. SL 1,610 0 4 13 19 29 22 12 4. FRENCH B HL 2,995 0 3 11 21 28 27 10 4. FRENCH B SL 9,524 0 4 13 26 28 21 7 4. FRENCH B SL 125 0 0 0 2 30 43 24 5. GERMAN A2 HL 341 0 0 7 11 16 33 32 5. GERMAN AB. SL 456 0 4 10 16 30 31 9 5. GERMAN B HL 699 0 0 4 15 23 33 24 5. HEBREW B SL 11,370 0 1 8 27 26 22 16 5. HINDI B SL 379 0 0 1 2 11 14 27 24 13 4. HINDI B HL 225 0 0 1 2 16 54 28 6. INDONESIAN B HL 44 0 0 0 2 18 39 41 6. INDONESIAN B SL 502 0 4 13 23 22 22 16 4. ITALIAN B HL 184 0 2 4 5 19 26 43 5. ITALIAN B SL 305 0 6 24 31 13 11 15 4. JAPANESE AB. SL 303 0 3 12 18 23 30 14 5. JAPANESE AB. SL 330 0 0 0 3 21 38 39 6. KOREAN B HL 112 0 0 3 3 17 13 32 36 5. JAPANESE B SL 33 0 0 0 0 3 21 36 39 6. KOREAN B HL 127 0 0 0 0 11 48 31 11 15 4. KOREAN B SL 330 0 0 0 3 3 17 13 32 36 5. JAPANESE B SL 330 0 0 0 3 21 36 39 6. KOREAN B HL 112 0 0 0 3 17 13 32 36 5. KOREAN B HL 112 0 0 0 3 17 13 32 36 5. KOREAN B SL 330 0 0 0 3 21 36 39 6. KOREAN B SL 33 0 0 0 0 3 21 36 39 6. KOREAN B SL 33 0 0 0 0 11 7 26 24 5. KOREAN B SL 33 0 0 0 0 11 7 26 24 5. KOREAN B SL 33 0 0 0 0 11 7 26 24 5. KOREAN B SL 33 0 0 0 0 11 7 26 24 5. KOREAN B SL 33 0 0 0 0 11 7 26 24 5. KOREAN B SL 33 0 0 0 0 11 7 26 24 5. KOREAN B SL 33 0 0 0 0 11 7 26 24 5. KOREAN B SL 33 0 0 0 0 11 7 26 24 5. KOREAN B SL 33 0 0 0 0 11 7 26 24 5. KOREAN B SL 33 0 0 0 0 11 7 26 24 5. KOREAN B SL 33 0 0 0 0 11 7 26 24 5. KOREAN B SL 33 0 0 0 0 11 7 26 24 5. KOREAN B SL 33 0 0 0 0 11 7 26 24 5. KOREAN B SL 33 0 0 0 0 11 7 26 24 5. KOREAN B SL 30 0 0 0 11 7 2 11 52 34 6.	ENGLISH AB.	SL	77	0	0	4	18	40	25	13	5.25
FINNISH B	ENGLISH B	HL	6,143	0	0	2	9	28	50	12	5.62
FINNISH B  SL 32 0 0 0 6 0 38 56 6 6 FRENCH A2 HL 297 0 0 1 9 43 41 6 5 . FRENCH A2 SL 416 0 0 1 1 7 43 32 7 5 . FRENCH AB. SL 1,610 0 4 13 19 29 22 12 4 . FRENCH AB. FRENCH B HL 2,995 0 3 11 21 22 27 10 4 . FRENCH B SL 9,524 0 4 13 26 28 21 7 4 . GERMAN A2 HL 341 0 0 7 11 16 33 32 5 . GERMAN A2 SL 125 0 0 0 0 2 30 43 24 5 . GERMAN B SL 456 0 4 10 16 30 31 9 5 . GERMAN B SL 1,370 0 1 8 27 26 22 16 5 . HEBREW B SL 1113 0 12 11 14 27 24 13 4 . HINDI B HL 225 0 0 1 5 32 6 6 5 . HINDONESIAN B HL 44 0 0 0 1 1 5 1 7 4 1 1 1 1 1 1 1 1 1 1 1 1 1 1 1 1 1	ENGLISH B	SL	1,695	0	0	1	8	21	44	26	5.85
FRENCH A2	FINNISH B	HL	37	0	0	0	0	0	49	51	6.51
FRENCH A2 SL 416 0 0 1 1 77 43 32 77 5. FRENCH AB. SL 1,610 0 4 13 19 29 22 12 4. FRENCH B HL 2,995 0 3 111 21 28 27 10 4. FRENCH B SL 9,524 0 4 13 26 28 21 7 4. GERMAN A2 HL 341 0 0 7 111 16 33 32 5. GERMAN AB. SL 125 0 0 0 2 30 43 24 5. GERMAN B HL 699 0 0 4 15 23 33 24 5. GERMAN B SL 1,370 0 1 8 27 26 22 16 5. HEBREW B SL 113 0 12 11 14 27 24 13 4. HINDI B HL 225 0 0 1 5 32 56 6 5. HINDI B SL 379 0 0 1 5 32 56 6 5. HINDONESIAN B HL 44 0 0 0 0 2 18 39 41 6. INDONESIAN B SL 29 0 0 0 10 17 41 31 5. ITALIAN B SL 305 0 6 24 31 13 11 15 4. JAPANESE A2 HL 84 0 0 0 11 48 31 11 5. JAPANESE A2 HL 84 0 0 0 11 48 31 11 5. JAPANESE AB SL 303 0 3 12 18 23 30 14 5. JAPANESE B HL 112 0 0 3 17 13 32 36 5. KOREAN B SL 33 0 0 0 3 21 36 39 6. KOREAN B HL 185 2 12 9 10 17 26 24 5. KOREAN B HL 186 0 0 0 1 5 34 55 50 5. JAPANESE B SL 303 0 3 12 18 23 30 14 5. KOREAN B SL 33 0 0 0 3 21 36 39 6. KOREAN B HL 185 2 12 9 10 17 26 24 5. KOREAN B SL 33 0 0 0 0 3 21 36 39 6. KOREAN B SL 33 0 0 0 0 3 21 36 39 6. KOREAN B SL 33 0 0 0 0 1 5 58 32 56 55 59 6. KOREAN B SL 33 0 0 0 0 1 5 58 30 30 6. KOREAN B SL 36 0 0 0 1 5 58 50 17 9 4. MANDARIN B HL 188 5L 30 0 0 0 1 58 32 36 5. MANDARIN B SL 31 15 52 34 6.	FINNISH B	SL	32	0	0	0	6	0	38	56	6.44
FRENCH AB. SL 1,610 0 4 13 19 29 22 12 4. FRENCH B HL 2,995 0 3 111 21 28 27 10 4. FRENCH B SL 9,524 0 4 13 26 28 21 7 4. GERMAN A2 HL 341 0 0 7 11 16 33 32 5. GERMAN A2 SL 125 0 0 0 0 2 30 43 24 5. GERMAN AB. SL 456 0 4 10 16 30 31 9 5. GERMAN B HL 699 0 0 4 15 23 33 24 5. GERMAN B SL 1,370 0 1 8 27 26 22 16 5. HEBREW B SL 113 0 12 11 14 27 24 13 4. HINDI B HL 225 0 0 0 1 2 16 54 28 6. INDONESIAN B HL 44 0 0 0 2 18 39 41 6. INDONESIAN B SL 29 0 0 0 10 10 17 41 31 5. ITALIAN B HL 184 0 2 4 5 19 26 43 5. ITALIAN B SL 305 0 6 24 31 13 11 15 4. JAPANESE A2 HL 84 0 0 0 11 48 31 11 5. JAPANESE A2 SL 39 0 0 0 3 11 48 23 30 34 5. S. GRAN B SL 330 0 0 3 12 18 33 9 45 5. INDONESIAN B SL 305 0 6 24 31 13 11 15 4. JAPANESE B SL 330 0 0 0 1 1 48 31 11 5. JAPANESE B HL 112 0 0 3 17 18 23 30 36 5. ITALIAN B SL 330 0 0 0 1 1 48 31 11 5. KOREAN B SL 330 0 0 0 3 21 8 39 44 5. JAPANESE B SL 330 0 0 0 3 21 8 30 30 44 55. JAPANESE B SL 330 0 0 0 0 3 21 8 30 30 44 55. JAPANESE B SL 330 0 0 0 0 3 21 8 30 30 44 55. JAPANESE B SL 330 0 0 0 0 3 21 8 30 30 44 55. JAPANESE B SL 330 0 0 0 0 3 21 36 39 6. KOREAN B SL 352 0 11 6 34 25 20 14 5. KOREAN B SL 36 30 0 0 0 3 21 36 39 6. KOREAN B SL 36 30 0 0 0 0 3 21 36 39 6. KOREAN B SL 36 30 0 0 0 0 11 58 32 66 MANDARIN B SL 50 0 7 13 20 20 21 19 4. MANDARIN B SL 50 0 7 13 20 20 21 19 4.	FRENCH A2	HL	297	0	0	1	9	43	41	6	5.42
FRENCH B	FRENCH A2	SL	416	0	0	1	17	43	32	7	5.28
FRENCH B	FRENCH AB.	SL	1,610	0	4	13	19	29	22	12	4.87
GERMAN A2         HL         341         0         0         7         11         16         33         32         5.           GERMAN A2         SL         125         0         0         0         2         30         43         24         5.           GERMAN B.         SL         456         0         4         10         16         30         31         9         5.           GERMAN B         HL         699         0         0         4         15         23         33         24         5.           GERMAN B         SL         1,370         0         1         8         27         26         22         16         5.           HEBREW B         SL         1133         0         12         11         14         27         24         13         4.           HINDI B         HL         225         0         0         1         5         32         56         6         5.           INDONESIAN B         HL         44         0         0         0         1         17         41         31         5.           ITALIAN AB.         SL         502         0 </td <td>FRENCH B</td> <td>HL</td> <td>2,995</td> <td>0</td> <td>3</td> <td>11</td> <td>21</td> <td>28</td> <td>27</td> <td>10</td> <td>4.95</td>	FRENCH B	HL	2,995	0	3	11	21	28	27	10	4.95
GERMAN A2         SL         125         0         0         0         2         30         43         24         5.           GERMAN AB.         SL         456         0         4         10         16         30         31         9         5.           GERMAN B         HL         699         0         0         4         15         23         33         24         5.           GERMAN B         SL         1,370         0         1         8         27         26         22         16         5.           HEBREW B         SL         113         0         12         11         14         27         24         13         4.           HINDI B         HL         225         0         0         1         5         32         56         6         5.           INDONESIAN B         HL         44         0         0         0         1         16         54         28         6.           INDONESIAN B         SL         502         0         4         13         23         22         22         16         4.           ITALIAN B         HL         184         0	FRENCH B	SL	9,524	0	4	13	26	28	21	7	4.70
GERMAN AB.  GERMAN B  HL  699  0  0  4  10  16  30  31  9  5.  GERMAN B  HL  699  0  0  4  15  23  33  24  5.  GERMAN B  SL  1,370  0  1  8  27  26  22  16  5.  HEBREW B  SL  1113  0  12  11  14  27  24  13  4.  HINDI B  HL  225  0  0  1  5  INDONESIAN B  HL  44  0  0  0  0  1  1  10  17  41  31  5.  ITALIAN AB.  SL  1305  0  6  24  15  39  43  6.  ITALIAN B  HL  184  0  0  0  11  148  31  11  15  4.  JAPANESE A2  HL  84  0  0  0  11  148  31  11  5.  JAPANESE A2  HL  112  0  0  3  12  13  14  5.  KOREAN B  HL  112  0  0  0  1  16  30  31  9  5.  6  5.  110  110  12  16  54  28  6.  6.  6.  6.  6.  6.  6.  6.  6.  6	GERMAN A2	HL	341	0	0	7	11	16	33	32	5.73
GERMAN B         HL         699         0         0         4         15         23         33         24         5.           GERMAN B         SL         1,370         0         1         8         27         26         22         16         5.           HEBREW B         SL         113         0         12         11         14         27         24         13         4.           HINDI B         HL         225         0         0         1         5         32         56         6         5.           HINDI B         SL         379         0         0         1         2         16         54         28         6.           INDONESIAN B         HL         44         0         0         0         2         18         39         41         6.           INDONESIAN B         SL         29         0         0         0         10         17         41         31         5.           ITALIAN B         SL         502         0         4         13         23         22         22         16         4.           ITALIAN B         HL         184         0 <td>GERMAN A2</td> <td>SL</td> <td>125</td> <td>0</td> <td>0</td> <td>0</td> <td>2</td> <td>30</td> <td>43</td> <td>24</td> <td>5.89</td>	GERMAN A2	SL	125	0	0	0	2	30	43	24	5.89
GERMAN B         SL         1,370         0         1         8         27         26         22         16         5.           HEBREW B         SL         113         0         12         11         14         27         24         13         4.           HINDI B         HL         225         0         0         1         5         32         56         6         5.           HINDI B         SL         379         0         0         1         2         16         54         28         6.           INDONESIAN B         HL         44         0         0         0         10         17         41         31         5.           ITALIAN B         SL         29         0         0         0         10         17         41         31         5.           ITALIAN B         HL         184         0         2         4         5         19         26         43         5.           ITALIAN B         SL         305         0         6         24         31         13         11         15         4.           JAPANESE A2         HL         84         0	GERMAN AB.	SL	456	0	4	10	16	30	31	9	5.03
HEBREW B	GERMAN B	HL	699	0	0	4	15	23	33	24	5.57
HEBREW B	GERMAN B	SL	1,370	0	1	8	27	26	22	16	5.08
HINDI B SL 379 0 0 1 2 16 54 28 6. INDONESIAN B HL 44 0 0 0 0 2 18 39 41 6. INDONESIAN B SL 29 0 0 0 0 10 17 41 31 5. ITALIAN AB. SL 502 0 4 13 23 22 22 16 4. ITALIAN B HL 184 0 2 4 5 19 26 43 5. ITALIAN B SL 305 0 6 24 31 13 11 15 4. JAPANESE A2 HL 84 0 0 0 11 48 31 11 5. JAPANESE A2 SL 39 0 0 0 11 48 31 11 5. JAPANESE AB. SL 303 0 3 12 18 23 30 14 5. JAPANESE B HL 112 0 0 3 17 13 32 36 5. JAPANESE B HL 112 0 0 3 17 13 32 36 5. KOREAN B HL 27 0 0 0 0 4 63 33 6. KOREAN B SL 33 0 0 0 0 0 11 58 39 6. LATIN HL 185 2 12 9 10 17 26 24 5. MANDARIN B SL 502 0 7 13 20 20 21 19 4. MANDARIN B HL 463 0 0 1 2 11 52 34 6.	HEBREW B	SL		0	12	11	14	27	24	13	4.81
HINDI B	HINDI B	HL	225	0	0	1	5	32	56	6	5.62
INDONESIAN B	HINDI B	SL		0	0	1		16	54	28	6.06
INDONESIAN B   SL   29   0   0   0   10   17   41   31   5.     ITALIAN AB.   SL   502   0   4   13   23   22   22   16   4.     ITALIAN B   HL   184   0   2   4   5   19   26   43   5.     ITALIAN B   SL   305   0   6   24   31   13   11   15   4.     JAPANESE A2   HL   84   0   0   0   11   48   31   11   5.     JAPANESE A2   SL   39   0   0   0   3   3   44   51   6.     JAPANESE AB.   SL   303   0   3   12   18   23   30   14   5.     JAPANESE B   HL   112   0   0   3   17   13   32   36   5.     JAPANESE B   SL   352   0   1   6   34   25   20   14   5.     KOREAN B   HL   27   0   0   0   0   4   63   33   6.     KOREAN B   SL   33   0   0   0   3   21   36   39   6.     LATIN   HL   185   2   12   9   10   17   26   24   5.     LATIN   SL   619   1   15   15   25   19   17   9   4.     MALAY AB.   SL   502   0   7   13   20   20   21   19   4.     MANDARIN B   HL   463   0   0   1   2   11   52   34   6.    MANDARIN B   HL   463   0   0   1   2   11   52   34   6.	INDONESIAN B	HL	44	0	0	0		18	39	41	6.18
ITALIAN B         HL         184         0         2         4         5         19         26         43         5.           ITALIAN B         SL         305         0         6         24         31         13         11         15         4.           JAPANESE A2         HL         84         0         0         0         11         48         31         11         5.           JAPANESE A2         SL         39         0         0         0         3         3         44         51         6.           JAPANESE AB.         SL         303         0         3         12         18         23         30         14         5.           JAPANESE B         HL         112         0         0         3         17         13         32         36         5.           JAPANESE B         SL         352         0         1         6         34         25         20         14         5.           KOREAN B         HL         27         0         0         0         0         4         63         33         6.           LATIN         HL         185         2 <td>INDONESIAN B</td> <td>SL</td> <td>29</td> <td>0</td> <td></td> <td></td> <td>10</td> <td>17</td> <td>41</td> <td>31</td> <td>5.93</td>	INDONESIAN B	SL	29	0			10	17	41	31	5.93
ITALIAN B         HL         184         0         2         4         5         19         26         43         5.           ITALIAN B         SL         305         0         6         24         31         13         11         15         4.           JAPANESE A2         HL         84         0         0         0         11         48         31         11         5.           JAPANESE A2         SL         39         0         0         0         3         3         44         51         6.           JAPANESE AB.         SL         303         0         3         12         18         23         30         14         5.           JAPANESE B         HL         112         0         0         3         17         13         32         36         5.           JAPANESE B         SL         352         0         1         6         34         25         20         14         5.           KOREAN B         HL         27         0         0         0         4         63         33         6.           LATIN         HL         185         2         12 <td>ITALIAN AB.</td> <td>SL</td> <td>502</td> <td>0</td> <td>4</td> <td>13</td> <td>23</td> <td>22</td> <td>22</td> <td>16</td> <td>4.90</td>	ITALIAN AB.	SL	502	0	4	13	23	22	22	16	4.90
ITALIAN B         SL         305         0         6         24         31         13         11         15         4.           JAPANESE A2         HL         84         0         0         0         11         48         31         11         5.           JAPANESE A2         SL         39         0         0         0         3         3         44         51         6.           JAPANESE AB.         SL         303         0         3         12         18         23         30         14         5.           JAPANESE B         HL         112         0         0         3         17         13         32         36         5.           JAPANESE B         SL         352         0         1         6         34         25         20         14         5.           KOREAN B         HL         27         0         0         0         0         4         63         33         6.           KOREAN B         SL         33         0         0         0         3         21         36         39         6.           LATIN         HL         185         2	ITALIAN B	HL	184	0	2	4		19	26	43	5.91
JAPANESE A2         SL         39         0         0         0         3         3         44         51         6.           JAPANESE AB.         SL         303         0         3         12         18         23         30         14         5.           JAPANESE B         HL         112         0         0         3         17         13         32         36         5.           JAPANESE B         SL         352         0         1         6         34         25         20         14         5.           KOREAN B         HL         27         0         0         0         0         4         63         33         6.           KOREAN B         SL         33         0         0         0         3         21         36         39         6.           LATIN         HL         185         2         12         9         10         17         26         24         5.           LATIN         SL         619         1         15         15         25         19         17         9         4.           MALAY AB.         SL         19         0	ITALIAN B	SL	305	0	6	24	31	13	11	15	4.43
JAPANESE AB.         SL         303         0         3         12         18         23         30         14         5.           JAPANESE B         HL         112         0         0         3         17         13         32         36         5.           JAPANESE B         SL         352         0         1         6         34         25         20         14         5.           KOREAN B         HL         27         0         0         0         0         4         63         33         6.           KOREAN B         SL         33         0         0         0         3         21         36         39         6.           LATIN         HL         185         2         12         9         10         17         26         24         5.           LATIN         SL         619         1         15         15         25         19         17         9         4.           MALAY AB.         SL         19         0         0         0         0         11         58         32         6.           MANDARIN AB.         SL         502         0	JAPANESE A2	HL	84	0	0	0	11	48	31	11	5.42
JAPANESE AB.         SL         303         0         3         12         18         23         30         14         5.           JAPANESE B         HL         112         0         0         3         17         13         32         36         5.           JAPANESE B         SL         352         0         1         6         34         25         20         14         5.           KOREAN B         HL         27         0         0         0         0         4         63         33         6.           KOREAN B         SL         33         0         0         0         3         21         36         39         6.           LATIN         HL         185         2         12         9         10         17         26         24         5.           LATIN         SL         619         1         15         15         25         19         17         9         4.           MALAY AB.         SL         19         0         0         0         0         11         58         32         6.           MANDARIN AB.         SL         502         0	JAPANESE A2	SL	39	0	0	0	3	3	44	51	6.44
JAPANESE B         SL         352         0         1         6         34         25         20         14         5.           KOREAN B         HL         27         0         0         0         0         4         63         33         6.           KOREAN B         SL         33         0         0         0         3         21         36         39         6.           LATIN         HL         185         2         12         9         10         17         26         24         5.           LATIN         SL         619         1         15         15         25         19         17         9         4.           MALAY AB.         SL         19         0         0         0         0         11         58         32         6.           MANDARIN AB.         SL         502         0         7         13         20         20         21         19         4.           MANDARIN B         HL         463         0         0         1         2         11         52         34         6.	JAPANESE AB.	SL	303	0	3	12	18	23	30	14	5.08
KOREAN B         HL         27         0         0         0         0         4         63         33         6.           KOREAN B         SL         33         0         0         0         3         21         36         39         6.           LATIN         HL         185         2         12         9         10         17         26         24         5.           LATIN         SL         619         1         15         15         25         19         17         9         4.           MALAY AB.         SL         19         0         0         0         0         11         58         32         6.           MANDARIN AB.         SL         502         0         7         13         20         20         21         19         4.           MANDARIN B         HL         463         0         0         1         2         11         52         34         6.	JAPANESE B	HL	112	0		3	17	13	32	36	5.81
KOREAN B         SL         33         0         0         0         3         21         36         39         6.           LATIN         HL         185         2         12         9         10         17         26         24         5.           LATIN         SL         619         1         15         15         25         19         17         9         4.           MALAY AB.         SL         19         0         0         0         0         11         58         32         6.           MANDARIN AB.         SL         502         0         7         13         20         20         21         19         4.           MANDARIN B         HL         463         0         0         1         2         11         52         34         6.	JAPANESE B	SL	352	0	1	6	34	25	20	14	5.00
LATIN         HL         185         2         12         9         10         17         26         24         5.           LATIN         SL         619         1         15         15         25         19         17         9         4.           MALAY AB.         SL         19         0         0         0         0         11         58         32         6.           MANDARIN AB.         SL         502         0         7         13         20         20         21         19         4.           MANDARIN B         HL         463         0         0         1         2         11         52         34         6.	KOREAN B	HL	27	0	0	0	0	4	63	33	6.30
LATIN         SL         619         1         15         15         25         19         17         9         4.           MALAY AB.         SL         19         0         0         0         0         11         58         32         6.           MANDARIN AB.         SL         502         0         7         13         20         20         21         19         4.           MANDARIN B         HL         463         0         0         1         2         11         52         34         6.	KOREAN B	SL	33	0	0	0	3	21	36	39	6.12
MALAY AB.         SL         19         0         0         0         0         11         58         32         6.           MANDARIN AB.         SL         502         0         7         13         20         20         21         19         4.           MANDARIN B         HL         463         0         0         1         2         11         52         34         6.	LATIN	HL	185	2	12	9	10	17	26	24	5.04
MANDARIN AB.         SL         502         0         7         13         20         20         21         19         4.           MANDARIN B         HL         463         0         0         1         2         11         52         34         6.	LATIN	SL	619	1	15	15	25	19	17	9	4.32
MANDARIN B HL 463 0 0 1 2 11 52 34 6.	MALAY AB.	SL	19	0	0	0	0	11	58	32	6.21
	MANDARIN AB.	SL	502	0	7	13	20	20	21	19	4.92
	MANDARIN B	HL	463	0	0	1		11	52	34	6.17
	MANDARIN B	SL	981	0	1	2	9	19	30	39	5.93
											6.34
	MOD. GREEK A2	SL		0				30			5.80
				0							5.55
				_							5.74
											5.38
				_						-	6.00



PORTUGUESE A2	SL	36	0	0	0	0	78	22	0	5.22
PORTUGUESE B	HL	38	0	0	0	3	11	58	29	6.13
PORTUGUESE B	SL	44	0	0	0	5	25	50	20	5.86
RUSSIAN AB.	SL	61	0	2	5	15	23	38	18	5.44
RUSSIAN B	HL	66	0	0	0	5	8	38	50	6.33
RUSSIAN B	SL	81	0	0	6	15	19	19	42	5.75
SPANISH A2	HL	458	0	0	0	19	38	34	8	5.30
SPANISH A2	SL	246	0	0	1	10	33	48	9	5.54
SPANISH AB.	SL	3,150	0	3	11	22	30	24	10	4.91
SPANISH B	HL	4,143	0	1	3	13	23	38	23	5.61
SPANISH B	SL	14,005	0	3	12	26	28	23	8	4.80
SWAHILI AB.	SL	23	0	0	9	13	4	39	35	5.78
SWEDISH A2	HL	39	0	0	0	3	21	54	23	5.97
SWEDISH A2	SL	60	0	0	0	3	18	45	33	6.08
SWEDISH B	HL	89	0	2	2	11	31	34	19	5.49
SWEDISH B	SL	101	0	2	10	25	30	26	8	4.91
THAI A2	HL	14	0	0	0	0	7	50	43	6.36
THAI A2	SL	42	0	0	0	0	7	29	64	6.57
GROUP 2 TOTAL		63,452	0	2	8	18	29	30	12	5.14

#### ITGS = INFORMATION TECHNOLOGY IN A GLOBAL SOCIETY

Subject	Lavial	Number of	P	ercentaç	ge of ca	ndidate	s award	led grad	des	Mean
GROUP 3	Level	candidates	1	2	3	4	5	6	7	grade
BUSINESS & MANAGEMENT	HL	4,234	0	2	13	29	36	17	3	4.63
BUSINESS & MANAGEMENT	SL	3,037	1	6	14	22	29	21	7	4.65
ECONOMICS	HL	8,175	0	2	9	19	30	28	12	5.08
ECONOMICS	SL	5,574	0	3	11	19	27	27	13	5.04
ENVIRONMENT AND SOCIETY	SL	5,044	0	8	22	32	24	11	3	4.14
GEOGRAPHY	HL	2,913	0	2	6	21	32	29	11	5.14
GEOGRAPHY	SL	2,376	1	10	18	24	25	16	6	4.35
HISTORY	HL	29,924	0	4	16	36	30	12	2	4.37
HISTORY	SL	4,831	0	4	13	33	31	16	3	4.49
ITGS	HL	1,378	0	4	19	46	24	7	0	4.11
ITGS	SL	2,038	0	7	20	36	25	11	1	4.16
PHILOSOPHY	HL	1,243	0	0	4	17	40	33	6	5.20
PHILOSOPHY	SL	1,519	0	2	7	24	37	24	6	4.92
PSYCHOLOGY	HL	4,029	0	4	10	30	32	19	6	4.69
PSYCHOLOGY	SL	7,336	1	7	18	32	26	13	4	4.27
SOCIAL & CULTURAL ANTHROPOLOGY	HL	291	0	5	16	22	31	20	7	4.64
SOCIAL & CULTURAL ANTHROPOLOGY	SL	1,187	0	2	12	35	33	14	3	4.55
GROUP 3 TOTAL		85,129	0	4	14	30	30	17	5	4.55



Subject	Lovel	evel Number of		ercentag	e of car	ndidates	s award	ed grade	es	Mean grade	
GROUP 4	Levei	candidates	1	2	3	4	5	6	7	wean grade	
BIOLOGY	HL	19,228	1	10	22	26	24	13	4	4.19	
BIOLOGY	SL	13,347	0	7	22	26	25	14	5	4.30	
CHEMISTRY	HL	10,041	1	10	20	22	23	17	7	4.36	
CHEMISTRY	SL	10,124	2	15	25	24	19	11	4	3.92	
DESIGN TECHNOLOGY	HL	634	0	1	7	24	40	23	5	4.91	
DESIGN TECHNOLOGY	SL	558	0	8	24	32	25	9	2	4.08	
PHYSICS	HL	6,722	0	6	20	24	23	17	9	4.50	
PHYSICS	SL	9,063	1	11	26	25	21	10	6	4.07	
GROUP 4 TOTAL		69,717	1	10	23	25	23	13	5	4.22	

Subject	Lovel	Number of	Pe	ercentag	e of car	ndidates	award	ed grade	es	Moon grada
GROUP 5	Level	candidates	1	2	3	4	5	6	7	Mean grade
COMPUTER SCIENCE	HL	450	1	6	12	17	25	26	13	4.90
COMPUTER SCIENCE	SL	725	2	7	17	17	25	22	8	4.56
FURTHER MATHS	SL	121	1	7	23	22	19	18	10	4.46
MATHEMATICAL STUDIES	SL	20,973	0	5	11	24	30	22	8	4.75
MATHEMATICS	HL	9,762	1	9	19	25	25	14	8	4.38
MATHEMATICS	SL	26,965	1	8	20	21	23	20	8	4.48
GROUP 5 TOTAL		58,996	1	7	17	23	25	20	8	4.56

Subject	Lovel	Number of	Pe	ercentag	je of cai	ndidates	award	ed grade	es	Moon grada
GROUP 6	Level	candidates	1	2	3	4	5	6	7	Mean grade
FILM	HL	621	0	2	12	22	36	21	8	4.86
FILM	SL	286	0	5	13	25	34	20	4	4.64
MUSIC	HL	1,051	0	4	15	30	32	17	3	4.53
MUSIC	SL	1,776	0	2	15	27	36	18	2	4.60
THEATRE	HL	1,722	0	1	16	33	27	16	6	4.58
THEATRE	SL	953	0	1	10	36	30	15	7	4.70
VISUAL ARTS	HL	6,176	0	3	11	23	24	28	10	4.90
VISUAL ARTS	SL	3,957	1	6	17	30	23	19	5	4.44
GROUP 6 TOTAL		16,542	0	3	14	27	27	21	7	4.69

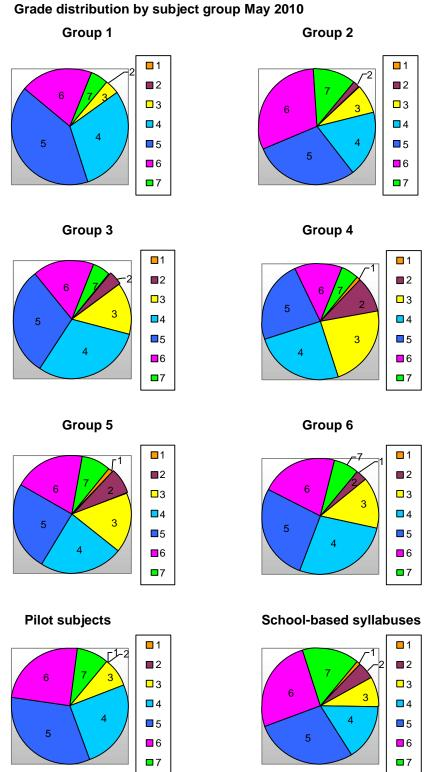


Subject	Level	Number of	Pe	ercentag	je of cai	ndidates	s award	ed grade	es	Moon grada
PILOT SUBJECTS	Levei	candidates	1	2	3	4	5	6	7	Mean grade
DANCE	HL	141	0	0	4	28	28	26	14	5.18
DANCE	SL	34	0	0	3	32	21	32	12	5.18
SPORTS EXERCISE & HEALTH SCIENCE	SL	71	0	1	21	24	25	25	3	4.61
TEXT AND PERFORMANCE	SL	49	0	0	0	10	18	53	18	5.80
WORLD RELIGIONS	SL	200	0	0	9	27	46	16	4	4.80
PS TOTAL		495	0	0	8	25	33	25	9	5.00

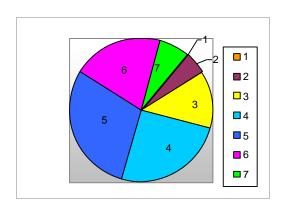
Subject		Number of	Pe	rcentag	e of car	ndidates	awarde	ed grade	es	
SCHOOL-BASED SYLLABUSES	Level	candidates	1	2	3	4	5	6	7	Mean grade
ART HISTORY	SL	145	0	18	12	26	29	11	3	4.13
BEGINNERS' HINDI	SL	12	0	0	0	0	0	33	67	6.67
BEGINNERS' NYNORSK	SL	3	0	0	0	0	67	33	0	5.33
CHILE & THE PACIFIC BASIN	SL	22	0	0	0	18	77	5	0	4.86
CHINESE STUDIES	SL	14	0	0	0	0	36	50	14	5.79
CLASSICAL GREEK & ROMAN STUDIES	SL	21	0	0	0	5	33	38	24	5.81
HIS&CON BRAZILIAN STUDIES	SL	111	0	5	8	19	23	32	13	5.06
HUMAN RIGHTS	SL	28	0	0	4	7	36	29	25	5.64
MARINE SCIENCE	SL	29	0	0	7	31	45	17	0	4.72
PEACE & CONFLICT STUDIES	SL	72	0	0	1	3	35	43	18	5.74
POLITICAL THOUGHT	SL	36	0	0	0	6	31	25	39	5.97
SCIENCE, TECHNOLOGY & SOCIETY	SL	19	0	0	0	5	16	68	11	5.84
TURKISH SOCIAL STUDIES	SL	146	3	4	16	21	23	18	14	4.66
WORLD ARTS & CULTURES	SL	58	0	2	7	9	28	28	28	5.55
WORLD POLITICS	SL	54	0	0	4	15	26	31	24	5.57
SBS TOTAL		770	1	5	8	16	29	26	16	5.07
ALL SUBJECTS TOTAL		354,054	0	5	13	25	29	20	7	4.66



Graph 22.1



#### All subjects





35

# 23 Diploma and retake candidates (D+R): distribution of points totals May 2010

	Diploma awarded		Diploma no	t awarded	Total number		
Total Points	Number of candidates	Percentage of candidates	Number of candidates	Percentage of candidates	of candidates awarded each points score	Cumulative	
0						0.00%	
1						0.00%	
2			7	0.01%	7	0.01%	
3			8	0.02%	8	0.03%	
4			12	0.02%	12	0.06%	
5			17	0.04%	17	0.09%	
6			19	0.04%	19	0.13%	
7			22	0.05%	22	0.18%	
8			23	0.05%	23	0.22%	
9			33	0.07%	33	0.29%	
10			34	0.07%	34	0.36%	
11			59	0.12%	59	0.48%	
12			68	0.14%	68	0.62%	
13			106		106	0.84%	
14			116		116	1.08%	
15			178	0.37%	178	1.45%	
16			245	0.50%	245	1.95%	
17			325	0.67%	325	2.62%	
18			483	1.00%	483	3.62%	
19			633	1.30%	633	4.92%	
20			836		836	6.64%	
21			1,081	2.23%	1,081	8.87%	
22			1,478		1,478	11.92%	
23			1,732	3.57%	1,732	15.49%	
24	1,185	2.44%	1,035	2.13%	2,220	20.06%	
25	1,724	3.55%	843	1.74%	2,567	25.35%	
26	2,123	4.38%	641	1.32%	2,764	31.05%	
27	2,468	5.09%	406	0.84%	2,874	36.97%	
28	3,010	6.20%	52	0.11%	-,	43.28%	
29	3,063	6.31%	31	0.06%	-,	49.66%	
30	3,060	6.31%	18		0,0.0	56.00%	
31	3,006	6.20%	14		-,	62.23%	
32	2,780	5.73%	13		_,	67.98%	
33	2,658	5.48%	12	0.02%	=,0.0	73.49%	
34	2,380	4.90%	4	0.01%	=,00.	78.40%	
35	2,051	4.23%	4	0.01%	_,000	82.63%	
36	1,905	3.93%	9		.,	86.58%	
37	1,573	3.24%	6		1,579	89.83%	
38	1,292	2.66%	0		1,292	92.50%	
39	1,081	2.23%	0		1,081	94.72%	
40	845	1.74%	0		845	96.47%	
41	669	1.38%	0		669	97.84%	
42	446	0.92%	0		446	98.76%	
43	311	0.64%	0		311	99.40%	
44	193	0.40%	0		193	99.80%	
45	96	0.20%	0		96	100.00%	
	37,919	78.15%	10,603	21.85%	48,522	100.00%	



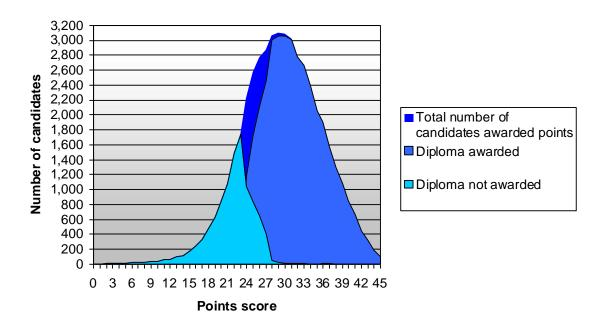
# 24 Retake candidates only (R): distribution of points totals May 2010

	Diploma	awarded	Diploma not	awarded	Total number	
Total Points	Number of candidates	Percentage of candidates	Number of candidates	Percentage of candidates	of candidates awarded each points score	Cumulative
0				Januarus		0.00%
1						0.00%
2				0.00%		0.00%
3				0.00%		0.00%
4				0.00%		0.00%
5				0.00%		0.00%
6				0.00%		0.00%
7				0.00%		0.00%
8			1	0.08%	1	0.08%
9				0.00%		0.08%
10				0.00%		0.08%
11			1	0.08%	1	0.17%
12				0.00%		0.17%
13				0.00%		0.17%
14			2	0.17%	2	0.34%
15				0.00%		0.34%
16			2	0.17%	2	0.50%
17			6	0.50%	6	1.01%
18			11	0.93%	11	1.93%
19			13	1.09%	13	3.03%
20			29	2.44%	29	5.47%
21			36	3.03%	36	8.49%
22			82	6.90%	82	15.39%
23			118	9.92%	118	25.32%
24	87	7.32%	61	5.13%	148	37.76%
25	78	6.56%	40	3.36%	118	
26	77	6.48%	26	2.19%	103	56.35%
27	63	5.30%	13	1.09%	76	62.74%
28	53	4.46%	1	0.08%	54	
29	47	3.95%	3	0.25%	50	71.49%
30	36	3.03%	1	0.08%	37	74.60%
31	46	3.87%		0.00%	46	78.47%
32	43	3.62%		0.00%	43	
33	38	3.20%		0.00%	38	
34	37	3.11%		0.00%		88.39%
35	25	2.10%		0.00%	25	
36	26	2.19%		0.00%	26	
37	29	2.44%		0.00%	29	
38	18	1.51%			18	
39	16	1.35%			16	
40	6	0.50%			6	
41	5	0.42%			5	
42	9	0.76%			9	
43	2	0.17%			2	
44	2	0.17%			2	100.00%
45		0.00%			0	
	743	62.49%	446	37.51%		

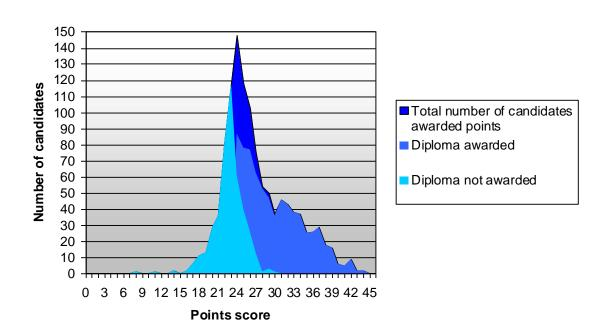


# 25 Diploma score distribution: diploma and retake candidates (D+R) and retake candidates only (R) May 2010

Graph 25.1 Number of diploma and retake candidates with diplomas awarded and diplomas not awarded per points score May 2010



Graph 25.2 Number of retake candidates only with diplomas awarded and diplomas not awarded per points score May 2010

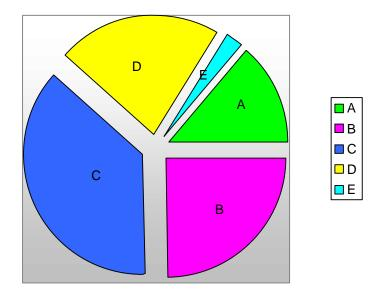




### 26 Extended essay results May 2010

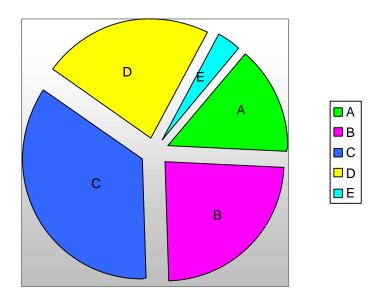
EE grade awarded per subject group	A	В	С	D	E	Total of candidates awarded grade	Total of all registered candidates	Percentage of candidates awarded grade
Group 1	1,615	2,222	2,589	1,215	80	7,721	7,773	99.33%
Group 2	640	754	928	510	25	2,857	2,882	99.13%
Group 3	2,592	5,594	9,177	5,692	677	23,732	23,943	99.12%
Group 4	762	1,676	2,646	1,811	188	7,083	7,148	99.09%
Group 5	149	239	497	292	56	1,233	1,247	98.88%
Group 6	662	883	1,285	714	60	3,604	3,636	99.12%
PS	128	222	195	79	4	628	632	99.37%
SBS	96	232	343	215	9	895	901	99.33%
Total	6,644	11,822	17,660	10,528	1,099			
Percentage of candidates awarded a particular grade	13.91%	24.76%	36.98%	22.05%	2.30%	47753	48162	99.15%

Graph 26.1 Percentage of grades awarded: extended essay May 2010





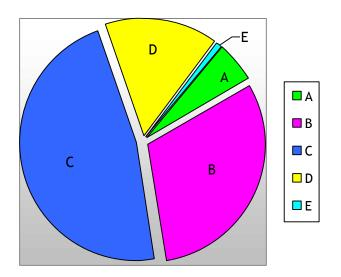
Graph 26.2 Percentage of grades awarded: extended essay May 2009



### 27 Theory of knowledge results May 2010

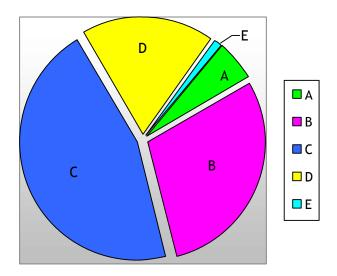
TOK grade awarded	A	В	С	D	E	Total of candidates awarded grade	Total of all registered candidates	Percentage of candidates awarded grade
Number of candidates awarded grade	2,571	14,646	22,274	7,397	335			
Percentage of candidates awarded grade	5.44%	31.01%	47.17%	15.66%	0.71%	47,223	48,296	97.78%

Graph 27.1 Percentage of grades awarded: theory of knowledge May 2010





Graph 27.2 Percentage of grades awarded: theory of knowledge May 2009

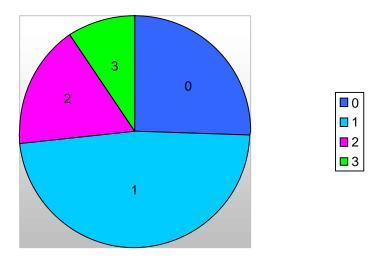


### 28 Distribution of additional points May 2006-May 2010

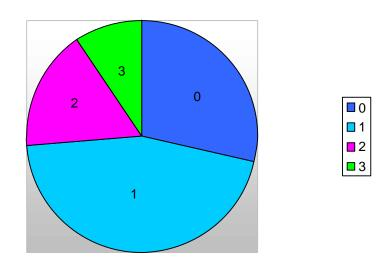
Addi	tional points	0	1	2	3	Total	Mean points
May 2006	Number of candidates awarded	9,714	14,132	4,873	2,734	31,453	1.02
Way 2000	Percentage of candidates awarded	30.88%	44.93%	15.49%	8.69%	100.00%	1.02
May 2007	Number of candidates awarded	11,115	15,976	5,296	2,862	35,249	1.00
May 2007	Percentage of candidates awarded	31.53%	45.32%	15.02%	8.12%	100.00%	1.00
May 2000	Number of candidates awarded	12,715	17,739	5,556	3,169	39,179	0.00
May 2008	Percentage of candidates awarded	32.45%	45.28%	14.18%	8.09%	100.00%	0.98
May 2000	Number of candidates awarded	12,671	19,852	7,512	4,210	44,245	4.07
May 2009	Percentage of candidates awarded	28.64%	44.87%	16.98%	9.52%	100.00%	1.07
May 2010	Number of candidates awarded	12,246	23,029	8,225	4,549	48,049	1.11
Way 2010	Percentage of candidates awarded	25.49%	47.93%	17.12%	9.47%	100.00%	1.11



Graph 28.1 Distribution of additional points May 2010



Graph 28.2 Distribution of additional points May 2009



### 29 Mean points score worldwide May 2006-May 2010

Mean score per	May 2006	May 2007	May 2008	May 2009	May 2010
examination session	29.89	29.56	29.57	29.51	29.55

### 30 Mean grade worldwide May 2006-May 2010

Mean grade per	May 2006	May 2007	May 2008	May 2009	May 2010
examination session	4.74	4.68	4.69	4.66	4.65



#### 31 Pass rate worldwide May 2006-May 2010

Pass rate per examination	May 2006	May 2007	May 2008	May 2009	May 2010
session	80.35%	78.78%	79.02%	78.71%	78.06%

# Number of diplomas and bilingual diplomas awarded May 2006–May 2010

Examination session	Number of bilingual diplomas awarded	Number of all diplomas awarded (includes bilingual diplomas)	Percentage of bilingual diplomas out of all diplomas awarded		
May 2006	7,909	25,601	30.89%		
May 2007	8,609	28,078	30.66%		
May 2008	9,721	31,285	31.07%		
May 2009	10,930	35,181	31.07%		
May 2010	11,712	37,920	30.89%		

#### 33 Number of diplomas awarded by IB region May 2010

Number of bilingual	IBAEM	IBAP	IBA	Total	
diplomas awarded	7,150	2,126	2,436	11,712	
Number of all diplomas awarded (includes bilingual diplomas)	14,248	6,022	17,650	37,920	

#### 34 Percentage of diploma candidates scoring 45 points May 2000-May 2010

Candidates	May 2000	May 2001	May 2002	May 2003	May 2004	May 2005	May 2006	May 2007	May 2008	May 2009	May 2010
scoring 45	0.19%	0.21%	0.20%	0.22%	0.21%	0.24%	0.27%	0.18%	0.19%	0.19%	0.20%

Graph 34.1 Percentage of candidates scoring 45 points May 2000 - May 2010

