

The IB Diploma Programme statistical bulletin, May 2009 examination session

Published in November 2009

International Baccalaureate
Peterson House, Malthouse Avenue, Cardiff Gate
Cardiff, Wales CF23 8GL
United Kingdom
Phone: + 44 29 2954 7777

Fax: + 44 29 2054 7778

Website: www.ibo.org

© International Baccalaureate Organization 2009

Statistical queries should be directed to the Management Information Coordinator:

Phone: +44 29 2054 7657 Fax: +44 29 2054 7778 Email: statistics@ibo.org



Contents

| Table | es and graphs | Page |
|-------|--|------|
| Index | : key to abbreviations | 4 |
| PART | A: general school statistics | 5–7 |
| 1 | Number of schools following the Diploma Programme 2005–2009 | 5 |
| 2 | Number and percentage of schools following the Diploma Programme by working language 2005–2009 | 6 |
| 3 | Number and percentage of schools following the Diploma Programme by IB region 2005–2009 | 7 |
| PART | B: registration statistics | 8–27 |
| 4 | Number of schools registering candidates May 2005–May 2009 | 8 |
| 5 | Number of May session schools registering candidates May 2005–May 2009 | 8 |
| 6 | Number of schools registering candidates by working language May 2005–May 2009 | 9 |
| 7 | Number and percentage of schools registering candidates by IB region May 2005–May 2009 | 10 |
| 8 | Number of candidates registered by category May 2005–May 2009 | 11 |
| 9 | Number of candidates registered by gender May 2005–May 2009 | 13 |
| 10 | Number of candidates registered by IB region May 2005–May 2009 | 14 |
| 11 | Number of candidates registered by category, gender and IB region May 2009 | 15 |
| 12 | Summary of Diploma Programme examination entries: schools with registered candidates May 1975–May 2009 | 16 |
| 13 | Number of schools that registered a particular number of candidates May 2005 –May 2009 | 18 |
| 14 | Subject registration summary May 2009 | 19 |
| 15 | Subject group registrations May 2005–May 2009 | 19 |
| 16 | Additional Diploma Programme requirements: extended essay and theory of knowledge May 2009 | 20 |
| 17 | Subject registration summary: extended essay by subject group May 2009 | 20 |
| 18 | Subject registration summary: theory of knowledge by language May 2009 | 21 |
| 19 | Nationalities of candidates registered May 2009 | 22 |



| 20 | Number of countries represented by examination session May 2005–May 2009 | 25 |
|------|---|-------|
| 21 | Number of candidates registered by country May 2009 | 26 |
| PART | C: results statistics | 28–42 |
| 22 | Analysis of examination results by subject and level May 2009 | 28 |
| 23 | Diploma and retake candidates (D+R): distribution of points totals May 2009 | 36 |
| 24 | Retake candidates only (R): distribution of points totals May 2009 | 37 |
| 25 | Diploma score distribution: diploma and retake candidates (D+R) and retake candidates only (R) May 2009 | 38 |
| 26 | Extended essay results May 2009 | 39 |
| 27 | Theory of knowledge results May 2009 | 40 |
| 28 | Distribution of additional points May 2005–May 2009 | 41 |
| 29 | Mean points score worldwide May 2005-May 2009 | 42 |
| 30 | Mean grade worldwide May 2005-May 2009 | 42 |
| 31 | Pass rate worldwide May 2005–May 2009 | 43 |
| 32 | Number of diplomas and bilingual diplomas awarded May 2005–May 2009 | 43 |
| 33 | Number of diplomas awarded by IB region May 2009 | 43 |
| 34 | Number of candidates scoring 45 points May 1999-May 2009 | 43 |
| 35 | Number of candidates scoring 45 points by IB region May 1999-May 2009 | 44 |
| 36 | Number of candidates scoring 45 points by IB gender May 1999-May 2009 | 44 |



Index: key to abbreviations

Categories of registration

Diploma Programme candidates must register in one of four categories. These are identified by one of the following letters.

- **D Diploma:** candidates intending to complete the requirements for the award of an IB diploma.
- **Retake:** previous IB diploma candidates who are seeking to improve their results. The highest grade obtained for a subject will contribute towards the IB diploma.
- **C Certificate**: candidates taking one or more subjects who are not seeking the award of the IB diploma.
- A **Anticipated:** candidates intending to complete the requirements for one or two standard level subjects (excluding languages *ab initio* and pilot subjects) at the end of their first year of the Diploma Programme. They must complete all remaining IB diploma requirements in the corresponding examination session in the following year.

IB regions

Schools that are authorized to offer the IB Diploma Programme are grouped by geographical region. The abbreviations used in the tables are the codes describing the following geographical regions:

IBAEM IB Africa, Europe and the Middle East

IBAP IB Asia-Pacific

IBA IB Latin America, North America and the Caribbean

Other abbreviations

HL Higher level
SL Standard level
EE Extended essay
TOK Theory of knowledge

PS Pilot subjects

SBS School-based syllabuses



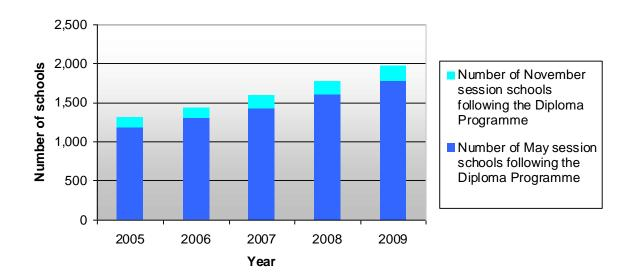
PART A: general school statistics

1 Number of schools following the Diploma Programme 2005–2009

| Number of schools following the Diploma Programme* | 2005 | 2006 | 2007 | 2008 | 2009 |
|--|-------|-------|-------|-------|-------|
| May session schools | 1,179 | 1,298 | 1,428 | 1,601 | 1,776 |
| November session schools | 135 | 143 | 160 | 169 | 193 |
| Total | 1,314 | 1,441 | 1,588 | 1,770 | 1,969 |

^{*}as of 31 May each year

Graph 1.1 Number of schools following the Diploma Programme 2005–2009



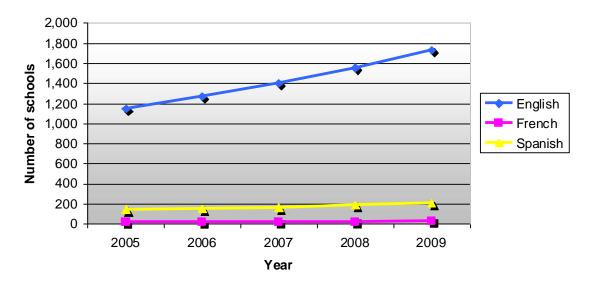


2 Number and percentage of schools following the Diploma Programme by working language 2005–2009

| Number of schools following the Diploma Programme by working language* | 2005 | 2006 | 2007 | 2008 | 2009 |
|---|-------|-------|-------|-------|-------|
| English | 1,150 | 1,269 | 1,403 | 1,556 | 1,733 |
| French | 18 | 18 | 19 | 21 | 28 |
| Spanish | 146 | 154 | 166 | 193 | 208 |
| Total | 1,314 | 1,441 | 1,588 | 1,770 | 1969 |

^{*}as of 31 May each year

Graph 2.1 Number of schools following the Diploma Programme by working language 2005–2009



| Percentage of schools following the Diploma Programme by working language* | 2005 | 2006 | 2007 | 2008 | 2009 |
|--|--------|--------|--------|--------|--------|
| English | 87.52% | 88.06% | 88.35% | 87.91% | 88.01% |
| French | 1.37% | 1.25% | 1.20% | 1.19% | 1.42% |
| Spanish | 11.11% | 10.69% | 10.45% | 10.90% | 10.57% |

^{*}as of 31 May each year

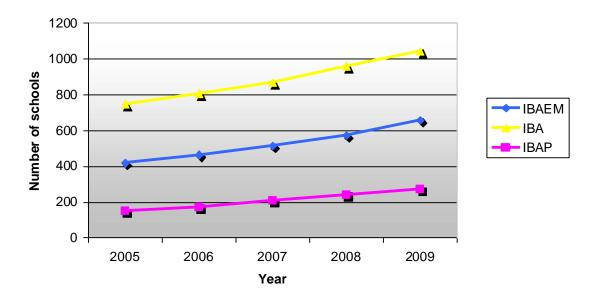


Number and percentage of schools following the Diploma Programme by IB region 2005–2009

| Number of schools following the Diploma Programme by IB region* | 2005 | 2006 | 2007 | 2008 | 2009 |
|---|-------|-------|-------|-------|-------|
| IBAEM | 417 | 463 | 515 | 571 | 656 |
| IBAP | 148 | 172 | 206 | 240 | 270 |
| IBA | 749 | 806 | 867 | 959 | 1,043 |
| Total | 1,314 | 1,441 | 1,588 | 1,770 | 1,969 |

^{*}as of 31 May each year

Graph 3.1 Number of schools following the Diploma Programme by IB region 2005–2009



| Percentage of schools following the Diploma Programme by IB region* | 2005 | 2006 | 2007 | 2008 | 2009 |
|---|--------|--------|--------|--------|--------|
| IBAEM | 31.74% | 32.13% | 32.43% | 32.26% | 33.32% |
| IBAP | 11.26% | 11.94% | 12.97% | 13.56% | 13.71% |
| IBA | 57.01% | 55.93% | 54.59% | 54.18% | 52.97% |

^{*}as of 31 May each year

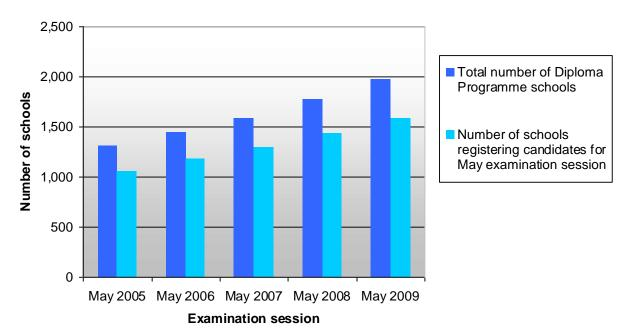


PART B: registration statistics

4 Number of schools registering candidates May 2005–May 2009

| Number of schools registering candidates | May 2005 | May 2006 | May 2007 | May 2008 | May 2009 |
|--|----------|----------|----------|----------|----------|
| | 1,059 | 1,178 | 1,289 | 1,432 | 1582 |
| Percentage of total number of schools | 80.59% | 81.75% | 81.17% | 80.90% | 80.35% |

Graph 4.1 Number of schools registering candidates May 2005–May 2009



Number of May session schools registering candidates May 2005–May 2009

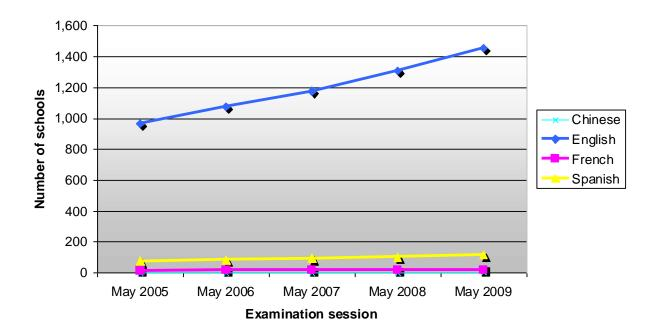
| Number of May session schools registering candidates | May 2005 | May 2006 | May 2007 | May 2008 | May 2009 |
|---|----------|----------|----------|----------|----------|
| | 1,010 | 1,123 | 1,239 | 1,373 | 1,519 |
| Total number of May session schools | 1,179 | 1,298 | 1,428 | 1,601 | 1,776 |
| Percentage of all May session schools | 85.67% | 86.52% | 86.76% | 85.76% | 85.53% |



Number of schools registering candidates by working language May 2005–May 2009

| Number of schools registering candidates by working language | May 2005 | May 2006 | May 2007 | May 2008 | May 2009 |
|--|----------|----------|----------|----------|----------|
| English | 968 | 1,078 | 1,177 | 1,311 | 1448 |
| French | 15 | 17 | 18 | 18 | 19 |
| Spanish | 76 | 83 | 94 | 103 | 115 |
| Total | 1,059 | 1,178 | 1,289 | 1,432 | 1582 |

Graph 6.1 Number of schools registering candidates by working language May 2005–May 2009

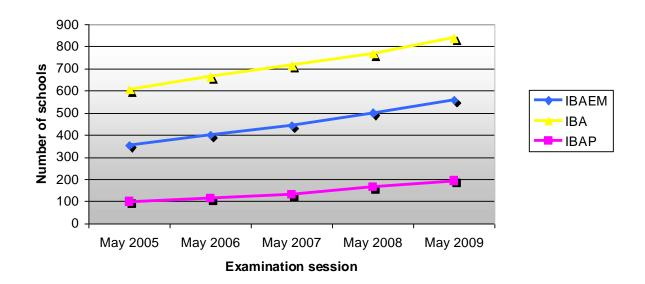




7 Number and percentage of schools registering candidates by IB region May 2005–May 2009

| Number of schools registering candidates by IB region | May 2005 | May 2006 | May 2007 | May 2008 | May 2009 |
|---|----------|----------|----------|----------|----------|
| IBAEM | 355 | 401 | 443 | 500 | 558 |
| IBAP | 99 | 114 | 131 | 165 | 193 |
| IBA | 605 | 663 | 715 | 767 | 839 |
| Total | 1,059 | 1,178 | 1,289 | 1,432 | 1,590 |

Graph 7.1 Number of schools registering candidates by IB region May 2005– May 2009



| Percentage of schools registering candidates by IB region | May 2005 | May 2006 | May 2007 | May 2008 | May 2009 |
|---|----------|----------|----------|----------|----------|
| IBAEM | 33.52% | 34.04% | 34.37% | 34.92% | 35.09% |
| IBAP | 9.35% | 9.68% | 10.16% | 11.52% | 12.14% |
| IBA | 57.13% | 56.28% | 55.47% | 53.56% | 52.77% |

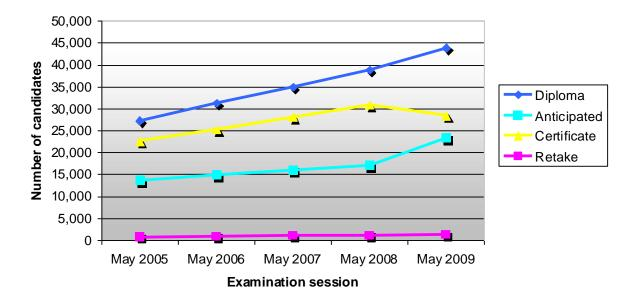


8 Number of candidates registered by category May 2005–May 2009

| Number of candidates registered by category | May 2005 | May 2005 May 2006 May 2007 | | May 2008 | May 2009 | |
|---|----------|----------------------------|--------|----------|----------|--|
| Diploma | 27,249 | 31,249 | 34,912 | 38,842 | 43,881 | |
| Retake | 722 | 877 | 991 | 1,072 | 1,249 | |
| Certificate | 22,597 | 25,272 | 28,119 | 30,821 | 28,386* | |
| Anticipated | 13,513 | 14,772 | 15,912 | 17,039 | 23,260* | |
| Total | 64,081 | 72,170 | 79,934 | 87,777 | 96,776 | |

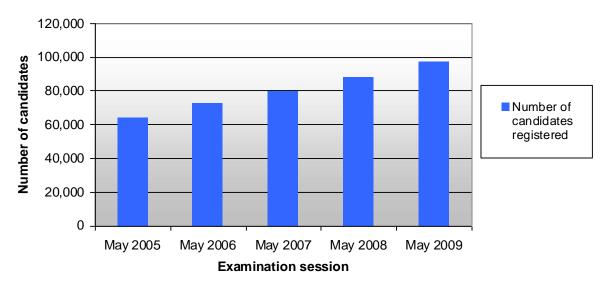
^{*} Please note: Anticipated candidates are allowed to change their category to certificate and this will affect these figures.

Graph 8.1 Number of candidates registered by category May 2005–May 2009





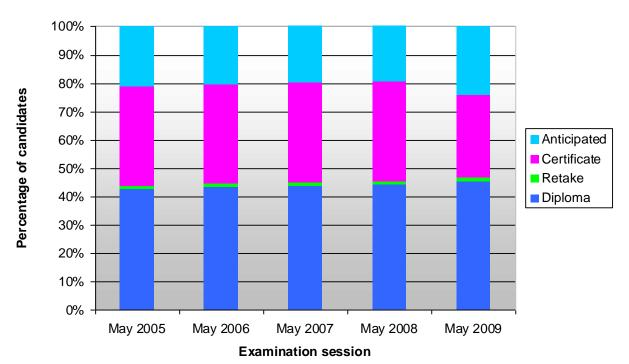
Graph 8.2 Number of candidates registered May 2005–May 2009



| Percentage of candidates registered by category | May 2005 | May 2006 | May 2007 | May 2008 | May 2009 |
|---|----------|----------|----------|----------|----------|
| Diploma | 42.52% | 43.30% | 43.68% | 44.25% | 45.34% |
| Retake | 1.13% | 1.22% | 1.24% | 1.22% | 1.29% |
| Certificate | 35.26% | 35.02% | 35.18% | 35.11% | 29.34%* |
| Anticipated | 21.09% | 20.47% | 19.91% | 19.42% | 24.03%* |

^{*} Please note: Anticipated candidates are allowed to change their category to certificate and this will affect these figures.

Graph 8.3 Percentages of candidates registered May 2005–May 2009

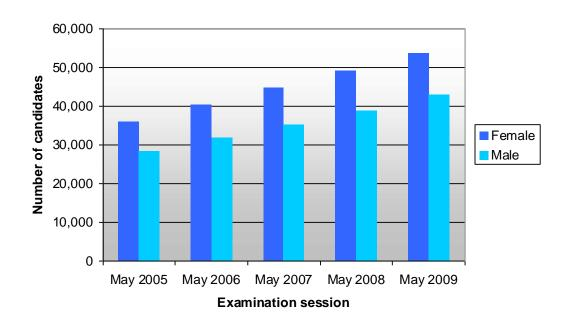




9 Number of candidates registered by gender May 2005-May 2009

| Number of candidates registered by gender | May 2005 | May 2006 | May 2007 | May 2008 | May 2009 |
|--|----------|----------|----------|----------|----------|
| Female | 35,824 | 40,285 | 44,833 | 49,002 | 53,706 |
| Male | 28,257 | 31,885 | 35,101 | 38,775 | 43,070 |
| Total | 64,081 | 72,170 | 79,934 | 87,777 | 96,776 |

Graph 9.1 Number of candidates registered by gender May 2005–May 2009



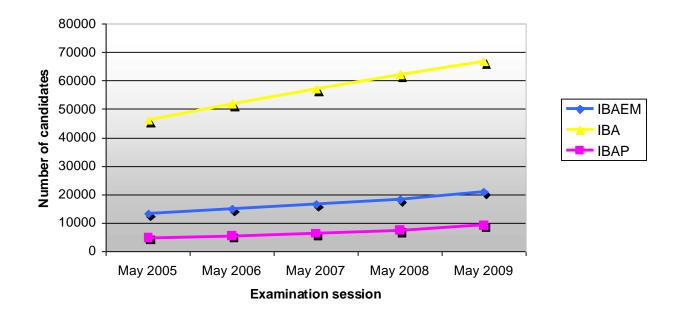
| Percentage of candidates registered by gender | May 2005 | May 2006 | May 2007 | May 2008 | May 2009 |
|---|----------|----------|----------|----------|----------|
| Female | 55.90% | 55.82% | 56.09% | 55.83% | 55.50% |
| Male | 44.10% | 44.18% | 43.91% | 44.17% | 44.50% |



10 Number of candidates registered by IB region May 2005–May 2009

| Number of candidates registered by IB region | May 2005 | May 2006 | May 2007 | May 2008 | May 2009 |
|---|----------|----------|----------|----------|----------|
| IBAEM | 13,221 | 14,884 | 16,533 | 18,214 | 20,852 |
| IBAP | 4,782 | 5,382 | 6,240 | 7,357 | 9,130 |
| IBA | 46,078 | 51,904 | 57,161 | 62,206 | 66,794 |
| Total | 64,081 | 72,170 | 79,934 | 87,777 | 96,776 |

Graph 10.1 Number of candidates registered by IB region May 2005–May 2009



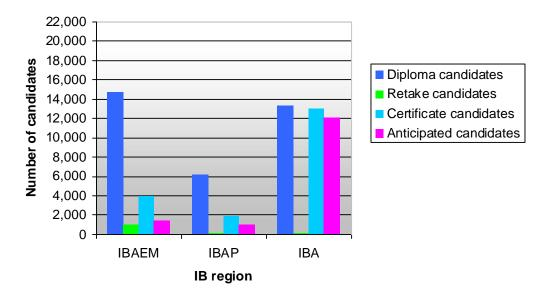
| Percentage of candidates registered by IB region | May 2005 | May 2006 | May 2007 | May 2008 | May 2009 | |
|---|----------|----------|----------|----------|----------|--|
| IBAEM | 20.63% | 20.62% | 20.68% | 20.75% | 21.55% | |
| IBAP | 7.46% | 7.46% | 7.81% | 8.38% | 9.43% | |
| IBA | 71.91% | 71.92% | 71.51% | 70.87% | 69.02% | |



11 Number of candidates registered by category, gender and IB region May 2009

| IB | | Number of candid | lates registered | Total number of | Regional |
|---------|-------------|-----------------------------|---|-----------------|------------------------|
| region | Category | Number of female candidates | Number of female candidates Number of male candidates | | Category Percentage |
| | Diploma | 7,903 | 6,788 | 14,691 | 70.45% |
| IBAEM | Retake | 463 | 497 | 960 | 4.60% |
| IDALIVI | Certificate | 1833 | 2030 | 3863 | 18.53% |
| | Anticipated | 703 | 635 | 1338 | 6.42% |
| | | 52.28% | 47.72% | 20,852 | |
| | Diploma | 3,015 | 3,174 | 6,189 | 67.79% |
| IBAP | Retake | 49 | 84 | 133 | 1.46% |
| IDAF | Certificate | 866 | 959 | 1,825 | 19.99% |
| | Anticipated | 475 | 508 | 983 | 10.77% |
| | | 48.25% | 51.75% | 9,130 | |
| | Diploma | 13,268 | 9,733 | 23,001 | 34.44% |
| IBA | Retake | 86 | 70 | 156 | 0.23% |
| IDA | Certificate | 13,013 | 9685 | 22,698 | 33.98% |
| | Anticipated | 12,033 | 8906 | 20,939 | 31.35% |
| | | 57.49% | 42.51% | 66,794 | |
| Total | | 53,707 | 43,069 | 96,776 | |

Graph 11.1 Number of candidates registered by category and IB region May 2009



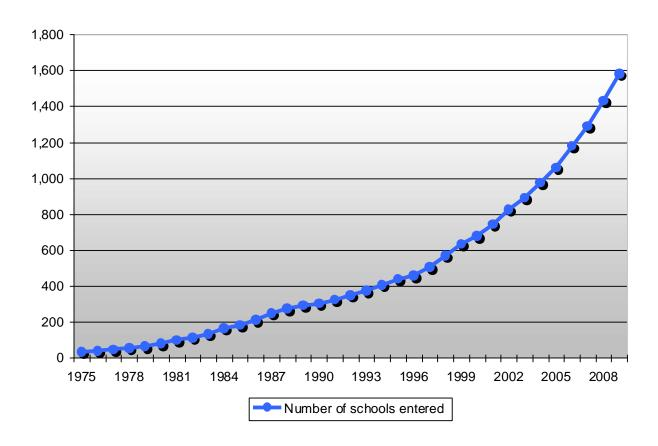


12 Summary of Diploma Programme examination entries: schools with registered candidates May 1975–May 2009

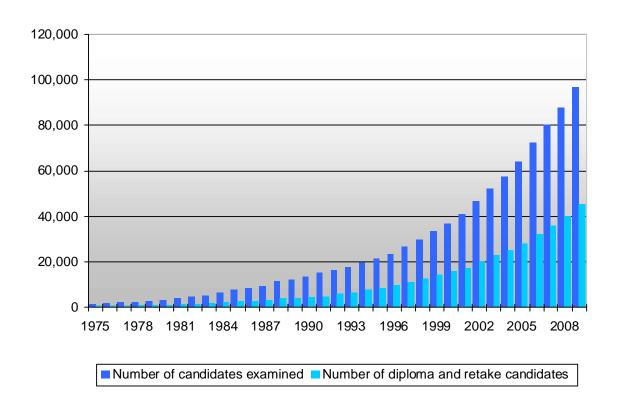
| Year | Number of schools entered | Percentage of increase | Number of candidates examined | Percentage of increase | Average number of candidates per school | Number of diploma and retake candidates | Average number of diploma and retake candidates per school |
|------|---------------------------|------------------------|-------------------------------|------------------------|--|--|---|
| 1975 | 30 | 30% | 1,217 | 19% | 40.6 | 377 | 12.6 |
| 1976 | 37 | 23% | 1,600 | 31% | 43.2 | 567 | 15.3 |
| 1977 | 44 | 19% | 1,966 | 23% | 44.7 | 644 | 14.6 |
| 1978 | 52 | 18% | 2,222 | 13% | 42.7 | 680 | 13.1 |
| 1979 | 61 | 17% | 2,479 | 12% | 40.6 | 835 | 13.7 |
| 1980 | 76 | 25% | 2,845 | 15% | 37.4 | 1,005 | 13.2 |
| 1981 | 96 | 26% | 3,719 | 31% | 38.7 | 1,244 | 13.0 |
| 1982 | 111 | 16% | 4,644 | 25% | 41.8 | 1,505 | 13.6 |
| 1983 | 131 | 18% | 5,021 | 8% | 38.3 | 1,603 | 12.2 |
| 1984 | 163 | 24% | 6,385 | 27% | 39.2 | 2,183 | 13.4 |
| 1985 | 180 | 10% | 7,606 | 19% | 42.3 | 2,440 | 13.6 |
| 1986 | 209 | 16% | 8,389 | 10% | 40.1 | 2,679 | 12.8 |
| 1987 | 246 | 18% | 9,387 | 12% | 38.2 | 2,942 | 12.0 |
| 1988 | 270 | 10% | 11,233 | 20% | 41.6 | 3,564 | 13.2 |
| 1989 | 291 | 8% | 11,946 | 6% | 41.1 | 3,904 | 13.4 |
| 1990 | 301 | 3% | 13,321 | 12% | 44.3 | 4,287 | 14.2 |
| 1991 | 322 | 7% | 14,749 | 11% | 45.8 | 4,811 | 14.9 |
| 1992 | 346 | 7% | 16,078 | 9% | 46.5 | 5,693 | 16.5 |
| 1993 | 370 | 7% | 17,552 | 9% | 47.4 | 6,432 | 17.4 |
| 1994 | 405 | 9% | 19,509 | 11% | 48.2 | 7,331 | 18.1 |
| 1995 | 437 | 8% | 21,361 | 9% | 48.9 | 8,403 | 19.2 |
| 1996 | 455 | 4% | 23,448 | 10% | 51.5 | 9,396 | 20.7 |
| 1997 | 502 | 10% | 26,570 | 13% | 52.9 | 10,868 | 21.6 |
| 1998 | 568 | 13% | 29,505 | 11% | 51.9 | 12,476 | 22.0 |
| 1999 | 631 | 11% | 33,143 | 12% | 52.5 | 14,001 | 22.2 |
| 2000 | 678 | 7% | 36,758 | 11% | 54.2 | 15,592 | 23.0 |
| 2001 | 743 | 10% | 40,579 | 10% | 54.6 | 16,880 | 22.7 |
| 2002 | 825 | 11% | 46,659 | 15% | 56.6 | 19,796 | 24.0 |
| 2003 | 890 | 8% | 52,110 | 12% | 58.6 | 22,662 | 25.5 |
| 2004 | 974 | 9% | 57,230 | 10% | 58.8 | 25,111 | 25.8 |
| 2005 | 1,059 | 9% | 64,081 | 12% | 60.5 | 27,971 | 26.4 |
| 2006 | 1,178 | 11% | 72,170 | 13% | 61.3 | 32,126 | 27.3 |
| 2007 | 1,289 | 9% | 79,934 | 11% | 62.0 | 35,903 | 30.2 |
| 2008 | 1,432 | 11% | 87,777 | 10% | 61.3 | 39,914 | 30.4 |
| 2009 | 1,582 | 10% | 96,776 | 10% | 61.2 | 45,130 | 31.3 |



Graph 12.1 Summary of Diploma Programme examination entries: schools with candidates registered May 1975–May 2009



Graph 12.2 Summary of Diploma Programme examination entries: total number of candidates registered; number of diploma and retake candidates registered May 1975–May 2009

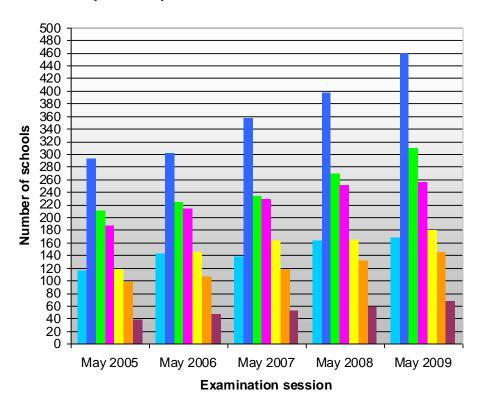




Number of schools that registered a particular number of candidates May 2005–May 2009

| Number of schools that registered a particular number of candidates | May 2005 | May 2006 | May 2007 | May 2008 | May 2009 |
|--|----------|----------|----------|----------|----------|
| 1–10 candidates | 115 | 142 | 138 | 162 | 167 |
| 11–30 candidates | 292 | 302 | 357 | 397 | 459 |
| 31–50 candidates | 211 | 224 | 233 | 268 | 309 |
| 51–80 candidates | 187 | 213 | 229 | 251 | 256 |
| 81–120 candidates | 118 | 145 | 162 | 164 | 179 |
| 121–200 candidates | 98 | 106 | 117 | 131 | 145 |
| Over 200 candidates | 38 | 46 | 53 | 59 | 67 |
| Total | 1,059 | 1,178 | 1,289 | 1,432 | 1582 |

Graph 13.1 Number of schools that registered a particular number of candidates May 2005–May 2009



Number of schools that registered 1–10 candidates
 Number of schools that registered 11–30 candidates
 Number of schools that registered 31–50 candidates
 Number of schools that registered 51–80 candidates
 Number of schools that registered 81–120 candidates
 Number of schools that registered 121–200 candidates
 Number of schools that registered over 200 candidates



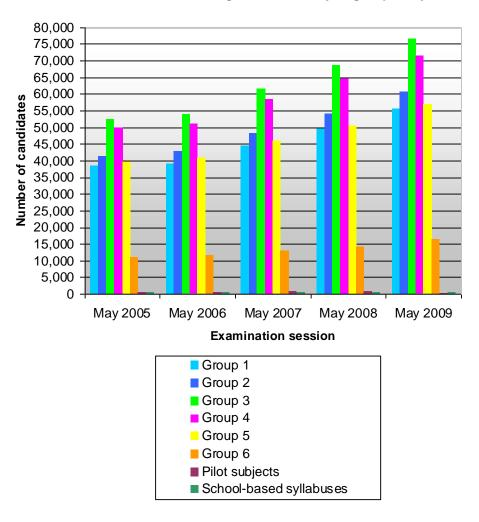
14 Subject registration summary May 2009

| Cubings | | | Subjec | | Number of subjects | | | | |
|------------------|---------|--------|---------|---------|--------------------|---------|-----------------|----------------|-------|
| Subject group | English | French | Spanish | German* | Portuguese* | Total | Higher level | Standard level | Total |
| Group 1 | _ | _ | _ | _ | _ | 55,416 | 45 | 72 | 117 |
| Group 2 | _ | _ | _ | _ | _ | 60,692 | 35 | 47 | 82 |
| Group 3 | 72,582 | 665 | 3,213 | 119 | 0 | 76,579 | 9 | 11 | 20 |
| Group 4 | 67,901 | 698 | 2,866 | 119 | 0 | 71,584 | 4 | 5 | 9 |
| Group 5 | 53,952 | 529 | 2,592 | 0 | 0 | 57,073 | 2 | 4 | 6 |
| Group 6 | 15,648 | 32 | 883 | 0 | 0 | 16,563 | 4 | 4 | 8 |
| PS | 346 | 0 | 0 | 0 | 0 | 346 | 1 | 3 | 4 |
| SBS | 677 | 0 | 0 | 0 | 41 | 718 | 0 | 14 | 14 |
| Totals | 211,106 | 1,924 | 9,554 | 238 | 41 | 338,971 | 100 | 160 | 260 |

^{*}Subject registration in German is only allowed for History and Biology, and in Portuguese for SBS.

15 Subject group registrations May 2005–May 2009

Graph 15.1 Number of candidates registered for subject groups May 2004–May 2008





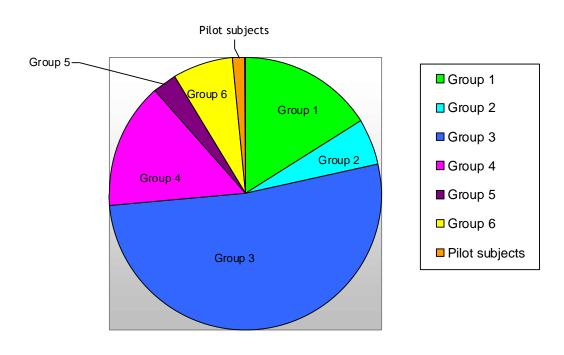
16 Additional Diploma Programme requirements: extended essay and theory of knowledge May 2005–2009

| Number of candidates registered for extended essay and theory of knowledge | May 2005 | May 2006 | May 2007 | May 2008 | May 2009 |
|--|----------|----------|----------|----------|----------|
| Extended essay | 28,069 | 32,068 | 35,828 | 39,827 | 45,403 |
| Theory of knowledge | 27,487 | 31,576 | 35,227 | 39,240 | 44,204 |

17 Subject registration summary: extended essay by subject group May 2009

| Number of EE candidates registered for | Group 1 | Group 2 | Group 3 | Group 4 | Group 5 | Group 6 | Pilot subjects | Total |
|---|---------|---------|---------|---------|---------|---------|-------------------|---------|
| a particular subject group | 7,317 | 2,580 | 23,481 | 6,912 | 1,168 | 3,371 | 574 | 45,403 |
| Percentage of EE candidates registered for a particular subject group | 16.12% | 5.68% | 51.72% | 15.22% | 2.57% | 7.42% | 1.26% | 100.00% |

Graph 17.1 Subject registration summary: extended essay by subject group May 2009

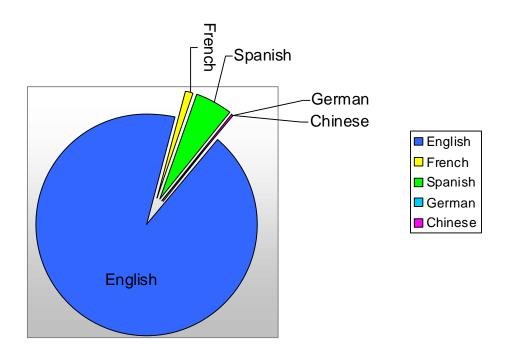




18 Subject registration summary: theory of knowledge by language May 2009

| Theory of knowledge registration by language | English | French | Spanish | German | Chinese | Total |
|--|---------|--------|---------|--------|---------|---------|
| Number of candidates registered | 41,149 | 475 | 2,464 | 13 | 103 | 44,204 |
| Percentage of candidates registered | 93.09% | 1.07% | 5.57% | 0.03% | 0.23% | 100.00% |

Graph 18.1 Subject registration summary: theory of knowledge by language May 2009





19 Nationalities of candidates registered May 2009

| Country name | Number of candidates | Country name | Number of candidates |
|---------------------------------------|----------------------|---------------------------|----------------------|
| AFGANISTAN | 178 | CZECH REPUBLIC | 104 |
| ALBANIA | 77 | DENMARK | 318 |
| ALGERIA | 18 | DJIBOUTI | 3 |
| ANGOLA | 13 | DOMINICA | 1 |
| ANTIGUA AND BARBUDA | 1 | DOMINICAN REPUBLIC | 34 |
| ARGENTINA | 195 | ECUADOR | 445 |
| ARMENIA | 20 | EGYPT | 268 |
| AUSTRALIA | 525 | EL SALVADOR | 120 |
| AUSTRIA | 229 | EQUATORIAL GUINEA | 2 |
| AZERBAIJAN | 16 | ERITREA | 13 |
| BAHAMAS | 28 | ESTONIA | 35 |
| BAHRAIN | 142 | ETHIOPIA | 119 |
| BANGLADESH | 101 | FALKLAND ISLANDS | 1 |
| BARBADOS | 4 | FAROE ISLANDS | 1 |
| BELARUS | 26 | FIJI | 10 |
| BELGIUM | 237 | FINLAND | 487 |
| BELIZE | 1 | FRANCE | 517 |
| BENIN | 1 | GABON | 1 |
| BERMUDA | 71 | GAMBIA | 16 |
| BHUTAN | 11 | GEORGIA | 10 |
| BOLIVIA | 62 | GERMANY | 1,646 |
| BOSNIA AND HERZEGOVINA | 138 | GHANA | 118 |
| BOTSWANA | 12 | GREECE | 496 |
| BRAZIL | 420 | GREENLAND | 5 |
| BRITISH INDIAN OCEAN TERRITORY | 5 | GUAM | 1 |
| BRUNEI DARUSSALAM | 20 | GUATEMALA | 34 |
| BULGARIA | 101 | GUINEA | 3 |
| BURKINA FASO | 6 | GUYANA | 10 |
| BURUNDI | 7 | HAITI | 37 |
| CAMBODIA | 24 | HONDURAS | 111 |
| CAMEROON | 17 | HONG KONG | 328 |
| CANADA | 8,886 | HUNGARY | 97 |
| CAPE VERDE | 1 | ICELAND | 36 |
| CAYMAN ISLANDS | 1 | INDIA | 2,054 |
| CHILE | 220 | INDONESIA | 490 |
| CHINA | 1,321 | IRAN, ISLAMIC REPUBLIC OF | 88 |
| COLOMBIA | 769 | IRAQ | 43 |
| CONGO | 8 | IRELAND | 86 |
| CONGO, THE DEMOCRATIC REPUBLIC OF THE | 7 | ISRAEL | 121 |
| COSTA RICA | 114 | ITALY | 525 |
| COTE D'IVOIRE | 10 | JAMAICA | 55 |
| CROATIA | 87 | JAPAN | 563 |
| CUBA | 40 | JORDAN | 345 |
| CYPRUS | 37 | KAZAKHSTAN | 29 |
| KENYA | 166 | PAPUA NEW GUINEA | 2 |

| KOREA, DEMOCRATIC PEOPLE'S 148 PARAGUAY 8 REPUBLIC OF 1,321 PERU 102 KOREA, REPUBLIC OF 1,321 PERU 102 KUWAIT 32 PHILIPPINES 345 KYRGYZSTAN 5 POLAND 767 LAOS 12 PORTUGAL 186 LATVIA 82 PUERTO RICO 23 LEBANON 125 QATAR 48 LESOTHO 81 ROMANIA 109 LIBERIA 8 RUSSIAN FEDERATION 357 LIBERIA 8 RUSSIAN FEDERATION 357 LIBERIA 13 RWANDA 16 LIECHTENTEIN 1 SAINT LUCIA 2 LIECHTENTEIN 1 SAINT LUCIA 2 LIECHTENTEIN 1 SAINT LUCIA 2 LUXEMBOURG 27 SAUDI ARBIA 60 MACCADONIA, THE FORMER YUGOSLAV 49 SERBIA 92 REBIA 92 SERBIA <th>Country name</th> <th>Number of candidates</th> <th>Country name</th> <th>Number of candidates</th> | Country name | Number of candidates | Country name | Number of candidates |
|--|------------------------|----------------------|------------------------------|----------------------|
| KUWAIT 32 PHILIPPINES 346 KYRGYZSTAN 5 POLAND 767 LAOS 12 PORTUGAL 185 LATVIA 82 PUERTO RICO 23 LEBANON 125 QATAR 48 LESOTHO 81 ROMANIA 109 LIBSAN ARAB JAMAHIRIYA 13 RWANDA 16 LIECHTENTEIN 1 SAINT LUCIA 2 LITHUANIA 105 SAMOA 1 LUXEMBOURG 27 SAUDI ARABIA 60 MACAO 3 SENEGAL 35 MACEDONIA THE FORMER YUGOSLAV REPUBLIC 49 SERBIA 92 MALAWI 15 SIRRA LEONE 11 MALAWI 15 SIRRA LEONE 11 MALAWI 15 SICOYAK REPUBLIC 102 MALIA 4 SOLOMAN ISLANDS 1 MALI 4 SOLOMAN ISLANDS 1 MALITILIA 4 SOLOMAN ISLANDS 1 <td></td> <td>148</td> <td>PARAGUAY</td> <td>8</td> | | 148 | PARAGUAY | 8 |
| KYRGYZSTAN 5 POLAND 767 LAOS 12 PORTUGAL 185 LATVIA 82 PUERTO RICO 23 LEBANON 125 QATAR 48 LESOTHO 81 ROMANIA 109 LIBERIA 8 RUSSIAN FEDERATION 357 LIBYAN ARAB JAMAHIRIYA 13 RWANDA 16 LIECHTENSTEIN 1 SAINT LUCIA 2 LIECHTENSTEIN 1 SAINT LUCIA 2 LUXEMBOURG 27 SAUDI ARABIA 60 MACAO 3 SENEGAL 35 MACEDONIA, THE FORMER YUGOSLAY REPUBLIC 35 SERRIA 92 VERPUBLIC OF 5 SIERRA LEONE 11 MALAWI 15 SINGAPORE 244 MALAYSIA 681 SLOVENIA 58 MALI 4 SOLOVAK REPUBLIC 102 MALITA 4 SOLOVAK REPUBLIC 175 MAURITANIA 4 SOLOVAK REPUBL | KOREA, REPUBLIC OF | 1,321 | PERU | 102 |
| LAOS | KUWAIT | 32 | PHILIPPINES | 345 |
| LATVIA 82 PUERTO RICO 23 LEBANON 125 QATAR 48 LESOTHO 81 ROMANIA 109 LIBERIA 8 RUSSIAN FEDERATION 357 LIBYAN ARAB JAMAHRIYA 13 RWANDA 16 LIECHTENSTEIN 1 SAINT LUCIA 2 LIECHTENSTEIN 1 SAINT LUCIA 2 LIUXEMBOURG 27 SAUDI ARABIA 60 MACAO 3 SENEGAL 35 MACEDONIA, THE FORMER YUGOSLAV REPUBLIC OF 49 SERBIA 92 MACEDONIA, THE FORMER YUGOSLAV REPUBLIC 15 SINGAPORE 244 MALDIVIS 15 SINGAPORE 244 MALAWI 15 SINGAPORE 244 MALAWI 15 SINGAPORE 244 MALIA 4 SOLOMAN REPUBLIC 102 MALIA 5 SOMALIA 15 MAURITIUS 38 SPAIN 1,400 MEXICO 2,586 | KYRGYZSTAN | 5 | POLAND | 767 |
| LEBANON 125 QATAR 48 LESOTHO 81 ROMANIA 109 LIBERIA 8 RUSSIAN FEDERATION 357 LIBYAN ARAB JAMAHIRIYA 13 RWANDA 16 LIECHTENSTEIN 1 SAINT LUCIA 2 LITHUANIA 105 SAMOA 1 LUXEMBOURG 27 SAUDI ARABIA 60 MACAO 3 SENEGAL 35 MACEDONIA, THE FORMER YUGOSLAV REPUBLIC OF 49 SERBIA 92 MADAGASCAR 5 SIERRA LEONE 11 MALAWI 15 SINGAPORE 244 MALAYSIA 681 SLOVAK REPUBLIC 102 MALIDIVES 12 SLOVENIA 58 MALIA 4 SOLOMON ISLANDS 1 MALITA 4 SOLOMON ISLANDS 1 MALITA 4 SOLMAIIA 15 MALITA 4 SOLH AFRICA 175 MALITA 4 SOLH AFRICA | LAOS | 12 | PORTUGAL | 185 |
| LESOTHO 81 ROMANIA 109 LIBERIA 8 RUSSIAN FEDERATION 357 LIBYAN ARAB JAMAHIRIYA 13 RWANDA 16 LICHTHONIA 15 SAMOA 1 LITHUANIA 105 SAMOA 1 LITHUANIA 105 SAMOA 1 LIXEMBOURG 27 SAUDI ARABIA 60 MACAO 3 SENEGAL 35 MACAO 3 SERBIA 92 MALORIA 15 SIRGAL 35 MACAGOSCAR 5 SIERRA LEONE 11 MALAWI 15 SINGAPORE 244 MALAYSIA 681 SLOVAK REPUBLIC 102 MALI 4 SOLOMON ISLANDS 1 MALI 4 SOLOMON ISLANDS 1 MALITANIA 4 SOLOMON ISLANDS 1 MALITIUS 38 SPAIN 1,400 MEXICO 2,586 SRI LANKA 66 | LATVIA | 82 | PUERTO RICO | 23 |
| LIBERIA 8 RUSSIAN FEDERATION 357 LIBYAN ARAB JAMAHIRIYA 13 RWANDA 16 LIECHTENSTEIN 1 SAINT LUCIA 2 LITHUANIA 105 SAMOA 1 LUXEMBOURG 27 SAUDI ARABIA 60 MACAO 3 SENEGAL 35 MACEDONIA, THE FORMER YUGOSLAV REPUBLIC OF 49 SERBIA 92 MADAGASCAR 5 SIERRA LEONE 11 MALAWI 15 SINGAPORE 244 MALAYSIA 681 SLOVAK REPUBLIC 102 MALIVIES 12 SLOVENIA 58 MALIA 4 SOLOVENIA 58 MALITA 5 SOMALIA 15 MALITA 4 SOLOVENIA 15 MAURITIUS 38 SPAIN 1,400 MEXICO 2,586 SRI LANKA 66 MOLDOVA, REPUBLIC OF 13 SUDAN 47 MONACO 2 SURINAME | LEBANON | 125 | QATAR | 48 |
| LIBYAN ARAB JAMAHIRIYA 13 RWANDA 16 LIECHTENSTEIN 1 SAINT LUCIA 2 LITHUANIA 105 SAMOA 1 LUXEMBOURG 27 SAUDI ARABIA 60 MACAO 3 SENEGAL 35 MACEDONIA, THE FORMER YUGOSLAY REPUBLIC OF 49 SERBIA 92 MADAGASCAR 5 SIERRA LEONE 11 MALAWI 15 SINGAPORE 244 MALAYSIA 681 SLOVAK REPUBLIC 102 MALIDIVES 12 SLOVENIA 58 MALIA 4 SOLOMON ISLANDS 1 MALITA 5 SOMALIA 15 MAURITANIA 4 SOUTH AFRICA 175 MAURITINIS 38 SPAIN 1,400 MEXICO 2,586 SRI LANKA 66 MOLDOVA, REPUBLIC OF 13 SUDAN 47 MONACO 2 SURINAME 1 MONTENEGRO 6 SWEDEN | LESOTHO | 81 | ROMANIA | 109 |
| LIECHTENSTEIN 1 SAINT LUCIA 2 LITHUANIA 105 SAMOA 1 LUXEMBOURG 27 SAUDI ARABIA 60 MACAO 3 SENEGAL 35 MACEDONIA, THE FORMER YUGOSLAV REPUBLIC OF 49 SERBIA 92 MALAGORACAR 5 SIERRA LEONE 11 MALAWI 15 SINGAPORE 244 MALAWI 15 SINGAPORE 244 MALAYSIA 681 SLOVAK REPUBLIC 102 MALIO 4 SOLOMON ISLANDS 1 MALITA 5 SOMALIA 15 MAURITIUS 38 SPAIN 1,400 MEXICO 2,586 SRI LANKA 66 MOLDOVA, REPUBLIC OF 13 SUDAN 47 MONGOLIA 33 SWAZILAND 4 MOROCO 2 SURINAME 1 MOROCOO 6 SWEDEN 1,129 MOROCAMBIQUE 11 SYRIAN ARAB REPUBLIC | LIBERIA | 8 | RUSSIAN FEDERATION | 357 |
| LITHUANIA 105 SAMOA 1 LUXEMBOURG 27 SAUDI ARABIA 60 MACAO 3 SENEGAL 35 MACEDONIA, THE FORMER YUGOSLAV REPUBLIC OF 49 SERBIA 92 MADAGASCAR 5 SIERRA LEONE 11 MALAWI 15 SINGAPORE 244 MALAYSIA 681 SLOVAK REPUBLIC 102 MALDIVES 12 SLOVENIA 58 MALI 4 SOLOMON ISLANDS 1 MALITA 5 SOMALIA 15 MAURITANIA 4 SOLOMON ISLANDS 1 MAURITIUS 38 SPAIN 1,400 MEXICO 2,586 SRI LANKA 66 MOLDOVA, REPUBLIC OF 13 SUDAN 47 MONACO 2 SURINAME 1 MONTENEGRO 6 SWEDEN 1,129 MOROCCO 56 SWITZERLAND 376 MOZAMBIQUE 11 SYRIAN ARAB REPUBLIC | LIBYAN ARAB JAMAHIRIYA | 13 | RWANDA | 16 |
| LUXEMBOURG 27 SAUDI ARABIA 60 MACAO 3 SENEGAL 35 MACEDONIA, THE FORMER YUGOSLAV REPUBLIC OF 49 SERBIA 92 MADAGASCAR 5 SIERRA LEONE 11 MALAWI 15 SINGAPORE 244 MALAWI 15 SINGAPORE 244 MALAYIA 661 SLOVAR REPUBLIC 102 MALDIVES 12 SLOVENIA 58 MALI 4 SOLOMON ISLANDS 1 MALTA 5 SOMALIA 15 MAURITANIA 4 SOUTH AFRICA 175 MAURITIUS 38 SPAIN 1,400 MEXICO 2,586 SRI LANKA 66 MEXICO 2,586 SRI LANKA 66 MONACO 2 SURINAME 1 MONGOLIA 33 SWAZILAND 4 MONTENEGRO 6 SWEDEN 1,129 MOROCCO 56 SWITZERLAND 376 | LIECHTENSTEIN | 1 | SAINT LUCIA | 2 |
| MACAO 3 SENEGAL 35 MACEDONIA, THE FORMER YUGOSLAV REPUBLIC OF 49 SERBIA 92 MADAGASCAR 5 SIERRA LEONE 11 MALAWI 15 SINGAPORE 244 MALAYSIA 681 SLOVAK REPUBLIC 102 MALDIVES 12 SLOVENIA 58 MALI 4 SOLOMON ISLANDS 1 MALITA 5 SOMALIA 15 MAURITANIA 4 SOLOMAN ISLANDS 1 MAURITUIS 38 SPAIN 1,400 MEXICO 2,586 SRI LANKA 66 MOLDOVA, REPUBLIC OF 13 SUDAN 47 MONACO 2 SURINAME 1 MONTENEGRO 6 SWEDEN 1,129 MOROCCO 56 SWITZERLAND 376 MOZAMBIQUE 11 SYRIAN ARAB REPUBLIC 23 MYANMAR 11 TAIWASIA 6 NEPAL 61 TANZANIA, UNITED REPUBL | LITHUANIA | 105 | SAMOA | 1 |
| MACEDONIA, THE FORMER YUGOSLAV REPUBLIC OF REPUBLIC OF SERBIA 49 SERBIA 92 MADAGASCAR 5 SIERRA LEONE 11 MALAWI 15 SINGAPORE 244 MALAYSIA 681 SLOVAK REPUBLIC 102 MALDIVES 12 SLOVENIA 58 MALI 4 SOLOMON ISLANDS 1 MALTA 5 SOMALIA 15 MAURITANIA 4 SOUTH AFRICA 175 MAURITIUS 38 SPAIN 1,400 MEXICO 2,586 SRI LANKA 66 MEXICO 2,586 SRI LANKA 66 MEXICO 2,586 SRI LANKA 66 MONACO 2 SURINAME 1 MONACO 2 SURINAME 1 MONGOLIA 33 SWAZILAND 4 MOROCO 6 SWEDEN 1,129 MOZAMBIGUE 11 SYRIAN ARAB REPUBLIC 23 MYANMAR 11 TAIWAN | LUXEMBOURG | 27 | SAUDI ARABIA | 60 |
| REPUBLIC OF 49 SERBIA 92 MADAGASCAR 5 SIERRA LEONE 11 MALAWI 15 SINGAPORE 244 MALAYSIA 681 SLOVAK REPUBLIC 102 MALDIVES 12 SLOVENIA 58 MALI 4 SOLOMON ISLANDS 1 MALTA 5 SOMALIA 15 MAURITANIA 4 SOUTH AFRICA 175 MAURITIUS 38 SPAIN 1,400 MEXICO 2,586 SRI LANKA 66 MOLDOVA, REPUBLIC OF 13 SUDAN 47 MONACO 2 SURINAME 1 MONGOLIA 33 SWAZILAND 4 MONTENEGRO 6 SWEDEN 1,129 MOROCCO 56 SWITZERLAND 376 MOZAMBIQUE 11 TAWAN 262 NAMIBIA 18 TIJIKISTAN 6 NETHERLANDS 2,503 THAILAND 384 | MACAO | 3 | SENEGAL | 35 |
| MALAWI 15 SINGAPORE 244 MALAYSIA 681 SLOVAK REPUBLIC 102 MALDIVES 12 SLOVENIA 58 MALI 4 SOLOMON ISLANDS 1 MALTA 5 SOMALIA 15 MAURITANIA 4 SOUTH AFRICA 175 MAURITIUS 38 SPAIN 1,400 MEXICO 2,586 SRI LANKA 66 MOLDOVA, REPUBLIC OF 13 SUDAN 47 MONACO 2 SURINAME 1 MONGOLIA 33 SWAZILAND 4 MONTENEGRO 6 SWEDEN 1,129 MOROCCO 56 SWITZERLAND 376 MOZAMBIQUE 11 SYRIAN ARAB REPUBLIC 23 MYANIMAR 11 TAIWAN 262 NAMIBIA 18 TIJIKISTAN 6 NEPAL 61 TANZANIA, UNITED REPUBLIC OF 115 NETHERLANDS 2,503 THAILAND 384 | | 49 | SERBIA | 92 |
| MALAYSIA 681 SLOVAK REPUBLIC 102 MALDIVES 12 SLOVENIA 58 MALI 4 SOLOMON ISLANDS 1 MALTA 5 SOMALIA 15 MAURITANIA 4 SOUTH AFRICA 175 MAURITIUS 38 SPAIN 1,400 MEXICO 2,586 SRI LANKA 66 MOLDOVA, REPUBLIC OF 13 SUDAN 47 MONACO 2 SURINAME 1 MONITEMEGRO 6 SWEDEN 1,129 MOROCCO 56 SWITZERLAND 376 MOZAMBIQUE 11 SYRIAN ARAB REPUBLIC 23 MYANMAR 11 TAIWAN 262 NAMIBIA 18 TIJIKISTAN 6 NEPAL 61 TANZANIA, UNITED REPUBLIC OF 115 NETHERLANDS 2,503 THAILIAND 384 NETHERLANDS ANTILLES 2 TIMOR-LESTE 7 NEW ZEALAND 127 TOGO | MADAGASCAR | 5 | SIERRA LEONE | 11 |
| MALDIVES 12 SLOVENIA 58 MALI 4 SOLOMON ISLANDS 1 MALTA 5 SOMALIA 15 MAURITANIA 4 SOUTH AFRICA 175 MAURITIUS 38 SPAIN 1,400 MEXICO 2,586 SRI LANKA 66 MCLDOVA, REPUBLIC OF 13 SUDAN 47 MONACO 2 SURINAME 1 MONACO 2 SURINAME 1 MONTENEGRO 6 SWEDEN 1,129 MOROCO 56 SWITZERLAND 376 MOZAMBIQUE 11 SYRIAN ARAB REPUBLIC 23 MYANMAR 11 TAIWAN 262 NAMIBIA 18 TIJIKISTAN 6 NEPAL 61 TANZANIA, UNITED REPUBLIC OF 115 NETHERLANDS 2,503 THAILAND 384 NETHERLANDS ANTILLES 2 TIMOR-LESTE 7 NEW ZEALAND 17 TOGO 21 <td>MALAWI</td> <td>15</td> <td>SINGAPORE</td> <td>244</td> | MALAWI | 15 | SINGAPORE | 244 |
| MALI 4 SOLOMON ISLANDS 1 MALTA 5 SOMALIA 15 MAURITANIA 4 SOUTH AFRICA 175 MAURITIUS 38 SPAIN 1,400 MEXICO 2,586 SRI LANKA 66 MOLDOVA, REPUBLIC OF 13 SUDAN 47 MONACO 2 SURINAME 1 MONACO 2 SURINAME 1 MONGOLIA 33 SWAZILAND 4 MONTENEGRO 6 SWEDEN 1,129 MOROCCO 56 SWITZERLAND 376 MOZAMBIQUE 11 SYRIAN ARAB REPUBLIC 23 MYANMAR 11 TAIWAN 262 NAMIBIA 18 TIJIKISTAN 6 NEPAL 61 TANZANIA, UNITED REPUBLIC OF 115 NETHERLANDS 2,503 THAILAND 384 NETHERLANDS ANTILLES 2 TIMOR-LESTE 7 NEW ZEALAND 127 TOGO 21< | MALAYSIA | 681 | SLOVAK REPUBLIC | 102 |
| MALTA 5 SOMALIA 15 MAURITANIA 4 SOUTH AFRICA 175 MAURITIUS 38 SPAIN 1,400 MEXICO 2,586 SRI LANKA 66 MOLDOVA, REPUBLIC OF 13 SUDAN 47 MONACO 2 SURINAME 1 MONGOLIA 33 SWAZILAND 4 MONTENEGRO 6 SWEDEN 1,129 MOROCCO 56 SWITZERLAND 376 MOZAMBIQUE 11 SYRIAN ARAB REPUBLIC 23 MYANMAR 11 TAIWAN 262 NAMIBIA 18 TIJIKISTAN 6 NETHERLANDS 2,503 THAILAND 384 NETHERLANDS ANTILLES 2,503 THAILAND 384 NETHERLANDS ANTILLES 2 TIMOR-LESTE 7 NEW ZEALAND 127 TOGO 21 NICARAGUA 17 TONGA 1 NIGER 3 TRINIDAD AND TOBAGO <t< td=""><td>MALDIVES</td><td>12</td><td>SLOVENIA</td><td>58</td></t<> | MALDIVES | 12 | SLOVENIA | 58 |
| MAURITANIA 4 SOUTH AFRICA 175 MAURITIUS 38 SPAIN 1,400 MEXICO 2,586 SRI LANKA 66 MOLDOVA, REPUBLIC OF 13 SUDAN 47 MONACO 2 SURINAME 1 MONGOLIA 33 SWAZILAND 4 MONGOCO 6 SWEDEN 1,129 MOROCCO 56 SWITZERLAND 376 MOZAMBIQUE 11 SYRIAN ARAB REPUBLIC 23 MYANMAR 11 TAIWAN 262 NAMIBIA 18 TIJIKISTAN 6 NEPAL 61 TANZANIA, UNITED REPUBLIC OF 115 NETHERLANDS 2,503 THAILAND 384 NETHERLANDS ANTILLES 2 TIMOR-LESTE 7 NEW ZEALAND 127 TOGO 21 NIGARAGUA 17 TONGA 1 NIGER 3 TRINIDAD AND TOBAGO 18 NIGERIA 133 TUNISIA | MALI | 4 | SOLOMON ISLANDS | 1 |
| MAURITIUS 38 SPAIN 1,400 MEXICO 2,586 SRI LANKA 66 MOLDOVA, REPUBLIC OF 13 SUDAN 47 MONACO 2 SURINAME 1 MONGOLIA 33 SWAZILAND 4 MONTENEGRO 6 SWEDEN 1,129 MOROCCO 56 SWITZERLAND 376 MOZAMBIQUE 11 SYRIAN ARAB REPUBLIC 23 MYANMAR 11 TAIWAN 262 NAMIBIA 18 TIJIKISTAN 6 NEPAL 61 TANZANIA, UNITED REPUBLIC OF 115 NETHERLANDS 2,503 THAILAND 384 NETHERLANDS ANTILLES 2 TIMOR-LESTE 7 NEW ZEALAND 127 TOGO 21 NICARAGUA 17 TONGA 1 NIGER 3 TRINIDAD AND TOBAGO 18 NIGERIA 133 TUNISIA 7 NORWAY 576 TURKEY 48 | MALTA | 5 | SOMALIA | 15 |
| MEXICO 2,586 SRI LANKA 66 MOLDOVA, REPUBLIC OF 13 SUDAN 47 MONACO 2 SURINAME 1 MONGOLIA 33 SWAZILAND 4 MONTENEGRO 6 SWEDEN 1,129 MOROCCO 56 SWITZERLAND 376 MOZAMBIQUE 11 SYRIAN ARAB REPUBLIC 23 MYANMAR 11 TAIWAN 262 NAMIBIA 18 TIJIKISTAN 6 NEPAL 61 TANZANIA, UNITED REPUBLIC OF 115 NETHERLANDS 2,503 THAILAND 384 NETHERLANDS ANTILLES 2 TIMOR-LESTE 7 NEW ZEALAND 127 TOGO 21 NICARAGUA 17 TONGA 1 NIGER 3 TRINIDAD AND TOBAGO 18 NIGERIA 133 TUNISIA 7 NORWAY 576 TURKEY 480 OMAN 76 TURKMENISTAN 2< | MAURITANIA | 4 | SOUTH AFRICA | 175 |
| MOLDOVA, REPUBLIC OF 13 SUDAN 47 MONACO 2 SURINAME 1 MONGOLIA 33 SWAZILAND 4 MONTENEGRO 6 SWEDEN 1,129 MOROCCO 56 SWITZERLAND 376 MOZAMBIQUE 11 SYRIAN ARAB REPUBLIC 23 MYANMAR 11 TAIWAN 262 NAMIBIA 18 TIJIKISTAN 6 NEPAL 61 TANZANIA, UNITED REPUBLIC OF 115 NETHERLANDS 2,503 THAILAND 384 NETHERLANDS ANTILLES 2 TIMOR-LESTE 7 NEW ZEALAND 127 TOGO 21 NICARAGUA 17 TONGA 1 NIGER 3 TRINIDAD AND TOBAGO 18 NIGERIA 133 TUNISIA 7 NORWAY 576 TURKEY 480 OMAN 76 TURKEY 480 OMAN 76 TURKMENISTAN 2 | MAURITIUS | 38 | SPAIN | 1,400 |
| MONACO 2 SURINAME 1 MONGOLIA 33 SWAZILAND 4 MONTENEGRO 6 SWEDEN 1,129 MOROCCO 56 SWITZERLAND 376 MOZAMBIQUE 11 SYRIAN ARAB REPUBLIC 23 MYANMAR 11 TAIWAN 262 NAMIBIA 18 TIJIKISTAN 6 NEPAL 61 TANZANIA, UNITED REPUBLIC OF 115 NETHERLANDS 2,503 THAILAND 384 NETHERLANDS ANTILLES 2 TIMOR-LESTE 7 NEW ZEALAND 127 TOGO 21 NICARAGUA 17 TONGA 1 NIGER 3 TRINIDAD AND TOBAGO 18 NIGERIA 133 TUNISIA 7 NORWAY 576 TURKEY 480 OMAN 76 TURKMENISTAN 2 PAKISTAN 225 UGANDA 42 PALAU 4 UKRAINE 84 | MEXICO | 2,586 | SRI LANKA | 66 |
| MONGOLIA 33 SWAZILAND 4 MONTENEGRO 6 SWEDEN 1,129 MOROCCO 56 SWITZERLAND 376 MOZAMBIQUE 11 SYRIAN ARAB REPUBLIC 23 MYANMAR 11 TAIWAN 262 NAMIBIA 18 TIJIKISTAN 6 NEPAL 61 TANZANIA, UNITED REPUBLIC OF 115 NETHERLANDS 2,503 THAILAND 384 NETHERLANDS ANTILLES 2 TIMOR-LESTE 7 NEW ZEALAND 127 TOGO 21 NICARAGUA 17 TONGA 1 NIGER 3 TRINIDAD AND TOBAGO 18 NIGERIA 133 TUNISIA 7 NORWAY 576 TURKEY 480 OMAN 76 TURKMENISTAN 2 PAKISTAN 225 UGANDA 42 PALAU 4 UKRAINE 84 PALESTINIAN TERRITORY, OCCUPIED 89 UNITED ARAB EMIRATE | MOLDOVA, REPUBLIC OF | 13 | SUDAN | 47 |
| MONTENEGRO 6 SWEDEN 1,129 MOROCCO 56 SWITZERLAND 376 MOZAMBIQUE 11 SYRIAN ARAB REPUBLIC 23 MYANMAR 11 TAIWAN 262 NAMIBIA 18 TIJIKISTAN 6 NEPAL 61 TANZANIA, UNITED REPUBLIC OF 115 NETHERLANDS 2,503 THAILAND 384 NETHERLANDS ANTILLES 2 TIMOR-LESTE 7 NEW ZEALAND 127 TOGO 21 NICARAGUA 17 TONGA 1 NIGER 3 TRINIDAD AND TOBAGO 18 NIGERIA 133 TUNISIA 7 NORWAY 576 TURKEY 480 OMAN 76 TURKMENISTAN 2 PAKISTAN 225 UGANDA 42 PALAU 4 UKRAINE 84 PALESTINIAN TERRITORY, OCCUPIED 89 UNITED ARAB EMIRATES 34 PANAMA 38 UNITED KI | MONACO | 2 | SURINAME | 1 |
| MOROCCO 56 SWITZERLAND 376 MOZAMBIQUE 11 SYRIAN ARAB REPUBLIC 23 MYANMAR 11 TAIWAN 262 NAMIBIA 18 TIJIKISTAN 6 NEPAL 61 TANZANIA, UNITED REPUBLIC OF 115 NETHERLANDS 2,503 THAILAND 384 NETHERLANDS ANTILLES 2 TIMOR-LESTE 7 NEW ZEALAND 127 TOGO 21 NICARAGUA 17 TONGA 1 NIGER 3 TRINIDAD AND TOBAGO 18 NIGERIA 133 TUNISIA 7 NORWAY 576 TURKEY 480 OMAN 76 TURKMENISTAN 2 PAKISTAN 225 UGANDA 42 PALAU 4 UKRAINE 84 PALESTINIAN TERRITORY, OCCUPIED 89 UNITED ARAB EMIRATES 34 PANAMA 38 UNITED KINGDOM 4,213 UNITED STATES 50,775 | MONGOLIA | 33 | SWAZILAND | 4 |
| MOROCCO 56 SWITZERLAND 376 MOZAMBIQUE 11 SYRIAN ARAB REPUBLIC 23 MYANMAR 11 TAIWAN 262 NAMIBIA 18 TIJIKISTAN 6 NEPAL 61 TANZANIA, UNITED REPUBLIC OF 115 NETHERLANDS 2,503 THAILAND 384 NETHERLANDS ANTILLES 2 TIMOR-LESTE 7 NEW ZEALAND 127 TOGO 21 NICARAGUA 17 TONGA 1 NIGER 3 TRINIDAD AND TOBAGO 18 NIGERIA 133 TUNISIA 7 NORWAY 576 TURKEY 480 OMAN 76 TURKMENISTAN 2 PAKISTAN 225 UGANDA 42 PALAU 4 UKRAINE 84 PALESTINIAN TERRITORY, OCCUPIED 89 UNITED ARAB EMIRATES 34 PANAMA 38 UNITED KINGDOM 4,213 UNITED STATES 50,775 | MONTENEGRO | 6 | SWEDEN | 1,129 |
| MOZAMBIQUE 11 SYRIAN ARAB REPUBLIC 23 MYANMAR 11 TAIWAN 262 NAMIBIA 18 TIJIKISTAN 6 NEPAL 61 TANZANIA, UNITED REPUBLIC OF 115 NETHERLANDS 2,503 THAILAND 384 NETHERLANDS ANTILLES 2 TIMOR-LESTE 7 NEW ZEALAND 127 TOGO 21 NICARAGUA 17 TONGA 1 NIGER 3 TRINIDAD AND TOBAGO 18 NIGERIA 133 TUNISIA 7 NORWAY 576 TURKEY 480 OMAN 76 TURKMENISTAN 2 PAKISTAN 225 UGANDA 42 PALAU 4 UKRAINE 84 PALESTINIAN TERRITORY, OCCUPIED 89 UNITED ARAB EMIRATES 34 PANAMA 38 UNITED KINGDOM 4,213 UNITED STATES 50,775 WESTERN SAHARA 1 | MOROCCO | 56 | SWITZERLAND | • |
| MYANMAR 11 TAIWAN 262 NAMIBIA 18 TIJIKISTAN 6 NEPAL 61 TANZANIA, UNITED REPUBLIC OF 115 NETHERLANDS 2,503 THAILAND 384 NETHERLANDS ANTILLES 2 TIMOR-LESTE 7 NEW ZEALAND 127 TOGO 21 NICARAGUA 17 TONGA 1 NIGER 3 TRINIDAD AND TOBAGO 18 NIGERIA 133 TUNISIA 7 NORWAY 576 TURKEY 480 OMAN 76 TURKMENISTAN 2 PAKISTAN 225 UGANDA 42 PALAU 4 UKRAINE 84 PALESTINIAN TERRITORY, OCCUPIED 89 UNITED ARAB EMIRATES 34 PANAMA 38 UNITED KINGDOM 4,213 UNITED STATES 50,775 WESTERN SAHARA 1 | | | SYRIAN ARAB REPUBLIC | |
| NAMIBIA 18 TIJIKISTAN 6 NEPAL 61 TANZANIA, UNITED REPUBLIC OF 115 NETHERLANDS 2,503 THAILAND 384 NETHERLANDS ANTILLES 2 TIMOR-LESTE 7 NEW ZEALAND 127 TOGO 21 NICARAGUA 17 TONGA 1 NIGER 3 TRINIDAD AND TOBAGO 18 NIGERIA 133 TUNISIA 7 NORWAY 576 TURKEY 480 OMAN 76 TURKMENISTAN 2 PAKISTAN 225 UGANDA 42 PALAU 4 UKRAINE 84 PALESTINIAN TERRITORY, OCCUPIED 89 UNITED ARAB EMIRATES 34 PANAMA 38 UNITED KINGDOM 4,213 UNITED STATES 50,775 WESTERN SAHARA 1 | MYANMAR | 11 | TAIWAN | 262 |
| NETHERLANDS 2,503 THAILAND 384 NETHERLANDS ANTILLES 2 TIMOR-LESTE 7 NEW ZEALAND 127 TOGO 21 NICARAGUA 17 TONGA 1 NIGER 3 TRINIDAD AND TOBAGO 18 NIGERIA 133 TUNISIA 7 NORWAY 576 TURKEY 480 OMAN 76 TURKMENISTAN 2 PAKISTAN 225 UGANDA 42 PALAU 4 UKRAINE 84 PALAU 4 UKRAINE 84 PALESTINIAN TERRITORY, OCCUPIED 89 UNITED ARAB EMIRATES 34 PANAMA 38 UNITED KINGDOM 4,213 UNITED STATES 50,775 WESTERN SAHARA 1 | NAMIBIA | 18 | TIJIKISTAN | 6 |
| NETHERLANDS 2,503 THAILAND 384 NETHERLANDS ANTILLES 2 TIMOR-LESTE 7 NEW ZEALAND 127 TOGO 21 NICARAGUA 17 TONGA 1 NIGER 3 TRINIDAD AND TOBAGO 18 NIGERIA 133 TUNISIA 7 NORWAY 576 TURKEY 480 OMAN 76 TURKMENISTAN 2 PAKISTAN 225 UGANDA 42 PALAU 4 UKRAINE 84 PALAU 4 UKRAINE 84 PALESTINIAN TERRITORY, OCCUPIED 89 UNITED ARAB EMIRATES 34 PANAMA 38 UNITED KINGDOM 4,213 UNITED STATES 50,775 WESTERN SAHARA 1 | NEPAL | 61 | TANZANIA, UNITED REPUBLIC OF | 115 |
| NEW ZEALAND 127 TOGO 21 NICARAGUA 17 TONGA 1 NIGER 3 TRINIDAD AND TOBAGO 18 NIGERIA 133 TUNISIA 7 NORWAY 576 TURKEY 480 OMAN 76 TURKMENISTAN 2 PAKISTAN 225 UGANDA 42 PALAU 4 UKRAINE 84 PALESTINIAN TERRITORY, OCCUPIED 89 UNITED ARAB EMIRATES 34 PANAMA 38 UNITED KINGDOM 4,213 UNITED STATES 50,775 WESTERN SAHARA 1 | NETHERLANDS | 2,503 | | 384 |
| NICARAGUA 17 TONGA 1 NIGER 3 TRINIDAD AND TOBAGO 18 NIGERIA 133 TUNISIA 7 NORWAY 576 TURKEY 480 OMAN 76 TURKMENISTAN 2 PAKISTAN 225 UGANDA 42 PALAU 4 UKRAINE 84 PALESTINIAN TERRITORY, OCCUPIED 89 UNITED ARAB EMIRATES 34 PANAMA 38 UNITED KINGDOM 4,213 UNITED STATES 50,775 WESTERN SAHARA 1 | NETHERLANDS ANTILLES | | TIMOR-LESTE | 7 |
| NIGER 3 TRINIDAD AND TOBAGO 18 NIGERIA 133 TUNISIA 7 NORWAY 576 TURKEY 480 OMAN 76 TURKMENISTAN 2 PAKISTAN 225 UGANDA 42 PALAU 4 UKRAINE 84 PALESTINIAN TERRITORY, OCCUPIED 89 UNITED ARAB EMIRATES 34 PANAMA 38 UNITED KINGDOM 4,213 UNITED STATES 50,775 WESTERN SAHARA 1 | NEW ZEALAND | 127 | TOGO | 21 |
| NIGER 3 TRINIDAD AND TOBAGO 18 NIGERIA 133 TUNISIA 7 NORWAY 576 TURKEY 480 OMAN 76 TURKMENISTAN 2 PAKISTAN 225 UGANDA 42 PALAU 4 UKRAINE 84 PALESTINIAN TERRITORY, OCCUPIED 89 UNITED ARAB EMIRATES 34 PANAMA 38 UNITED KINGDOM 4,213 UNITED STATES 50,775 WESTERN SAHARA 1 | NICARAGUA | 17 | TONGA | 1 |
| NIGERIA 133 TUNISIA 7 NORWAY 576 TURKEY 480 OMAN 76 TURKMENISTAN 2 PAKISTAN 225 UGANDA 42 PALAU 4 UKRAINE 84 PALESTINIAN TERRITORY, OCCUPIED 89 UNITED ARAB EMIRATES 34 PANAMA 38 UNITED KINGDOM 4,213 UNITED STATES 50,775 WESTERN SAHARA 1 | NIGER | 3 | | 18 |
| NORWAY 576 TURKEY 480 OMAN 76 TURKMENISTAN 2 PAKISTAN 225 UGANDA 42 PALAU 4 UKRAINE 84 PALESTINIAN TERRITORY, OCCUPIED 89 UNITED ARAB EMIRATES 34 PANAMA 38 UNITED KINGDOM 4,213 UNITED STATES 50,775 WESTERN SAHARA 1 | | 133 | TUNISIA | |
| OMAN 76 TURKMENISTAN 2 PAKISTAN 225 UGANDA 42 PALAU 4 UKRAINE 84 PALESTINIAN TERRITORY, OCCUPIED 89 UNITED ARAB EMIRATES 34 PANAMA 38 UNITED KINGDOM 4,213 UNITED STATES 50,775 WESTERN SAHARA 1 | | | | - |
| PAKISTAN 225 UGANDA 42 PALAU 4 UKRAINE 84 PALESTINIAN TERRITORY, OCCUPIED 89 UNITED ARAB EMIRATES 34 PANAMA 38 UNITED KINGDOM 4,213 UNITED STATES 50,775 WESTERN SAHARA 1 | | | | |
| PALAU4UKRAINE84PALESTINIAN TERRITORY, OCCUPIED89UNITED ARAB EMIRATES34PANAMA38UNITED KINGDOM4,213UNITED STATES50,775WESTERN SAHARA1 | | | | |
| PALESTINIAN TERRITORY, OCCUPIED89UNITED ARAB EMIRATES34PANAMA38UNITED KINGDOM4,213UNITED STATES50,775WESTERN SAHARA1 | | | | |
| PANAMA 38 UNITED KINGDOM 4,213 UNITED STATES 50,775 WESTERN SAHARA 1 | | | | |
| UNITED STATES 50,775 WESTERN SAHARA 1 | | | | |
| Y S S S S S S S S S S S S S S S S S S S | | | | |
| | URUGUAY | 220 | YEMEN | 14 |



| Country name | Number of candidates | Country name | Number of candidates |
|----------------------------|----------------------|--------------|----------------------|
| US MINOR OUTLINING ISLANDS | 5 | YUGOSLAVIA | 3 |
| UZBEKISTAN | 22 | ZAMBIA | 29 |
| VENEZUELA | 283 | ZIMBABWE | 50 |
| VIETNAM | 291 | OTHER | 178 |
| VIRGIN ISLANDS, U.S. | 1 | | |

Total number of nationalities: 202 (192 are above, and 10 other nationalities are from dual nationality candidates whose second nationality is not in the above)

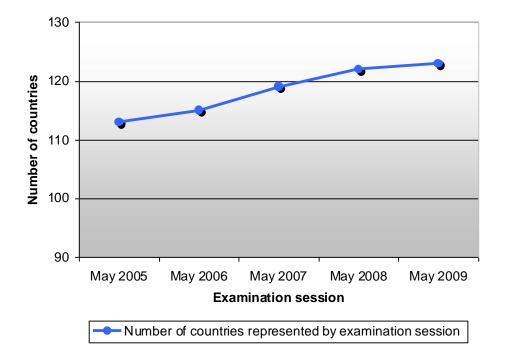
Candidates with dual nationality (Second nationality is not included in the above): 9,646



20 Number of countries represented by examination session May 2005–May 2009

| Number of countries | May 2005 | May 2006 | May 2007 | May 2008 | May 2009 |
|--|----------|----------|----------|----------|----------|
| represented by examination session | 113 | 115 | 119 | 122 | 123 |

Graph 20.1 Number of countries represented by examination session May 2005– May 2009





21 Number of candidates registered by country of school May 2009

| ANGOLA 12 ICELAND ARGENTINA 154 INDIA 1,6 AUSTRALIA 196 INDONESIA 7 AUSTRIA 331 IRAN, ISLAMIC REPUBLIC OF AZERBAIJAN 15 IRELAND BAHAMAS 36 ISLE OF MAN BAHRAIN 222 ISRAEL BANGLADESH 87 ITALY 5 BELGIUM 292 JAPAN 3 |
|---|
| AUSTRALIA 196 INDONESIA 7 AUSTRIA 331 IRAN, ISLAMIC REPUBLIC OF AZERBAIJAN 15 IRELAND BAHAMAS 36 ISLE OF MAN BAHRAIN 222 ISRAEL BANGLADESH 87 ITALY 5 BELGIUM 292 JAPAN 3 |
| AUSTRIA 331 IRAN, ISLAMIC REPUBLIC OF AZERBAIJAN 15 IRELAND BAHAMAS 36 ISLE OF MAN BAHRAIN 222 ISRAEL BANGLADESH 87 ITALY 5 BELGIUM 292 JAPAN 3 |
| AZERBAIJAN 15 IRELAND BAHAMAS 36 ISLE OF MAN BAHRAIN 222 ISRAEL BANGLADESH 87 ITALY 5 BELGIUM 292 JAPAN 3 |
| BAHAMAS 36 ISLE OF MAN BAHRAIN 222 ISRAEL BANGLADESH 87 ITALY 5 BELGIUM 292 JAPAN 3 |
| BAHRAIN 222 ISRAEL BANGLADESH 87 ITALY 5 BELGIUM 292 JAPAN 3 |
| BANGLADESH87ITALY5BELGIUM292JAPAN3 |
| BELGIUM 292 JAPAN 3 |
| |
| |
| BERMUDA 90 JORDAN 3 |
| BOLIVIA 17 KAZAKHSTAN |
| BOSNIA AND HERZEGOVINA 139 KENYA 1 |
| BOTSWANA 4 KOREA, REPUBLIC OF 2 |
| BRAZIL 348 KUWAIT |
| BRUNEI DARUSSALAM 40 LATVIA |
| BULGARIA 47 LEBANON 1 |
| CAMBODIA 20 LESOTHO |
| CANADA 9,086 LITHUANIA |
| CHILE 231 LUXEMBOURG |
| CHINA 1,360 MACEDONIA, THE FORMER YUGOSLAV REPUBLIC OF |
| COLOMBIA 614 MALAWI |
| COSTA RICA 192 MALAYSIA 7 |
| CROATIA 64 MALTA |
| CUBA 7 MAURITIUS |
| CYPRUS 48 MEXICO 2,2 |
| CZECH REPUBLIC 149 MONACO |
| DENMARK 315 MONGOLIA |
| DOMINICAN REPUBLIC 26 MOROCCO |
| ECUADOR 420 MOZAMBIQUE |
| EGYPT 272 NAMIBIA |
| EL SALVADOR 87 NETHERLANDS 2,4 |
| ESTONIA 4 NETHERLANDS ANTILLES |
| ETHIOPIA 85 NEW ZEALAND 1 |
| FIJI 2 NICARAGUA |
| FINLAND 452 NIGERIA |
| FRANCE 494 NORWAY 7 |
| GERMANY 1,030 OMAN 1 |
| GHANA 154 PAKISTAN |
| GREECE 559 PALESTINIAN TERRITORY, OCCUPIED |
| GUAM 50 PANAMA |
| GUATEMALA 2 PERU |
| HONDURAS 100 PHILIPPINES 3 |
| HONG KONG 1,288 POLAND 6 |
| HUNGARY 80 PORTUGAL 1 |
| QATAR 108 TAIWAN 3 |
| ROMANIA 47 TANZANIA, UNITED REPUBLIC OF 1 |



| Country name | Number of candidates registered | Country name | Number of candidates registered |
|----------------------|---------------------------------|---------------------------------------|---------------------------------|
| RUSSIAN FEDERATION | 122 | THAILAND | 627 |
| RWANDA | 5 | TOGO | 43 |
| SAUDI ARABIA | 161 | TUNISIA | 26 |
| SENEGAL | 22 | TURKEY | 450 |
| SERBIA | 49 | UGANDA | 82 |
| SINGAPORE | 642 | UKRAINE | 35 |
| SLOVAKIA | 90 | UNITED ARAB EMIRATES | 475 |
| SLOVENIA | 67 | UNITED KINGDOM | 3,976 |
| SOUTH AFRICA | 40 | UNITED STATES | 52,465 |
| SPAIN | 1,429 | URUGUAY | 206 |
| SRI LANKA | 54 | UZBEKISTAN | 10 |
| SUDAN | 13 | VENEZUELA | 254 |
| SWAZILAND | 22 | VIETNAM | 141 |
| SWEDEN | 1,130 | ZAMBIA | 51 |
| SWITZERLAND | 1,184 | ZIMBABWE | 42 |
| SYRIAN ARAB REPUBLIC | 13 | Total number of candidates registered | 96,776 |



PART C: results statistics

22 Analysis of examination results by subject and level May 2009

| Subject | 1 | Number of | Pe | ercentag | je of car | ndidates | awarde | ed grade | es | |
|---------------|-------|------------|----|----------|-----------|----------|--------|----------|-----|------------|
| GROUP 1 | Level | candidates | 1 | 2 | 3 | 4 | 5 | 6 | 7 | Mean grade |
| ALBANIAN A1 | HL | 1 | 0 | 0 | 0 | 0 | 0 | 0 | 100 | 7.00 |
| ALBANIAN A1 | SL | 13 | 0 | 0 | 0 | 0 | 0 | 0 | 100 | 7.00 |
| AMHARIC A1 | HL | 5 | 0 | 0 | 0 | 0 | 0 | 40 | 60 | 6.60 |
| AMHARIC A1 | SL | 24 | 0 | 0 | 0 | 0 | 4 | 54 | 42 | 6.38 |
| ARABIC A1 | HL | 175 | 0 | 0 | 1 | 14 | 65 | 20 | 1 | 5.06 |
| ARABIC A1 | SL | 296 | 1 | 0 | 0 | 7 | 39 | 47 | 6 | 5.50 |
| ARMENIAN A1 | SL | 1 | 0 | 0 | 0 | 0 | 0 | 100 | 0 | 6.00 |
| BELARUSIAN A1 | SL | 4 | 0 | 0 | 0 | 0 | 0 | 50 | 50 | 6.50 |
| BENGALI A1 | SL | 8 | 0 | 0 | 0 | 0 | 13 | 75 | 13 | 6.00 |
| BOSNIAN A1 | HL | 45 | 0 | 0 | 0 | 16 | 56 | 24 | 4 | 5.18 |
| BOSNIAN A1 | SL | 17 | 0 | 0 | 0 | 0 | 18 | 59 | 24 | 6.06 |
| BULGARIAN A1 | HL | 23 | 0 | 0 | 0 | 0 | 22 | 43 | 35 | 6.13 |
| BULGARIAN A1 | SL | 19 | 0 | 0 | 0 | 0 | 5 | 58 | 37 | 6.32 |
| BURMESE A1 | SL | 2 | 0 | 0 | 0 | 0 | 100 | 0 | 0 | 5.00 |
| CATALAN A1 | HL | 18 | 0 | 0 | 0 | 0 | 28 | 33 | 39 | 6.11 |
| CATALAN A1 | SL | 32 | 0 | 0 | 0 | 0 | 9 | 38 | 53 | 6.44 |
| CHICHEWA A1 | SL | 1 | 0 | 0 | 0 | 0 | 100 | 0 | 0 | 5.00 |
| CHINESE A1 | HL | 376 | 0 | 1 | 3 | 19 | 39 | 32 | 5 | 5.15 |
| CHINESE A1 | SL | 366 | 0 | 0 | 2 | 14 | 30 | 42 | 13 | 5.48 |
| CROATIAN A1 | HL | 35 | 0 | 0 | 0 | 9 | 26 | 46 | 20 | 5.77 |
| CROATIAN A1 | SL | 25 | 0 | 0 | 0 | 4 | 48 | 40 | 8 | 5.52 |
| CZECH A1 | HL | 58 | 0 | 0 | 0 | 17 | 43 | 33 | 7 | 5.29 |
| CZECH A1 | SL | 10 | 0 | 0 | 10 | 20 | 30 | 10 | 30 | 5.30 |
| DANISH A1 | HL | 109 | 0 | 0 | 0 | 3 | 28 | 47 | 23 | 5.90 |
| DANISH A1 | SL | 54 | 0 | 0 | 0 | 2 | 19 | 52 | 28 | 6.06 |
| DHIVEHI A1 | SL | 3 | 0 | 0 | 0 | 33 | 33 | 0 | 33 | 5.33 |
| DUTCH A1 | HL | 62 | 0 | 0 | 3 | 24 | 58 | 13 | 2 | 4.85 |
| DUTCH A1 | SL | 127 | 0 | 0 | 5 | 15 | 28 | 38 | 14 | 5.42 |
| DZONGKHA A1 | SL | 4 | 0 | 0 | 0 | 0 | 50 | 50 | 0 | 5.50 |
| ENGLISH A1 | HL | 32,778 | 0 | 0 | 5 | 35 | 43 | 14 | 2 | 4.70 |
| ENGLISH A1 | SL | 8,376 | 0 | 0 | 4 | 27 | 43 | 22 | 4 | 4.94 |
| ESTONIAN A1 | SL | 6 | 0 | 0 | 0 | 0 | 0 | 0 | 100 | 7.00 |
| FINNISH A1 | HL | 134 | 0 | 0 | 0 | 10 | 46 | 35 | 8 | 5.41 |
| FINNISH A1 | SL | 123 | 0 | 0 | 0 | 8 | 38 | 47 | 7 | 5.52 |
| FRENCH A1 | HL | 461 | 0 | 0 | 1 | 20 | 41 | 31 | 6 | 5.19 |
| FRENCH A1 | SL | 210 | 0 | 1 | 4 | 27 | 28 | 28 | 11 | 5.10 |
| GEORGIAN A1 | SL | 1 | 0 | 0 | 0 | 0 | 100 | 0 | 0 | 5.00 |
| GERMAN A1 | HL | 762 | 0 | 0 | 1 | 14 | 42 | 32 | 11 | 5.37 |
| GERMAN A1 | SL | 347 | 0 | 0 | 1 | 13 | 33 | 35 | 18 | 5.58 |
| GREENLAND A1 | SL | 4 | 0 | 0 | 0 | 0 | 0 | 100 | 0 | 6.00 |
| HEBREW A1 | HL | 7 | 0 | 0 | 0 | 0 | 0 | 43 | 57 | 6.57 |
| HEBREW A1 | SL | 27 | 0 | 0 | 0 | 0 | 4 | 44 | 52 | 6.48 |



| Candidates Can | 5.94 6.46 5.83 6.00 5.71 5.82 5.93 4.81 5.04 6.26 6.13 3.00 6.56 6.50 6.36 |
|--|--|
| HUNGARIAN A1 | 6.46 5.83 6.00 5.71 5.82 5.93 4.81 5.04 6.26 6.13 3.00 6.56 6.50 6.36 |
| HUNGARIAN A1 SL 24 0 0 0 0 8 33 25 33 ICELANDIC A1 HL 2 0 0 0 0 0 50 0 50 ICELANDIC A1 SL 7 0 0 0 14 14 57 14 INDONESIAN A1 HL 136 0 0 0 2 34 43 21 INDONESIAN A1 SL 194 0 0 0 6 19 52 24 ITALIAN A1 HL 172 0 0 2 41 38 13 6 ITALIAN A1 SL 75 0 1 7 27 28 27 11 JAPANESE A1 HL 102 0 0 0 2 12 44 42 JAPANESE A1 SL 84 0 0 0 1 11 62 26 KAZAKH A1 SL 2 0 50 0 50 0 0 0 KHMER A1 SL 9 0 0 0 0 0 44 56 KINYARWAND A1 SL 2 0 0 0 0 0 0 0 0 0 0 0 0 0 0 0 0 0 0 | 5.83 6.00 5.71 5.82 5.93 4.81 5.04 6.26 6.13 3.00 6.56 6.50 6.36 |
| ICELANDIC A1 | 6.00 5.71 5.82 5.93 4.81 5.04 6.26 6.13 3.00 6.56 6.50 6.36 |
| ICELANDIC A1 | 6.00 5.71 5.82 5.93 4.81 5.04 6.26 6.13 3.00 6.56 6.50 6.36 |
| ICELANDIC A1 | 5.71 5.82 5.93 4.81 5.04 6.26 6.13 3.00 6.56 6.50 6.36 |
| INDONESIAN A1 | 5.82 5.93 4.81 5.04 6.26 6.13 3.00 6.56 6.50 6.36 |
| ITALIAN A1 HL 172 0 0 2 41 38 13 6 ITALIAN A1 SL 75 0 1 7 27 28 27 11 JAPANESE A1 HL 102 0 0 0 2 12 44 42 JAPANESE A1 SL 84 0 0 0 1 11 62 26 KAZAKH A1 SL 2 0 50 | 4.81 5.04 6.26 6.13 3.00 6.56 6.50 6.36 |
| ITALIAN A1 HL 172 0 0 2 41 38 13 6 ITALIAN A1 SL 75 0 1 7 27 28 27 11 JAPANESE A1 HL 102 0 0 0 2 12 44 42 JAPANESE A1 SL 84 0 0 0 1 11 62 26 KAZAKH A1 SL 2 0 50 | 4.81 5.04 6.26 6.13 3.00 6.56 6.50 6.36 |
| ITALIAN A1 SL 75 0 1 7 27 28 27 11 JAPANESE A1 HL 102 0 0 0 2 12 44 42 JAPANESE A1 SL 84 0 0 0 1 11 62 26 KAZAKH A1 SL 2 0 50 0 50 | 5.04 6.26 6.13 3.00 6.56 6.50 6.36 |
| JAPANESE A1 HL 102 0 0 0 2 12 44 42 JAPANESE A1 SL 84 0 0 0 1 11 62 26 KAZAKH A1 SL 2 0 50 | 6.26 6.13 3.00 6.56 6.50 6.36 |
| JAPANESE A1 SL 84 0 0 0 1 11 62 26 KAZAKH A1 SL 2 0 50 0 50 0< | 6.13 3.00 6.56 6.50 6.36 |
| KAZAKH A1 SL 2 0 50 0 50 0 0 0 KHMER A1 SL 9 0 0 0 0 0 0 44 56 KINYARWAND A1 SL 2 0 0 0 0 0 50 50 KOREAN A1 HL 232 0 0 0 0 9 46 45 KOREAN A1 SL 220 0 0 0 0 7 54 39 KURDISH A1 SL 1 0 0 0 0 0 0 0 LATVIAN A1 HL 32 0 0 0 6 13 50 31 | 3.00 6.56 6.50 6.36 |
| KHMER A1 SL 9 0 0 0 0 0 44 56 KINYARWAND A1 SL 2 0 0 0 0 0 50 50 KOREAN A1 HL 232 0 0 0 0 9 46 45 KOREAN A1 SL 220 0 0 0 0 7 54 39 KURDISH A1 SL 1 0 0 0 0 0 100 0 LATVIAN A1 HL 32 0 0 0 6 13 50 31 | 6.56 6.50 6.36 |
| KINYARWAND A1 SL 2 0 0 0 0 50 50 KOREAN A1 HL 232 0 0 0 0 9 46 45 KOREAN A1 SL 220 0 0 0 0 7 54 39 KURDISH A1 SL 1 0 0 0 0 0 100 0 LATVIAN A1 HL 32 0 0 0 6 13 50 31 | 6.50 6.36 |
| KOREAN A1 HL 232 0 0 0 0 9 46 45 KOREAN A1 SL 220 0 0 0 0 7 54 39 KURDISH A1 SL 1 0 0 0 0 0 100 0 LATVIAN A1 HL 32 0 0 0 6 13 50 31 | 6.36 |
| KOREAN A1 SL 220 0 0 0 0 7 54 39 KURDISH A1 SL 1 0 0 0 0 0 100 0 LATVIAN A1 HL 32 0 0 0 6 13 50 31 | |
| KURDISH A1 SL 1 0 0 0 0 100 0 LATVIAN A1 HL 32 0 0 0 6 13 50 31 | 0.50 |
| LATVIAN A1 HL 32 0 0 0 6 13 50 31 | 6.00 |
| | 6.06 |
| | 5.46 |
| LITHUANIAN A1 HL 24 0 0 0 0 8 42 50 | 6.42 |
| | |
| | 5.98 |
| MACEDONIAN A1 HL 30 0 0 0 0 23 77 | 6.77 |
| MACEDONIAN A1 SL 8 0 0 0 0 0 100 | 7.00 |
| MALAY A1 HL 10 0 0 0 10 70 20 | 6.10 |
| MALAY A1 SL 441 0 0 0 0 1 35 64 | 6.63 |
| MODERN GREEK A1 HL 228 0 0 12 45 27 15 | 5.44 |
| MODERN GREEK A1 SL 178 0 0 1 8 37 42 12 | 5.58 |
| MONGOLIAN A1 HL 4 0 0 0 0 25 25 50 | 6.25 |
| MONGOLIAN A1 SL 7 0 0 0 0 29 29 43 | 6.14 |
| NEPALI A1 SL 8 0 0 0 0 13 13 75 | 6.63 |
| NORWEGIAN A1 HL 245 0 0 1 8 30 41 20 | 5.70 |
| NORWEGIAN A1 SL 111 1 0 5 10 30 39 16 | 5.49 |
| PERSIAN A1 HL 1 0 0 0 100 0 | 5.00 |
| PERSIAN A1 SL 20 0 5 0 20 25 30 20 | 5.35 |
| PILIPINO A1 HL 3 0 0 0 0 67 33 0 | 5.33 |
| PILIPINO A1 SL 1 0 0 0 0 100 0 | 6.00 |
| POLISH A1 HL 197 0 1 5 19 45 22 8 | 5.05 |
| POLISH A1 SL 391 0 1 3 18 40 32 6 | 5.16 |
| PORTUGUESE A1 HL 91 0 3 12 30 26 22 7 | 4.71 |
| PORTUGUESE A1 SL 96 0 0 4 22 27 35 11 | 5.28 |
| ROMANIAN A1 HL 7 0 0 0 14 71 14 | 6.00 |
| ROMANIAN A1 SL 13 0 0 0 0 8 77 15 | 6.08 |
| RUSSIAN A1 HL 77 0 1 4 19 32 34 9 | 5.21 |
| RUSSIAN A1 SL 121 0 2 7 26 23 31 11 | 5.06 |
| SERBIAN A1 HL 30 0 0 0 3 13 53 30 | 6.10 |
| SERBIAN A1 SL 39 0 3 0 8 28 33 28 | 5.74 |
| SESOTHO A1 HL 29 0 0 0 14 86 0 | 5.86 |
| SESOTHO A1 SL 35 0 0 0 0 9 74 17 | 6.09 |



| Subject | | Number of | Pe | ercentag | e of car | ndidates | awarde | ed grade | es | Mean |
|---------------|-------|------------|----|----------|----------|----------|--------|----------|-----|-------|
| GROUP 1 | Level | candidates | 1 | 2 | 3 | 4 | 5 | 6 | 7 | grade |
| SHONA A1 | SL | 1 | 0 | 0 | 0 | 0 | 0 | 100 | 0 | 6.00 |
| SINHALESE A1 | SL | 2 | 0 | 0 | 0 | 0 | 0 | 100 | 0 | 6.00 |
| SLOVAK A1 | HL | 24 | 0 | 0 | 0 | 4 | 25 | 29 | 42 | 6.08 |
| SLOVAK A1 | SL | 34 | 0 | 0 | 0 | 3 | 21 | 71 | 6 | 5.79 |
| SLOVENE A1 | HL | 38 | 0 | 0 | 0 | 0 | 11 | 61 | 29 | 6.18 |
| SLOVENE A1 | SL | 5 | 0 | 0 | 0 | 0 | 40 | 40 | 20 | 5.80 |
| SOMALI A1 | SL | 1 | 0 | 0 | 0 | 0 | 0 | 100 | 0 | 6.00 |
| SPANISH A1 | HL | 2,881 | 0 | 2 | 8 | 31 | 40 | 16 | 3 | 4.70 |
| SPANISH A1 | SL | 532 | 0 | 0 | 11 | 27 | 34 | 21 | 5 | 4.81 |
| SWAHILI A1 | HL | 7 | 0 | 0 | 0 | 0 | 0 | 71 | 29 | 6.29 |
| SWAHILI A1 | SL | 18 | 0 | 0 | 0 | 0 | 17 | 50 | 33 | 6.17 |
| SWEDISH A1 | HL | 407 | 0 | 0 | 1 | 11 | 34 | 40 | 14 | 5.56 |
| SWEDISH A1 | SL | 359 | 0 | 0 | 1 | 9 | 37 | 44 | 9 | 5.51 |
| TAMIL A1 | SL | 1 | 0 | 0 | 0 | 0 | 0 | 0 | 100 | 7.00 |
| THAI A1 | HL | 13 | 0 | 0 | 0 | 31 | 54 | 8 | 8 | 4.92 |
| THAI A1 | SL | 50 | 0 | 0 | 2 | 46 | 34 | 16 | 2 | 4.70 |
| TIBETAN A1 | SL | 6 | 0 | 0 | 0 | 0 | 17 | 83 | 0 | 5.83 |
| TURKISH A1 | HL | 227 | 0 | 0 | 1 | 5 | 28 | 48 | 17 | 5.74 |
| TURKISH A1 | SL | 89 | 0 | 0 | 1 | 9 | 30 | 33 | 27 | 5.75 |
| UKRAINIAN A1 | SL | 5 | 0 | 0 | 0 | 20 | 60 | 20 | 0 | 5.00 |
| URDU A1 | SL | 12 | 0 | 0 | 0 | 0 | 8 | 25 | 67 | 6.58 |
| UZBEK A1 | SL | 1 | 0 | 0 | 0 | 0 | 0 | 100 | 0 | 6.00 |
| VIETNAMESE A1 | HL | 20 | 0 | 0 | 0 | 0 | 5 | 65 | 30 | 6.25 |
| VIETNAMESE A1 | SL | 61 | 0 | 0 | 0 | 5 | 13 | 49 | 33 | 6.10 |
| WELSH A1 | SL | 2 | 0 | 0 | 0 | 0 | 0 | 100 | 0 | 6.00 |
| GROUP 1 TOTAL | | 53,812 | 0 | 1 | 4 | 30 | 41 | 19 | 5 | 4.89 |

| Subject | | Number of | Number of Percentage of candidates awarded grades | | | | | | | |
|------------------|-------|------------|---|---|----|----|----|----|----|-------|
| GROUP 2 | Level | candidates | 1 | 2 | 3 | 4 | 5 | 6 | 7 | grade |
| ARABIC A2 | HL | 76 | 0 | 0 | 0 | 1 | 25 | 59 | 14 | 5.87 |
| ARABIC A2 | SL | 42 | 0 | 0 | 0 | 0 | 17 | 67 | 17 | 6.00 |
| ARABIC AB INITIO | SL | 156 | 0 | 5 | 13 | 15 | 27 | 33 | 6 | 4.90 |
| ARABIC B | HL | 273 | 0 | 0 | 0 | 2 | 9 | 67 | 22 | 6.08 |
| ARABIC B | SL | 118 | 0 | 0 | 1 | 3 | 15 | 42 | 40 | 6.17 |
| CANTONESE B | HL | 12 | 0 | 0 | 0 | 0 | 0 | 58 | 42 | 6.42 |
| CANTONESE B | SL | 6 | 0 | 0 | 0 | 0 | 0 | 50 | 50 | 6.50 |
| CHINESE A2 | HL | 84 | 0 | 0 | 0 | 0 | 14 | 60 | 26 | 6.12 |
| CHINESE A2 | SL | 110 | 0 | 0 | 0 | 0 | 21 | 65 | 15 | 5.94 |
| CLASSICAL GREEK | HL | 18 | 0 | 0 | 0 | 0 | 6 | 6 | 89 | 6.83 |
| CLASSICAL GREEK | SL | 6 | 0 | 0 | 0 | 33 | 0 | 33 | 33 | 5.67 |
| DANISH B | HL | 54 | 0 | 0 | 0 | 13 | 31 | 31 | 24 | 5.67 |
| DANISH B | SL | 31 | 0 | 3 | 6 | 29 | 19 | 26 | 16 | 5.06 |
| DUTCH A2 | HL | 48 | 0 | 0 | 0 | 27 | 35 | 27 | 10 | 5.21 |



| Subject | Level | Number of | P | ercentaç | ge of ca | ndidate | s award | ed grad | les | Mean |
|----------------------|-------|------------|---|----------|----------|---------|---------|---------|-----|-------|
| GROUP 2 | Lovei | candidates | 1 | 2 | 3 | 4 | 5 | 6 | 7 | grade |
| DUTCH A2 | SL | 62 | 0 | 0 | 0 | 15 | 40 | 35 | 10 | 5.40 |
| DUTCH B | HL | 66 | 0 | 0 | 0 | 6 | 35 | 47 | 12 | 5.65 |
| DUTCH B | SL | 54 | 0 | 0 | 0 | 17 | 46 | 30 | 7 | 5.28 |
| ENGLISH A2 | HL | 5,413 | 0 | 0 | 1 | 11 | 49 | 35 | 4 | 5.31 |
| ENGLISH A2 | SL | 1,914 | 0 | 0 | 0 | 11 | 45 | 38 | 6 | 5.38 |
| ENGLISH B | HL | 5,661 | 0 | 0 | 1 | 9 | 30 | 50 | 10 | 5.57 |
| ENGLISH B | SL | 1,574 | 0 | 0 | 1 | 8 | 28 | 43 | 19 | 5.72 |
| FINNISH B | HL | 33 | 0 | 0 | 0 | 3 | 9 | 45 | 42 | 6.27 |
| FINNISH B | SL | 35 | 0 | 0 | 0 | 3 | 9 | 37 | 51 | 6.37 |
| FRENCH A2 | HL | 284 | 0 | 0 | 0 | 9 | 32 | 49 | 9 | 5.57 |
| FRENCH A2 | SL | 375 | 0 | 0 | 1 | 17 | 41 | 35 | 5 | 5.26 |
| FRENCH AB INITIO | SL | 1,386 | 0 | 5 | 13 | 18 | 25 | 26 | 12 | 4.92 |
| FRENCH B | HL | 2,602 | 0 | 1 | 9 | 17 | 28 | 28 | 16 | 5.23 |
| FRENCH B | SL | 9,191 | 0 | 4 | 13 | 26 | 27 | 22 | 8 | 4.72 |
| GERMAN A2 | HL | 341 | 0 | 0 | 4 | 13 | 19 | 34 | 30 | 5.72 |
| GERMAN A2 | SL | 146 | 0 | 0 | 0 | 0 | 18 | 49 | 34 | 6.16 |
| GERMAN AB INITIO | SL | 392 | 1 | 2 | 11 | 23 | 32 | 25 | 7 | 4.85 |
| GERMAN B | HL | 671 | 0 | 0 | 3 | 8 | 20 | 37 | 31 | 5.84 |
| GERMAN B | SL | 1,466 | 0 | 1 | 8 | 20 | 30 | 25 | 16 | 5.20 |
| HEBREW B | SL | 90 | 3 | 16 | 32 | 21 | 12 | 6 | 10 | 3.80 |
| HINDI B | HL | 167 | 0 | 0 | 0 | 4 | 23 | 68 | 6 | 5.76 |
| HINDI B | SL | 323 | 0 | 0 | 1 | 3 | 19 | 55 | 22 | 5.93 |
| INDONESIAN AB INITIO | SL | 18 | 0 | 0 | 6 | 11 | 22 | 56 | 6 | 5.44 |
| INDONESIAN B | HL | 54 | 0 | 0 | 0 | 6 | 26 | 41 | 28 | 5.91 |
| INDONESIAN B | SL | 24 | 0 | 0 | 4 | 8 | 25 | 42 | 21 | 5.67 |
| ITALIAN AB INITIO | SL | 528 | 1 | 10 | 17 | 23 | 24 | 15 | 11 | 4.48 |
| ITALIAN B | HL | 169 | 0 | 1 | 2 | 12 | 18 | 30 | 37 | 5.85 |
| ITALIAN B | SL | 301 | 1 | 11 | 27 | 24 | 19 | 11 | 7 | 4.13 |
| JAPANESE A2 | HL | 79 | 0 | 0 | 0 | 1 | 29 | 39 | 30 | 5.99 |
| JAPANESE A2 | SL | 28 | 0 | 0 | 0 | 0 | 7 | 57 | 36 | 6.29 |
| JAPANESE AB INITIO | SL | 383 | 1 | 5 | 11 | 22 | 22 | 24 | 16 | 4.95 |
| JAPANESE B | HL | 81 | 0 | 1 | 0 | 9 | 21 | 32 | 37 | 5.94 |
| JAPANESE B | SL | 320 | 0 | 2 | 13 | 19 | 22 | 26 | 18 | 5.12 |
| KOREAN B | HL | 47 | 0 | 0 | 0 | 0 | 2 | 26 | 72 | 6.70 |
| KOREAN B | SL | 78 | 0 | 4 | 0 | 6 | 24 | 42 | 23 | 5.71 |
| LATIN | HL | 165 | 0 | 9 | 20 | 18 | 18 | 15 | 20 | 4.70 |
| LATIN | SL | 671 | 4 | 13 | 21 | 24 | 14 | 14 | 10 | 4.13 |
| MALAY AB INITIO | SL | 43 | 0 | 0 | 0 | 14 | 37 | 26 | 23 | 5.58 |
| MANDARIN AB INITIO | SL | 345 | 0 | 4 | 8 | 11 | 23 | 31 | 23 | 5.39 |
| MANDARIN B | HL | 380 | 0 | 0 | 0 | 3 | 12 | 57 | 28 | 6.09 |
| MANDARIN B | SL | 896 | 0 | 0 | 2 | 8 | 20 | 39 | 32 | 5.91 |
| MOD. GREEK A2 | HL | 29 | 0 | 0 | 0 | 0 | 55 | 38 | 7 | 5.52 |
| MOD. GREEK A2 | SL | 36 | 0 | 0 | 0 | 19 | 31 | 33 | 17 | 5.47 |
| NORWEGIAN B | HL | 68 | 0 | 0 | 3 | 13 | 16 | 26 | 41 | 5.90 |
| NORWEGIAN B | SL | 26 | 0 | 0 | 8 | 15 | 23 | 23 | 31 | 5.54 |
| PILIPINO A2 | HL | 18 | 0 | 0 | 0 | 0 | 22 | 56 | 22 | 6.00 |
| PILIPINO A2 | SL | 7 | 0 | 0 | 0 | 0 | 57 | 0 | 43 | 5.86 |
| PORTUGUESE A2 | HL | 93 | 0 | 0 | 0 | 6 | 42 | 48 | 3 | 5.48 |



| PORTUGUESE A2 | SL | 36 | 0 | 0 | 0 | 0 | 44 | 50 | 6 | 5.61 |
|-------------------|----|--------|---|---|----|----|----|----|----|------|
| PORTUGUESE B | HL | 35 | 0 | 0 | 0 | 3 | 14 | 63 | 20 | 6.00 |
| PORTUGUESE B | SL | 31 | 0 | 0 | 0 | 3 | 35 | 35 | 26 | 5.84 |
| RUSSIAN AB INITIO | SL | 45 | 0 | 0 | 4 | 24 | 31 | 27 | 13 | 5.20 |
| RUSSIAN B | HL | 78 | 0 | 1 | 1 | 1 | 5 | 29 | 62 | 6.45 |
| RUSSIAN B | SL | 60 | 0 | 0 | 3 | 12 | 18 | 28 | 38 | 5.87 |
| SPANISH A2 | HL | 437 | 0 | 0 | 11 | 15 | 29 | 38 | 8 | 5.17 |
| SPANISH A2 | SL | 202 | 0 | 0 | 2 | 17 | 26 | 44 | 11 | 5.44 |
| SPANISH AB INITIO | SL | 2,716 | 0 | 2 | 11 | 24 | 32 | 22 | 10 | 4.89 |
| SPANISH B | HL | 3,763 | 0 | 1 | 5 | 15 | 23 | 37 | 19 | 5.46 |
| SPANISH B | SL | 12,550 | 0 | 4 | 15 | 26 | 27 | 21 | 7 | 4.69 |
| SWAHILI AB INITIO | SL | 25 | 0 | 4 | 0 | 8 | 36 | 52 | 0 | 5.32 |
| SWEDISH A2 | HL | 32 | 0 | 0 | 0 | 16 | 25 | 44 | 16 | 5.59 |
| SWEDISH A2 | SL | 47 | 0 | 0 | 0 | 4 | 23 | 51 | 21 | 5.89 |
| SWEDISH B | HL | 74 | 0 | 0 | 3 | 14 | 24 | 35 | 24 | 5.65 |
| SWEDISH B | SL | 95 | 2 | 4 | 1 | 13 | 37 | 37 | 6 | 5.14 |
| THAI A2 | HL | 20 | 0 | 0 | 0 | 0 | 5 | 35 | 60 | 6.55 |
| THAI A2 | SL | 33 | 0 | 0 | 0 | 0 | 12 | 45 | 42 | 6.30 |
| URDU B | HL | 6 | 0 | 0 | 0 | 0 | 17 | 67 | 17 | 6.00 |
| URDU B | SL | 4 | 0 | 0 | 0 | 0 | 25 | 75 | 0 | 5.75 |
| GROUP 2 TOTAL | | 58,456 | 0 | 2 | 9 | 18 | 29 | 30 | 12 | 5.12 |

ITGS = INFORMATION TECHNOLOGY IN A GLOBAL SOCIETY

| Subject | | Number of | P | ercenta | ge of ca | ndidate | s award | led grad | des | Mean |
|----------------------------------|-------|------------|---|---------|----------|---------|---------|----------|-----|-------|
| GROUP 3 | Level | candidates | 1 | 2 | 3 | 4 | 5 | 6 | 7 | grade |
| BUSINESS & MANAGEMENT | HL | 3,752 | 1 | 5 | 15 | 26 | 31 | 18 | 5 | 4.53 |
| BUSINESS & MANAGEMENT | SL | 3,042 | 1 | 6 | 17 | 23 | 27 | 20 | 6 | 4.55 |
| ECOSYSTEMS AND SOCIETY* | SL | 230 | 1 | 3 | 24 | 23 | 27 | 15 | 7 | 4.47 |
| ECONOMICS | HL | 7,023 | 0 | 1 | 10 | 18 | 32 | 26 | 12 | 5.09 |
| ECONOMICS | SL | 5,173 | 0 | 2 | 9 | 16 | 30 | 28 | 15 | 5.18 |
| GEOGRAPHY | HL | 2,666 | 0 | 1 | 7 | 21 | 31 | 27 | 13 | 5.13 |
| GEOGRAPHY | SL | 2,143 | 0 | 10 | 16 | 25 | 26 | 17 | 6 | 4.40 |
| HISTORY | HL | 27,485 | 0 | 2 | 12 | 34 | 33 | 14 | 5 | 4.60 |
| HISTORY | SL | 4,765 | 0 | 2 | 9 | 29 | 40 | 16 | 4 | 4.68 |
| ISLAMIC HISTORY | HL | 51 | 0 | 0 | 4 | 20 | 41 | 33 | 2 | 5.10 |
| ISLAMIC HISTORY | SL | 97 | 0 | 2 | 13 | 28 | 33 | 20 | 4 | 4.67 |
| ITGS | HL | 1,185 | 1 | 6 | 25 | 35 | 24 | 8 | 1 | 4.02 |
| ITGS | SL | 1,896 | 1 | 4 | 24 | 36 | 23 | 12 | 2 | 4.18 |
| PHILOSOPHY | HL | 1,108 | 0 | 0 | 8 | 20 | 34 | 28 | 8 | 5.06 |
| PHILOSOPHY | SL | 1,421 | 0 | 2 | 14 | 25 | 29 | 23 | 7 | 4.77 |
| PSYCHOLOGY | HL | 3,703 | 0 | 3 | 12 | 27 | 35 | 19 | 4 | 4.66 |
| PSYCHOLOGY | SL | 6,529 | 1 | 7 | 17 | 30 | 24 | 15 | 5 | 4.35 |
| SOCIAL AND CULTURAL ANTHROPOLOGY | HL | 324 | 0 | 4 | 17 | 23 | 33 | 19 | 4 | 4.58 |
| SOCIAL AND CULTURAL ANTHROPOLOGY | SL | 971 | 0 | 2 | 10 | 33 | 40 | 14 | 1 | 4.59 |
| WORLD CULTURES*** | SL | 93 | 0 | 0 | 2 | 5 | 16 | 48 | 28 | 5.95 |
| GROUP 3 TOTAL | | 73,657 | 0 | 3 | 13 | 28 | 32 | 18 | 6 | 4.67 |



| Subject | Lovel | evel Number of | | ercentag | e of car | ndidates | award | ed grade | es | Maan grada |
|--------------------------|-------|----------------|---|----------|----------|----------|-------|----------|----|------------|
| GROUP 4 | Levei | candidates | 1 | 2 | 3 | 4 | 5 | 6 | 7 | Mean grade |
| BIOLOGY | HL | 17,900 | 0 | 10 | 23 | 26 | 23 | 15 | 4 | 4.18 |
| BIOLOGY | SL | 12,199 | 0 | 7 | 23 | 29 | 23 | 13 | 4 | 4.21 |
| CHEMISTRY | HL | 9,169 | 0 | 10 | 19 | 23 | 22 | 17 | 8 | 4.40 |
| CHEMISTRY | SL | 9,537 | 1 | 14 | 24 | 23 | 21 | 11 | 5 | 4.01 |
| DESIGN TECHNOLOGY | HL | 526 | 0 | 2 | 9 | 21 | 33 | 29 | 6 | 4.97 |
| DESIGN TECHNOLOGY | SL | 507 | 0 | 8 | 23 | 32 | 24 | 12 | 1 | 4.11 |
| ENVIRONMENTAL SYSTEMS | SL | 4,029 | 1 | 11 | 25 | 29 | 22 | 10 | 2 | 4.01 |
| PHYSICS | HL | 6,023 | 0 | 6 | 16 | 24 | 26 | 18 | 11 | 4.63 |
| PHYSICS | SL | 8,767 | 2 | 12 | 25 | 23 | 21 | 11 | 6 | 4.09 |
| GROUP 4 TOTAL | | 68,657 | 1 | 10 | 22 | 25 | 23 | 14 | 5 | 4.21 |

| Subject | Level | Number of | Pe | ercentag | e of car | ndidates | award | ed grade | es | Moon grada |
|-------------------------|-------|------------|----|----------|----------|----------|-------|----------|----|------------|
| GROUP 5 | Levei | candidates | 1 | 2 | 3 | 4 | 5 | 6 | 7 | Mean grade |
| COMPUTER SCIENCE | HL | 429 | 1 | 5 | 12 | 21 | 21 | 23 | 17 | 4.92 |
| COMPUTER SCIENCE | SL | 654 | 1 | 11 | 16 | 19 | 22 | 22 | 9 | 4.51 |
| FURTHER MATHEMATICS | SL | 115 | 3 | 19 | 15 | 24 | 15 | 11 | 12 | 4.10 |
| MATHEMATICAL STUDIES | SL | 18,878 | 0 | 5 | 14 | 26 | 29 | 19 | 6 | 4.61 |
| MATHEMATICS | HL | 9,262 | 1 | 9 | 18 | 25 | 23 | 16 | 8 | 4.40 |
| MATHEMATICS | SL | 24,791 | 1 | 8 | 20 | 24 | 23 | 17 | 9 | 4.45 |
| GROUP 5 TOTAL | | 54,129 | 1 | 7 | 17 | 25 | 25 | 17 | 8 | 4.50 |

| Subject | Lavel | Number of | Pe | ercentag | e of car | ndidates | award | ed grade | es | Maan grada |
|----------------------|-------|------------|----|----------|----------|----------|-------|----------|----|------------|
| GROUP 6 | Level | candidates | 1 | 2 | 3 | 4 | 5 | 6 | 7 | Mean grade |
| FILM | HL | 461 | 0 | 5 | 15 | 28 | 26 | 18 | 9 | 4.64 |
| FILM | SL | 131 | 0 | 4 | 10 | 27 | 36 | 18 | 6 | 4.72 |
| MUSIC | HL | 890 | 0 | 2 | 13 | 26 | 35 | 20 | 4 | 4.69 |
| MUSIC | SL | 1,690 | 1 | 2 | 10 | 26 | 43 | 16 | 2 | 4.65 |
| TEXT & PERFORMANCE** | SL | 56 | 0 | 0 | 2 | 16 | 30 | 43 | 9 | 5.41 |
| THEATRE | HL | 1,833 | 0 | 3 | 19 | 33 | 26 | 15 | 4 | 4.39 |
| THEATRE | SL | 842 | 0 | 2 | 15 | 32 | 32 | 14 | 5 | 4.53 |
| VISUAL ARTS | HL | 5,577 | 0 | 3 | 12 | 24 | 25 | 26 | 9 | 4.86 |
| VISUAL ARTS | SL | 3,763 | 1 | 7 | 17 | 28 | 23 | 19 | 6 | 4.43 |
| GROUP 6 TOTAL | | 15,243 | 0 | 4 | 14 | 27 | 28 | 21 | 6 | 4.64 |



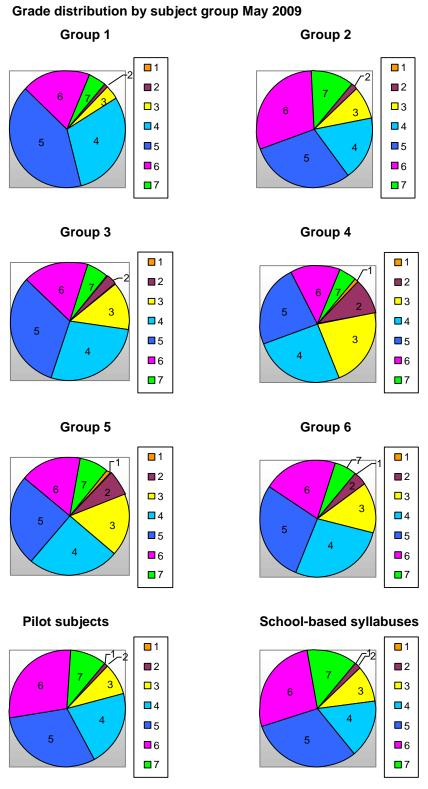
| Subject | Lovel | Number of | Pe | ercentag | je of cai | ndidates | award | ed grade | es | Mean grade |
|--------------------------|-------|------------|----|----------|-----------|----------|-------|----------|----|------------|
| PILOT SUBJECTS | Level | candidates | 1 | 2 | 3 | 4 | 5 | 6 | 7 | Mean grade |
| DANCE | HL | 118 | 0 | 0 | 3 | 10 | 25 | 45 | 17 | 5.62 |
| DANCE | SL | 44 | 0 | 0 | 11 | 16 | 23 | 34 | 16 | 5.27 |
| SPORT & EXERCISE SCIENCE | SL | 68 | 0 | 6 | 12 | 35 | 28 | 13 | 6 | 4.49 |
| WORLD RELIGIONS | SL | 93 | 0 | 0 | 13 | 28 | 40 | 17 | 2 | 4.68 |
| PS TOTAL | | 323 | 0 | 1 | 9 | 21 | 30 | 29 | 10 | 5.06 |

| Subject | | Number of | Pe | ercentag | e of car | ndidates | award | ed grade | es | |
|---|-------|------------|----|----------|----------|----------|-------|----------|----|------------|
| SCHOOL-BASED SYLLABUSES | Level | candidates | 1 | 2 | 3 | 4 | 5 | 6 | 7 | Mean grade |
| ART HISTORY | SL | 148 | 0 | 1 | 20 | 29 | 29 | 18 | 3 | 4.49 |
| BEGINNERS' HINDI | SL | 14 | 0 | 0 | 0 | 7 | 21 | 21 | 50 | 6.14 |
| BEGINNERS' NYNORSK | SL | 12 | 0 | 0 | 0 | 0 | 25 | 42 | 33 | 6.08 |
| CHILE & PACIFIC BASIN | SL | 16 | 0 | 0 | 0 | 0 | 75 | 19 | 6 | 5.31 |
| CHINESE STUDIES | SL | 21 | 0 | 0 | 0 | 0 | 29 | 52 | 19 | 5.90 |
| CLASSICAL GREEK & ROMAN STUDIES | SL | 25 | 0 | 0 | 0 | 0 | 12 | 48 | 40 | 6.28 |
| HISTORICAL & CONTEMPORARY BRAZILIAN STUDIES | SL | 74 | 0 | 3 | 8 | 31 | 31 | 22 | 5 | 4.77 |
| HUMAN RIGHTS | SL | 52 | 0 | 2 | 8 | 21 | 38 | 31 | 0 | 4.88 |
| PEACE & CONFLICT STUDIES | SL | 103 | 0 | 0 | 2 | 7 | 38 | 30 | 23 | 5.66 |
| POLITICAL THOUGHT | SL | 33 | 0 | 0 | 3 | 6 | 27 | 24 | 39 | 5.91 |
| SCIENCE TECHNOLOGY & SOCIETY | SL | 32 | 0 | 0 | 0 | 0 | 28 | 53 | 19 | 5.91 |
| SOCIAL STUDIES | SL | 9 | 0 | 11 | 11 | 22 | 22 | 22 | 11 | 4.67 |
| TURKISH SOCIAL STUDIES | SL | 119 | 1 | 8 | 17 | 15 | 30 | 20 | 9 | 4.64 |
| WORLD POLITICS | SL | 44 | 0 | 2 | 2 | 14 | 25 | 34 | 23 | 5.55 |
| SBS TOTAL | | 702 | 0 | 2 | 10 | 16 | 31 | 27 | 14 | 5.13 |
| | | | | | | | | | | |
| ALL SUBJECTS TOTAL | | 324,979 | 0 | 5 | 13 | 25 | 30 | 20 | 7 | 4.66 |

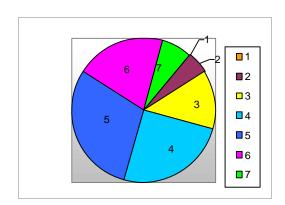


 ^{*} Trans-disciplinary subject groups 3 and 4
 ** Trans-disciplinary subject groups 1 and 6
 *** Trans-disciplinary subject groups 3 and 6

Graph 22.1



All subjects





23 Diploma and retake candidates (D+R): distribution of points totals May 2009

| | Diploma | awarded | Diploma no | t awarded | Total number | |
|-----------------|----------------------|--------------------------|----------------------|--------------------------|---|------------|
| Total Points | Number of candidates | Percentage of candidates | Number of candidates | Percentage of candidates | of candidates awarded each points score | Cumulative |
| 0 | | | | | | 0.00% |
| 1 | | | 1 | 0.00% | 1 | 0.00% |
| 2 | | | 5 | 0.01% | 5 | 0.01% |
| 3 | | | 13 | 0.03% | 13 | 0.04% |
| 4 | | | 21 | 0.05% | 21 | 0.09% |
| 5 | | | 26 | 0.06% | 26 | 0.15% |
| 6 | | | 23 | 0.05% | 23 | 0.20% |
| 7 | | | 16 | 0.04% | 16 | 0.23% |
| 8 | | | 28 | 0.06% | 28 | 0.30% |
| 9 | | | 31 | 0.07% | 31 | 0.37% |
| 10 | | | 36 | 0.08% | 36 | 0.45% |
| 11 | | | 53 | 0.12% | 53 | 0.57% |
| 12 | | | 63 | 0.14% | 63 | 0.71% |
| 13 | | | 80 | 0.18% | 80 | 0.89% |
| 14 | | | 106 | 0.24% | 106 | 1.12% |
| 15 | | | 171 | 0.38% | 171 | 1.51% |
| 16 | | | 240 | 0.54% | 240 | 2.04% |
| 17 | | | 304 | 0.68% | 304 | 2.72% |
| 18 | | | 462 | 1.03% | 462 | 3.76% |
| 19 | | | 618 | 1.38% | 618 | 5.14% |
| 20 | | | 819 | 1.83% | 819 | 6.97% |
| 21 | | | 1080 | 2.42% | 1080 | 9.39% |
| 22 | | | 1342 | 3.00% | 1343 | 12.39% |
| 23 | | | 1637 | 3.66% | 1637 | 16.05% |
| 24 | 1239 | 2.77% | 861 | 1.93% | 2102 | 20.76% |
| 25 | 1616 | 3.62% | 648 | 1.45% | 2264 | 25.82% |
| 26 | 1984 | 4.44% | 453 | 1.01% | 2435 | 31.27% |
| 27 | 2383 | 5.33% | 286 | 0.64% | 2668 | 37.24% |
| 28 | 2798 | 6.26% | 35 | 0.08% | 2834 | 43.58% |
| 29 | 2801 | 6.27% | 13 | 0.03% | 2813 | 49.87% |
| 30 | 2798 | 6.26% | 20 | 0.04% | 2818 | 56.18% |
| 31 | 2650 | 5.93% | 8 | 0.02% | 2658 | 62.12% |
| 32 | 2617 | 5.85% | 7 | 0.02% | 2624 | 67.99% |
| 33 | 2419 | 5.41% | 4 | 0.01% | 2423 | 73.41% |
| 34 | 2182 | 4.88% | 2 | 0.00% | 2184 | 78.30% |
| 35 | 1886 | 4.22% | 4 | 0.01% | 1890 | 82.53% |
| 36 | 1707 | 3.82% | | | 1707 | 86.35% |
| 37 | 1447 | 3.24% | | | 1448 | 89.59% |
| 38 | 1201 | 2.69% | 1 | 0.00% | 1201 | 92.27% |
| 39 | 1001 | 2.24% | | | 1002 | 94.51% |
| 40 | 804 | 1.80% | 1 | 0.00% | 805 | 96.32% |
| 41 | 600 | 1.34% | | | 600 | 97.66% |
| 42 | 463 | 1.04% | | | 464 | 98.70% |
| 43 | 330 | 0.74% | | | 328 | 99.43% |
| 44 | 169 | 0.38% | | | 169 | 99.81% |
| 45 | 86 | 0.19% | | | 86 | 100% |
| | 35181 | 78.71% | 9518 | 21.29% | 44699 | 100% |



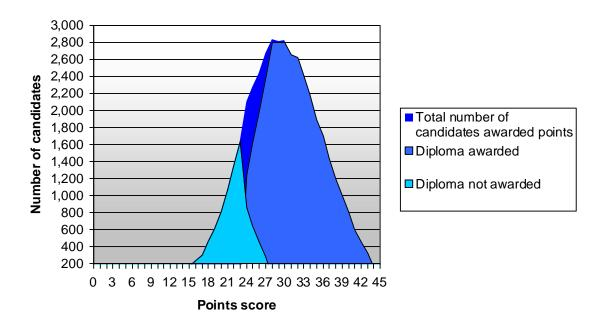
24 Retake candidates only (R): distribution of points totals May 2009

| | Diploma | awarded | Diploma not | awarded | Total number | |
|-----------------|----------------------|--------------------------|----------------------|--------------------------|---|------------|
| Total Points | Number of candidates | Percentage of candidates | Number of candidates | Percentage of candidates | of candidates awarded each points score | Cumulative |
| 0 | | | | Candidates | • | 0.00% |
| 1 | | | | | | 0.00% |
| 2 | | | | | | 0.00% |
| 3 | | | 1 | 0.09% | 1 | 0.09% |
| 4 | | | 1 | 0.09% | 1 | 0.03% |
| 5 | | | | 0.0070 | | 0.17% |
| 6 | | | 1 | 0.09% | 1 | 0.26% |
| 7 | | | <u> </u> | 0.09% | 1 | 0.35% |
| 8 | | | <u>.</u> 1 | 0.09% | 1 | 0.44% |
| 9 | | | <u>.</u> 1 | 0.09% | 1 | 0.52% |
| 10 | | | · | 0.0070 | | 0.52% |
| 11 | | | 1 | 0.09% | 1 | 0.61% |
| 12 | | | 3 | 0.26% | 3 | 0.87% |
| 13 | | | 2 | 0.17% | 2 | 1.05% |
| 14 | | | 3 | 0.26% | 3 | 1.31% |
| 15 | | | 3 | 0.26% | 3 | 1.57% |
| 16 | | | 4 | 0.35% | 4 | 1.92% |
| 17 | | | 2 | 0.17% | 2 | 2.09% |
| 18 | | | 9 | 0.78% | 9 | 2.87% |
| 19 | | | 15 | 1.31% | 15 | |
| 20 | | | 22 | 1.92% | 22 | 6.10% |
| 21 | | | 28 | 2.44% | 28 | 8.54% |
| 22 | | | 67 | 5.84% | 67 | 14.37% |
| 23 | | | 103 | 8.97% | 103 | 23.34% |
| 24 | 87 | 7.58% | 54 | 4.70% | 141 | 35.63% |
| 25 | 96 | 8.36% | 44 | 3.83% | 140 | 47.82% |
| 26 | 67 | 5.84% | 24 | 2.09% | 91 | 55.75% |
| 27 | 70 | 6.10% | 18 | 1.57% | 88 | 63.41% |
| 28 | 60 | 5.23% | | | 60 | 68.64% |
| 29 | 49 | 4.27% | 2 | 0.17% | 51 | 73.08% |
| 30 | 50 | 4.36% | | | 50 | 77.44% |
| 31 | 36 | 3.14% | 1 | 0.09% | 37 | 80.66% |
| 32 | 33 | 2.87% | 1 | 0.09% | 34 | 83.62% |
| 33 | 43 | 3.75% | | | 43 | 87.37% |
| 34 | 34 | 2.96% | | | 34 | 90.33% |
| 35 | 22 | 1.92% | 2 | 0.17% | 24 | 92.42% |
| 36 | 14 | 1.22% | | | 14 | 93.64% |
| 37 | 24 | 2.09% | | | 24 | 95.73% |
| 38 | 10 | 0.87% | | | 10 | 96.60% |
| 39 | 14 | 1.22% | | | 14 | 97.82% |
| 40 | 12 | 1.05% | | | 12 | 98.87% |
| 41 | 6 | 0.52% | | | 6 | |
| 42 | 4 | 0.35% | | | 4 | 99.74% |
| 43 | 2 | 0.17% | | | 2 | 99.91% |
| 44 | 1 | 0.09% | | | 1 | 100.00% |
| 45 | | | | | | 100% |
| | 734 | 63.94% | 414 | 36.06% | 1148 | 100% |

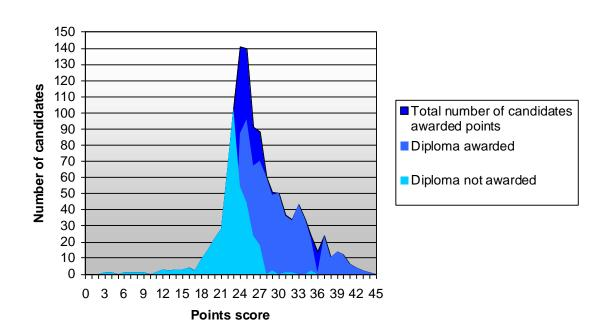


25 Diploma score distribution: diploma and retake candidates (D+R) and retake candidates only (R) May 2009

Graph 25.1 Number of diploma and retake candidates with diplomas awarded and diplomas not awarded per points score May 2009



Graph 25.2 Number of retake candidates only with diplomas awarded and diplomas not awarded per points score May 2009

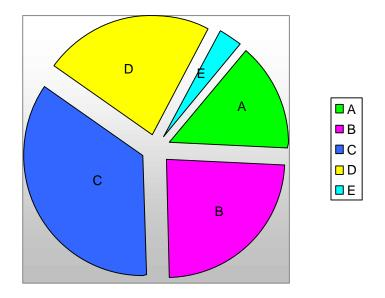




26 Extended essay results May 2009

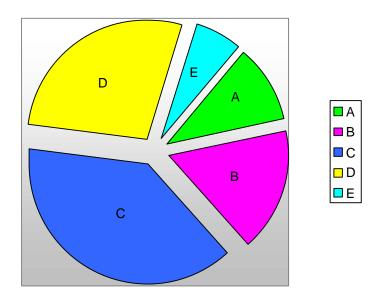
| EE grade awarded per subject group | A | В | С | D | E | Total of candidates awarded grade | Total of all registered candidates | Percentage of candidates awarded grade |
|---|--------|--------|--------|--------|-------|-----------------------------------|------------------------------------|--|
| Group 1 | 1,539 | 2,054 | 2,302 | 1,079 | 77 | 7,051 | 7,106 | 99.23% |
| Group 2 | 548 | 683 | 901 | 362 | 17 | 2,511 | 2,526 | 99.41% |
| Group 3 | 2,719 | 5,094 | 8,134 | 5,824 | 923 | 22,694 | 22,895 | 99.12% |
| Group 4 | 649 | 1,338 | 2,475 | 1,904 | 334 | 6,700 | 6,746 | 99.32% |
| Group 5 | 142 | 253 | 390 | 287 | 50 | 1,122 | 1,132 | 99.12% |
| Group 6 | 711 | 809 | 1,055 | 621 | 56 | 3,252 | 3,287 | 98.94% |
| PS | 91 | 163 | 203 | 81 | 10 | 548 | 551 | 99.46% |
| Total | 6,399 | 10,394 | 15,460 | 10,158 | 1,467 | | | |
| Percentage of candidates awarded a particular grade | 14.58% | 23.69% | 35.23% | 23.15% | 3.34% | 43,878 | 44,243 | 99.18% |

Graph 26.1 Percentage of grades awarded: extended essay May 2009





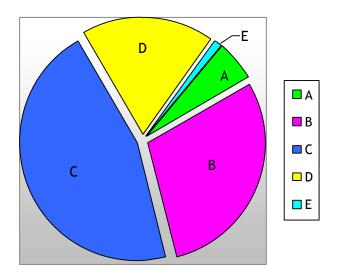
Graph 26.2 Percentage of grades awarded: extended essay May 2008



27 Theory of knowledge results May 2009

| TOK grade awarded | A | В | С | D | E | Total of candidates awarded grade | Total of all registered candidates | Percentage of candidates awarded grade |
|--|-------|--------|--------|--------|-------|-----------------------------------|------------------------------------|--|
| Number of candidates awarded grade | 2,405 | 12,753 | 19,860 | 7,931 | 513 | | | |
| Percentage of candidates awarded grade | 5.53% | 29.34% | 45.70% | 18.25% | 1.18% | 43,462 | 44,202 | 98.33% |

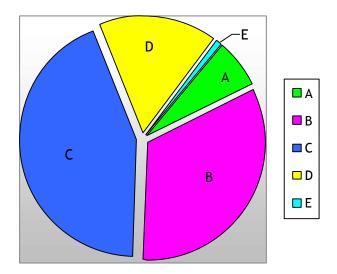
Graph 27.1 Percentage of grades awarded: theory of knowledge May 2009





40

Graph 27.2 Percentage of grades awarded: theory of knowledge May 2008

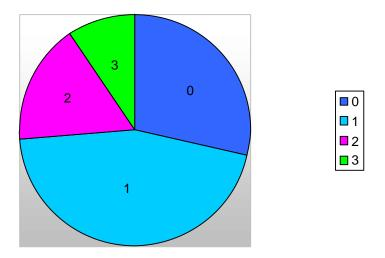


28 Distribution of additional points May 2005-May 2009

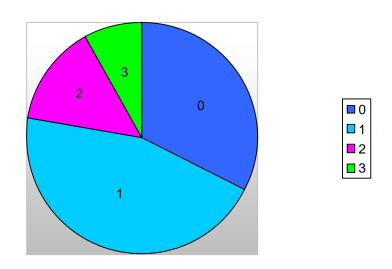
| Add | itional points | 0 | 1 | 2 | 3 | Total | Mean points |
|----------|----------------------------------|--------|--------|--------|-------|---------|----------------|
| May 2005 | Number of candidates awarded | 7,884 | 12,478 | 4,329 | 2,683 | 27,374 | 1.07 |
| may 2000 | Percentage of candidates awarded | 28.80% | 45.58% | 15.81% | 9.80% | 100.00% | 1.07 |
| May 2006 | Number of candidates awarded | 9,714 | 14,132 | 4,873 | 2,734 | 31,453 | 1.02 |
| May 2000 | Percentage of candidates awarded | 30.88% | 44.93% | 15.49% | 8.69% | 100.00% | 1.02 |
| May 2007 | Number of candidates awarded | 11,115 | 15,976 | 5,296 | 2,862 | 35,249 | 1.00 |
| May 2007 | Percentage of candidates awarded | 31.53% | 45.32% | 15.02% | 8.12% | 100.00% | 1.00 |
| M 0000 | Number of candidates awarded | 12,715 | 17,739 | 5,556 | 3,169 | 39,179 | 0 00 |
| May 2008 | Percentage of candidates awarded | 32.45% | 45.28% | 14.18% | 8.09% | 100.00% | 0.98 |
| May 2000 | Number of candidates awarded | 12,671 | 19,852 | 7,512 | 4,210 | 44,245 | 4.07 |
| May 2009 | Percentage of candidates awarded | 28.64% | 44.87% | 16.98% | 9.52% | 100.00% | 1.07 |



Graph 28.1 Distribution of additional points May 2009



Graph 28.2 Distribution of additional points May 2008



29 Mean points score worldwide May 2005-May 2009

| Mean score per | May 2005 | May 2006 | May 2007 | May 2008 | May 2009 | |
|---------------------|----------|----------|----------|----------|----------|--|
| examination session | 30.09 | 29.89 | 29.56 | 29.57 | 29.51 | |

30 Mean grade worldwide May 2005-May 2009

| Mean grade per | May 2005 | May 2006 | May 2007 | May 2008 | May 2009 | |
|------------------------|----------|----------|----------|----------|----------|--|
| examination session | 4.78 | 4.74 | 4.68 | 4.69 | 4.66 | |



31 Pass rate worldwide May 2005-May 2009

| Pass rate per | May 2005 | May 2006 | May 2007 | May 2008 | May 2009 | |
|---------------------|----------|----------|----------|----------|----------|--|
| examination session | 81.40% | 80.35% | 78.78% | 79.02% | 78.71% | |

Number of diplomas and bilingual diplomas awarded May 2005–May 2009

| Examination session | Number of bilingual diplomas awarded | Number of all diplomas awarded (includes bilingual diplomas) | Percentage of bilingual diplomas out of all diplomas awarded |
|---------------------|--|---|--|
| May 2005 | 7,076 | 22,564 | 31.36% |
| May 2006 | 7,909 | 25,601 | 30.89% |
| May 2007 | 8,609 | 28,078 | 30.66% |
| May 2008 | 9,721 | 31,285 | 31.07% |
| May 2009 | 10,930 | 35,181 | 31.07% |

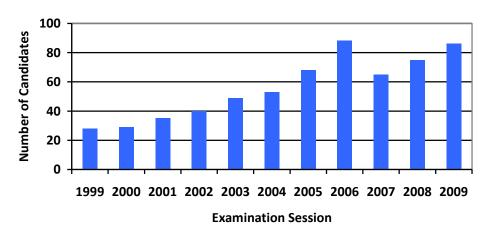
33 Number of diplomas awarded by IB region May 2009

| Number of bilingual | IBAEM | IBAP | IBA | Total | |
|--|--------|-------|--------|--------|--|
| diplomas awarded | 6,794 | 2,012 | 2,124 | 10,930 | |
| Number of all diplomas awarded (includes bilingual diplomas) | 13,255 | 5,439 | 16,486 | 35,180 | |

34 Number of Candidates scoring 45 points May 1999-May 2009

| Candidates | May |
|------------|------|------|------|------|------|------|------|------|------|------|------|
| | 1999 | 2000 | 2001 | 2002 | 2003 | 2004 | 2005 | 2006 | 2007 | 2008 | 2009 |
| scoring 45 | 28 | 29 | 35 | 40 | 49 | 53 | 68 | 88 | 65 | 75 | 86 |

Graph 34.1 Number of candidates scoring 45 points May 1999 - May 2009





43

